

Choose State



Choose Product



Business

Sales

Shipping

Product_Detl.

Events

All



All



Net Sales Volume (\$)

\$96.131

Total Orders

361

AVG Order Value

\$268

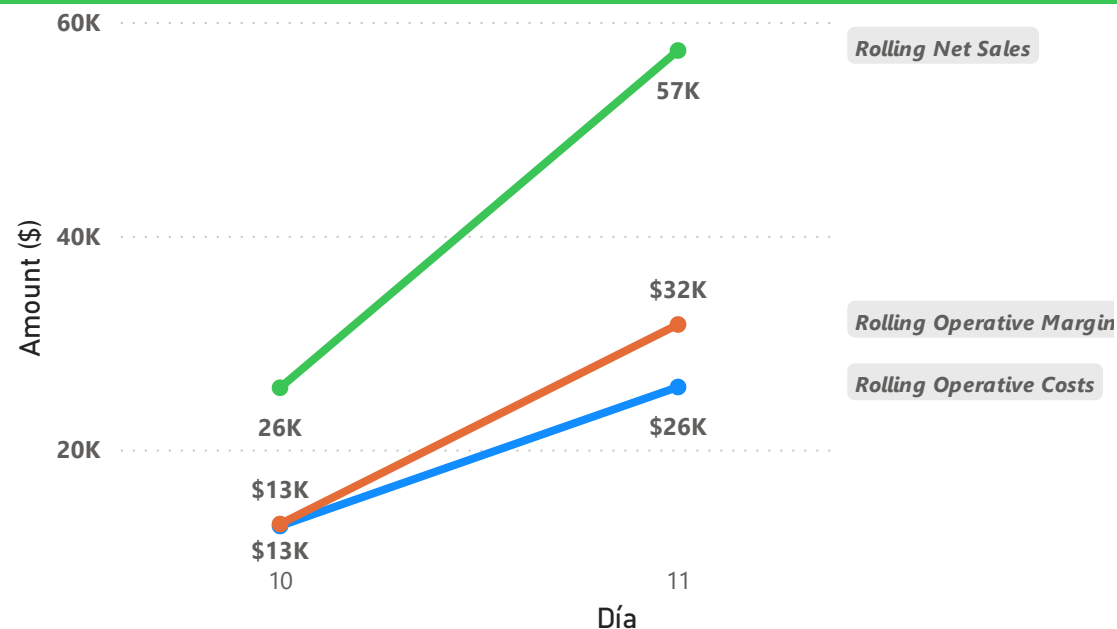
Conversion Users Rate

100%

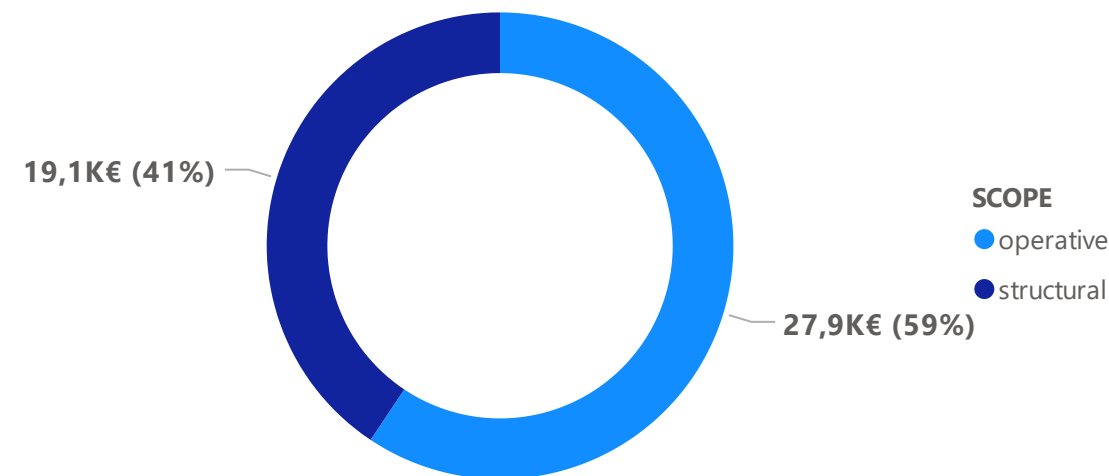
Operating Leverage

41%

Rolling Business Indicators



Accounting Details



Choose State

Choose Product

All

All

Business

Sales

Shipping

Product_Detl.

Events

Net Sales Volume (\$)

\$96.131

Total Orders

361

N° Customers

124

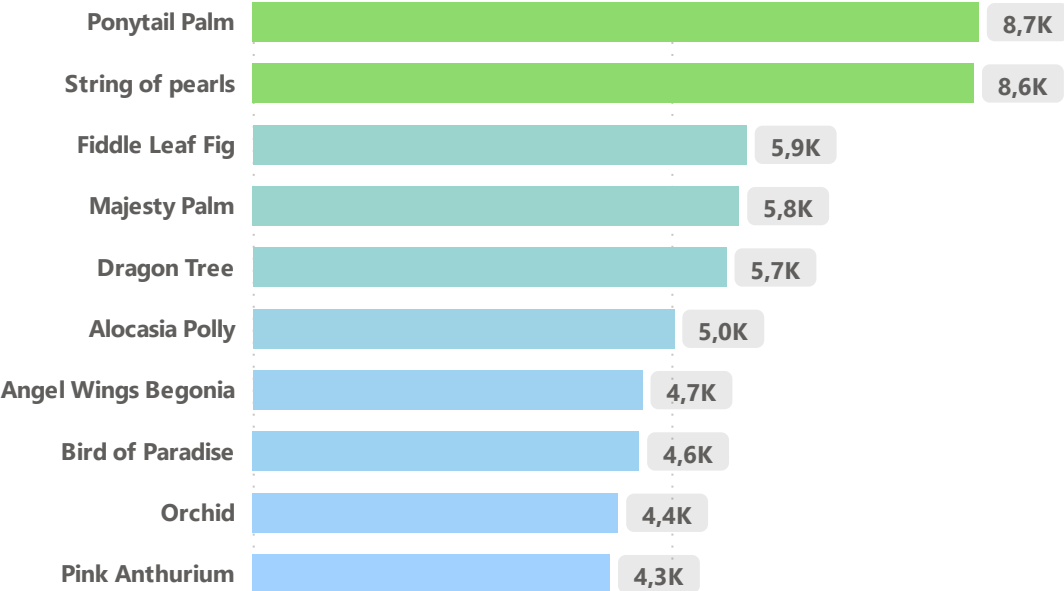
AVG Sale per Order

\$268

Overall Orders Delivered

84%

Sales Volume (\$) TOP 10 Products

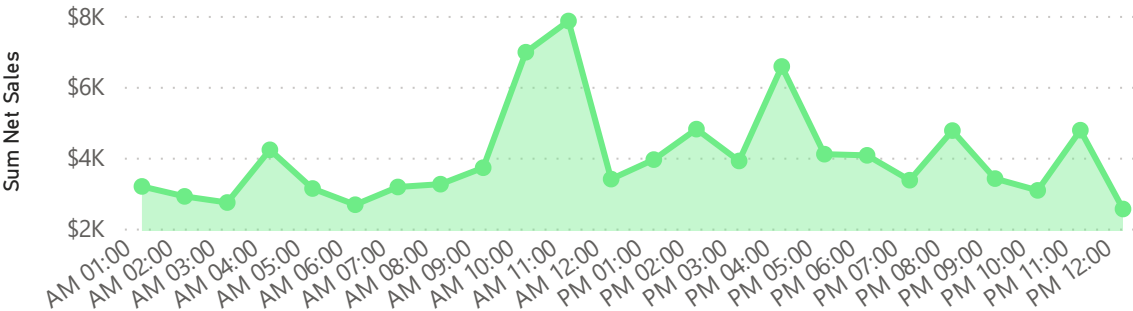


OK

5K

Día	N° Orders	Sales Volume (\$)	Net Shipping (\$)	Discount (\$)	% All Sales
10	177	\$43.395	\$777	\$695	45%
11	184	\$53.180	\$813	\$811	55%
Total	361	\$96.576	\$1.589	\$1.506	100%

Sales Volume over Time (day)



Choose State

Choose Product

All

All

Business

Sales

Shipping

Product_Detl.

Events

Net Shipping Volume (\$)

\$1.589

AVG Ship Cost per Order

\$1,23

AVG Ship Cost/lbs

\$0,74

AVG Delivery Days

3,83

N° Orders Delivered

84%

Shipping Charged per State

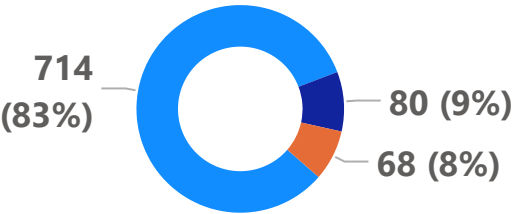
STATE	Shipping Volume (\$)
Texas	493,86
California	334,69
Florida	115,62
Virginia	115,15
Arizona	94,69
Illinois	91,79
New York	79,14
Pennsylvania	61,15
District of Columbia	52,69
South	51,74
Total	2.033,51

Sales Amount per Shipper

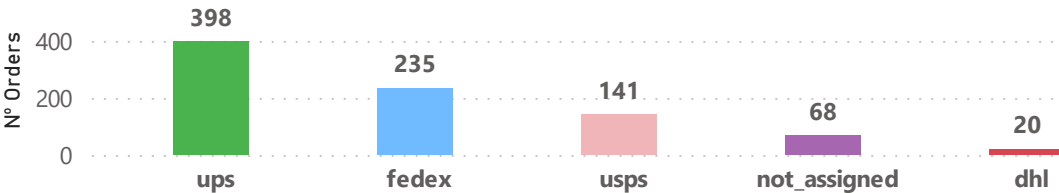
Shipping Provider	Sales Volume (\$)
ups	\$45.227
fedex	\$27.705
usps	\$14.763
not_assigned	\$6.965
Total	\$96.576

Order Status

STATUS delivered shipped preparing



N° Order per Shipper



AVG Shipping Cost Volume per State





STATE



Choose Product



Business

Sales

Shipping

Product_Detl.

Events

All



All



Net Sales Volume (\$)

\$96.576

Total Products Sold

2165

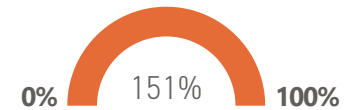
Website Views

1871

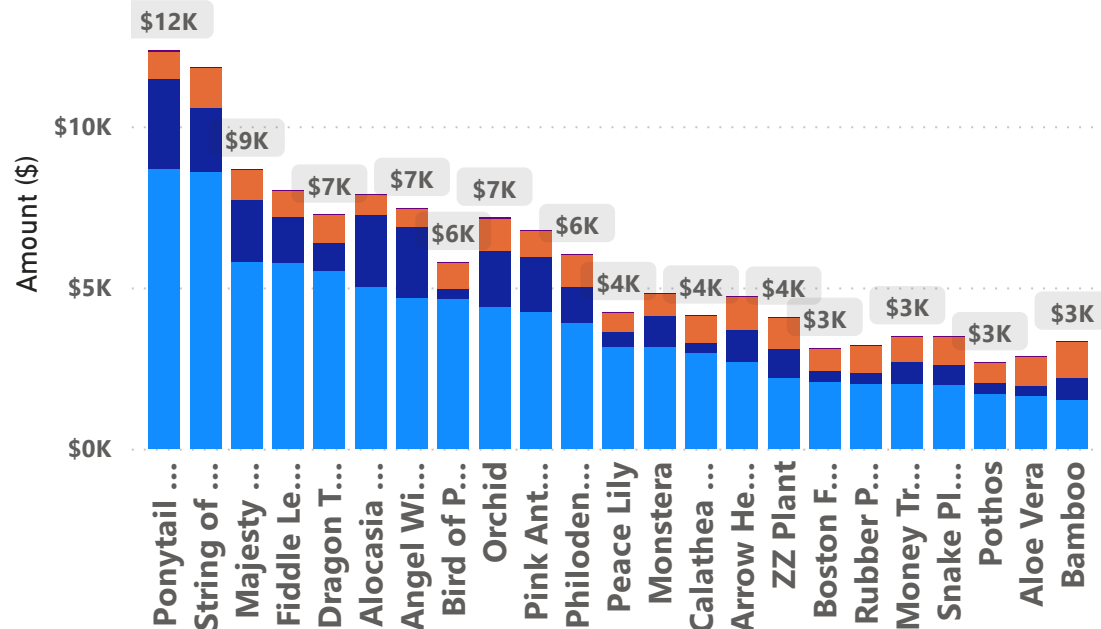
N° Buyers

862

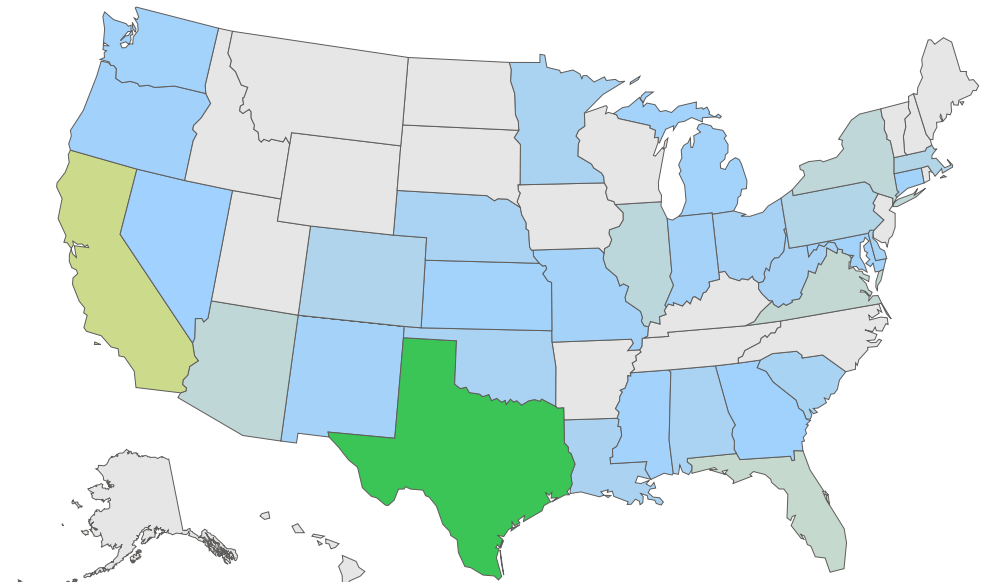
% Goal Target



Product Revenue vs Related Costs



Sales per State



Choose State

Choose Product

All

All

Business

Sales

Shipping

Product_Detl.

Events

Total Website Events

3553

AVG Events per Session

6,15

N° of Sessions

578

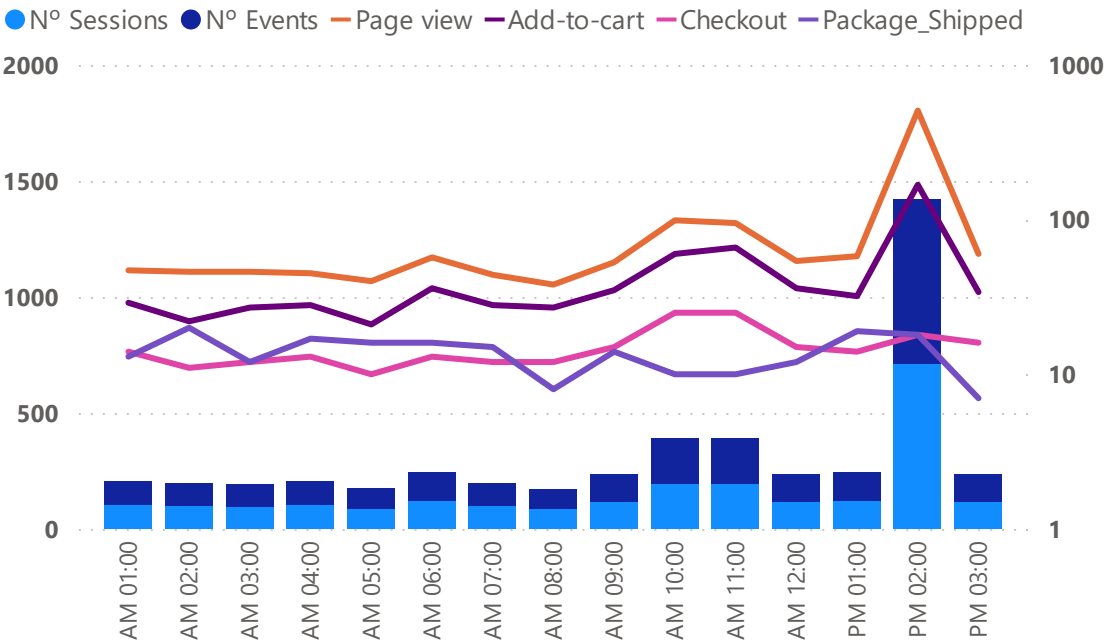
N° Users who interact

124

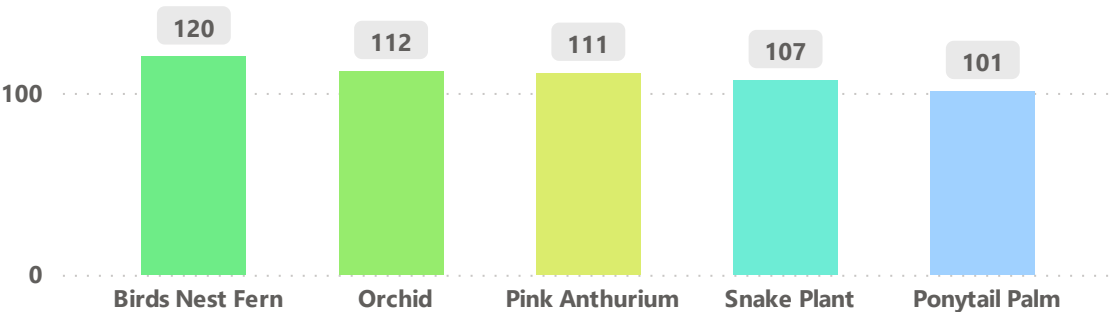
Overall Session Lenght
(h)

325281

Evolution Sessions over Time



Top 5 Most Viewed Products



EVENT_TYPE	N° Events	% Total
add_to_cart	986	28%
checkout	361	10%
package_shipped	335	9%
page_view	1871	53%
Total	3553	100%