



182024

Total Host Count

4.45M

Total Guests

279712

Total Listings

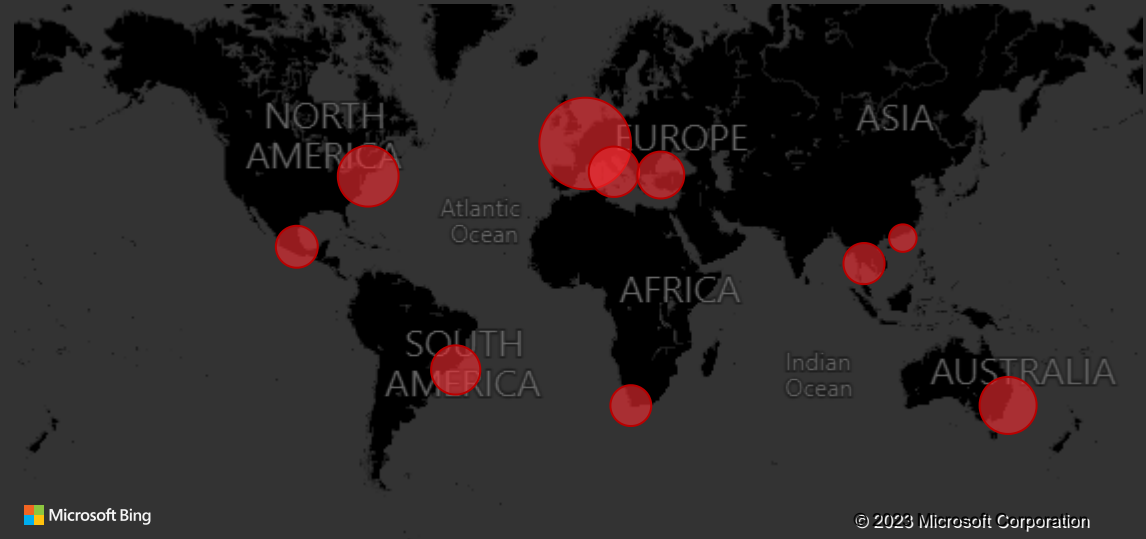
\$65.82

Median of USD price

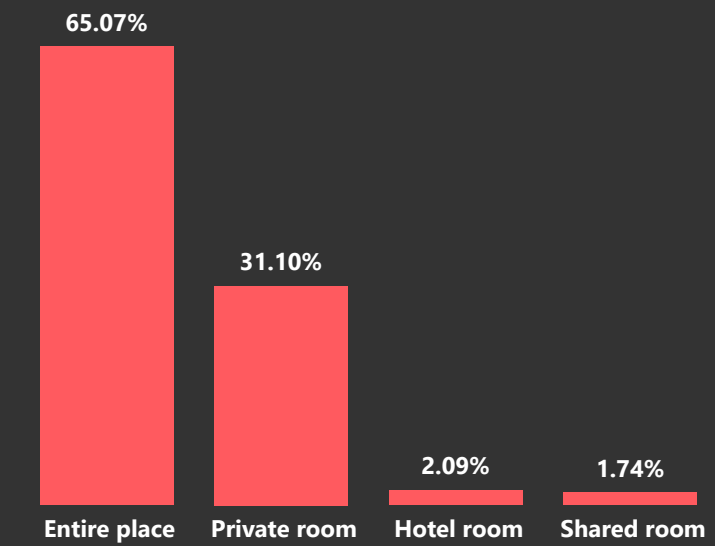
279712

Total Instant Bookable Listings

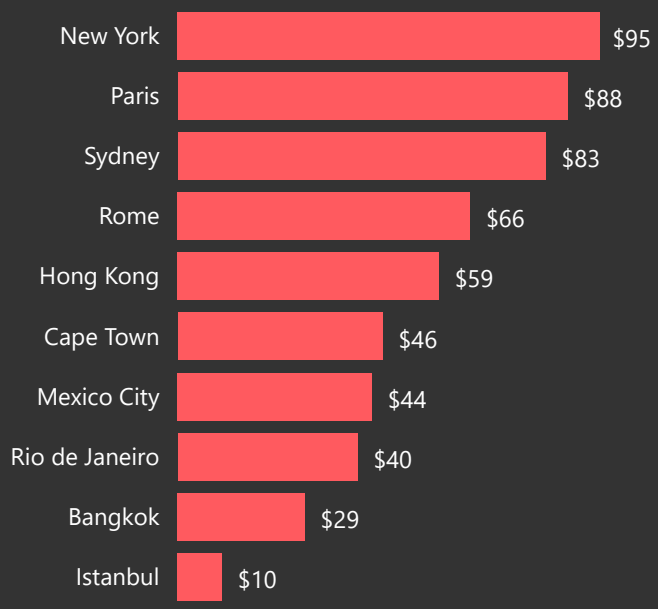
Locations with the Highest Listings



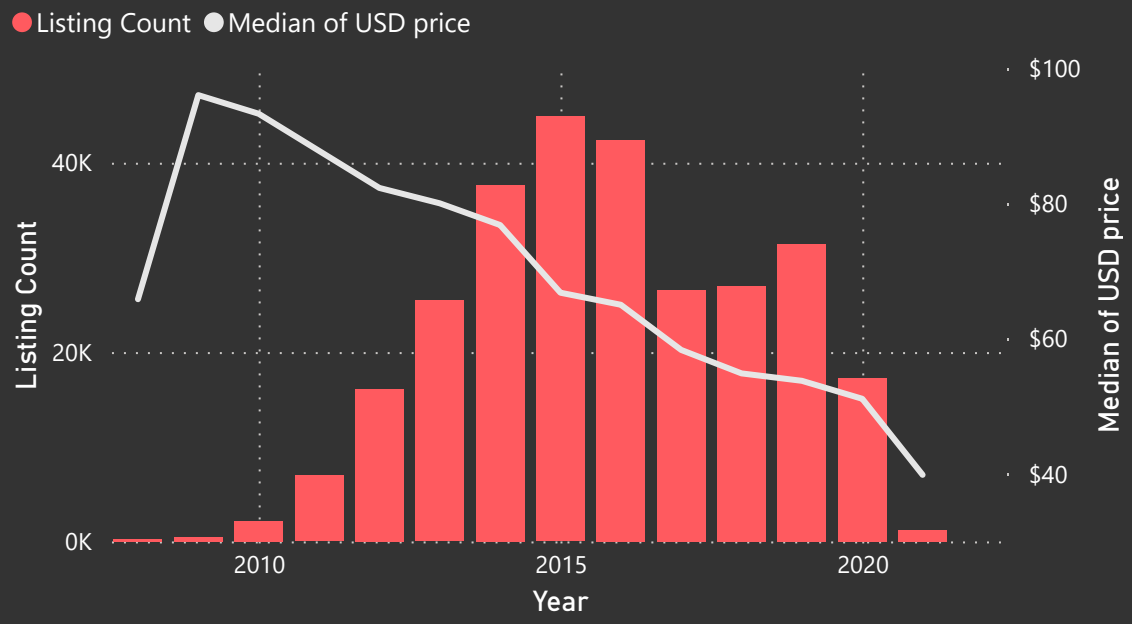
Preferred Room Type



Median USD price per City



Median USD price VS Listing Count



Total Revenue, Listings, Guests, and Average Rating

| City           | Total Revenue | Listing Count | Guest Count | Average Rating |
|----------------|---------------|---------------|-------------|----------------|
| Mexico City    | \$26,980,338  | 20065         | 356852      | 94.84          |
| Rio de Janeiro | \$23,684,937  | 26615         | 275371      | 94.57          |
| Cape Town      | \$22,640,881  | 19086         | 233148      | 94.40          |
| New York       | \$103,561,688 | 37012         | 747389      | 93.77          |
| Rome           | \$99,277,947  | 27647         | 1045696     | 93.52          |
| Sydney         | \$63,798,654  | 33630         | 399481      | 93.23          |
| Paris          | \$144,507,847 | 64690         | 1078258     | 93.06          |
| Bangkok        | \$15,289,078  | 19361         | 242618      | 93.00          |
| Istanbul       | \$2,777,651   | 24519         | 167663      | 91.06          |
| Hong Kong      | \$11,324,721  | 7087          | 123846      | 89.71          |