

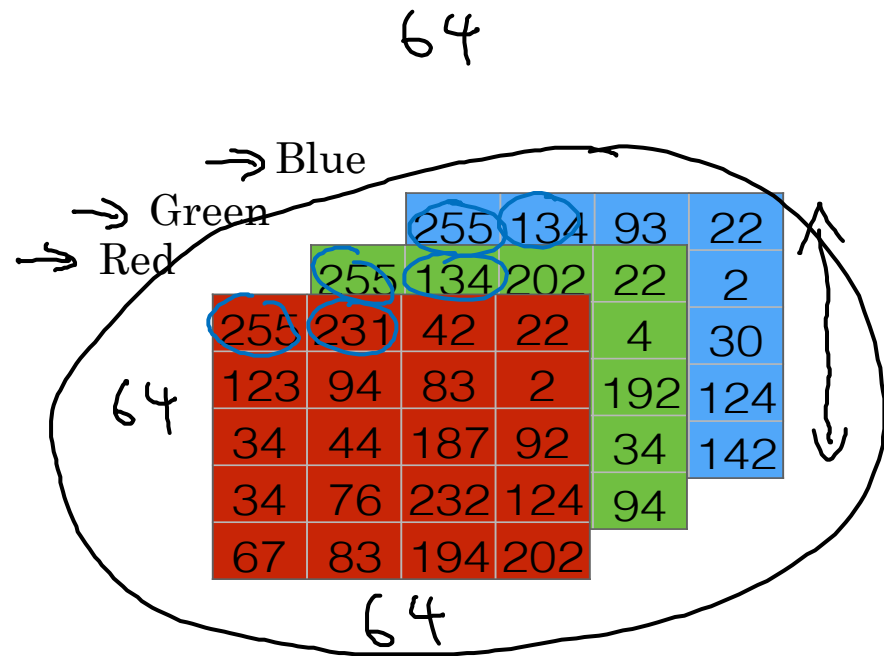



deeplearning.ai

Basics of Neural Network Programming

Binary Classification

Binary Classification



$X = \begin{bmatrix} 255 \\ 231 \\ \vdots \\ 255 \\ 134 \\ \vdots \end{bmatrix}$

$64 \times 64 \times 3 = 12288$

$n = n_x = 12288$

$X \longrightarrow y$

Notation

$$(x, y) \quad x \in \mathbb{R}^{n_x}, y \in \{0, 1\}$$

$$m \text{ training examples: } \{(\underline{x}^{(1)}, \underline{y}^{(1)}), (\underline{x}^{(2)}, \underline{y}^{(2)}), \dots, (\underline{x}^{(m)}, \underline{y}^{(m)})\}$$

$$M = M_{\text{train}}$$

$$M_{\text{test}} = \# \text{test examples.}$$

$$X = \begin{bmatrix} | & | & & | \\ x^{(1)} & x^{(2)} & \dots & x^{(m)} \\ | & | & & | \end{bmatrix}$$

Diagram illustrating the matrix X with dimensions n_x (vertical) and m (horizontal). A crossed-out square diagram shows the structure of the input features, with labels $x^{(1)}$ and $x^{(m)}$ indicating the first and last columns.

$$X \in \mathbb{R}^{n_x \times m}$$

$$X.\text{shape} = (n_x, m)$$

$$Y = [y^{(1)} \ y^{(2)} \ \dots \ y^{(m)}]$$

$$Y \in \mathbb{R}^{1 \times m}$$

$$Y.\text{shape} = (1, m)$$



deeplearning.ai

Basics of Neural Network Programming

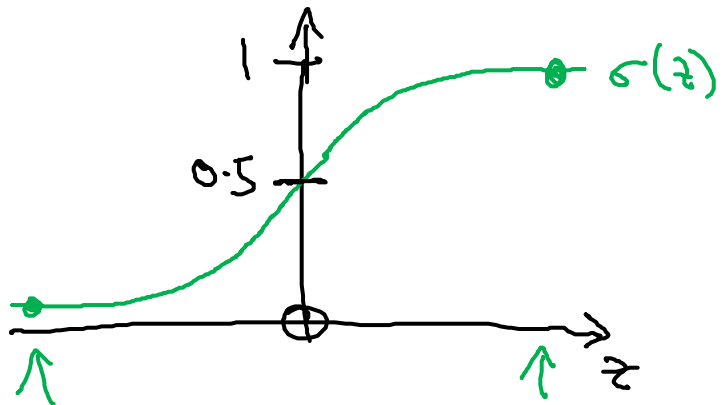
Logistic Regression

Logistic Regression

Given x , want $\hat{y} = \frac{P(y=1|x)}{0 \leq \hat{y} \leq 1}$
 $x \in \mathbb{R}^{n_x}$

Parameters: $\underline{w} \in \mathbb{R}^{n_x}$, $\underline{b} \in \mathbb{R}$.

Output $\hat{y} = \sigma(\underbrace{w^T x + b}_z)$



$$x_0 = 1, \quad x \in \mathbb{R}^{n_x+1}$$
$$\hat{y} = \sigma(\theta^T x)$$

$$\theta = \begin{bmatrix} \theta_0 \\ \theta_1 \\ \theta_2 \\ \vdots \\ \theta_{n_x} \end{bmatrix} \quad \left. \begin{array}{l} \} b \leftarrow \\ \} w \leftarrow \end{array} \right\}$$

$$\sigma(z) = \frac{1}{1 + e^{-z}}$$

$$\text{If } z \text{ large } \sigma(z) \approx \frac{1}{1+0} = 1$$

If z large negative number

$$\sigma(z) = \frac{1}{1 + e^{-z}} \approx \frac{1}{1 + \text{Big num}} \approx 0$$



deeplearning.ai

Basics of Neural Network Programming

Logistic Regression cost function

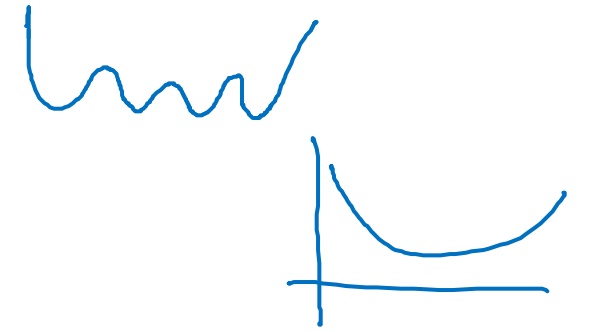
Logistic Regression cost function

$$\rightarrow \hat{y}^{(i)} = \sigma(w^T \underline{x}^{(i)} + b), \text{ where } \sigma(z^{(i)}) = \frac{1}{1+e^{-z^{(i)}}} \quad z^{(i)} = w^T x^{(i)} + b$$

Given $\{(\underline{x}^{(1)}, y^{(1)}), \dots, (\underline{x}^{(m)}, y^{(m)})\}$, want $\hat{y}^{(i)} \approx \underline{y}^{(i)}$.

$x^{(i)}$
 $y^{(i)}$
 $z^{(i)}$
i-th
example.

Loss (error) function: $\mathcal{L}(\hat{y}, y) = \frac{1}{2} (\hat{y} - y)^2$



$$\mathcal{L}(\hat{y}, y) = - (y \log \hat{y}) + (1-y) \log(1-\hat{y}) \leftarrow$$

If $y=1$: $\mathcal{L}(\hat{y}, y) = -\log \hat{y} \leftarrow$ Want $\log \hat{y}$ large, want \hat{y} large.

If $y=0$: $\mathcal{L}(\hat{y}, y) = -\log(1-\hat{y}) \leftarrow$ Want $\log(1-\hat{y})$ large ... want \hat{y} small

Cost function: $J(w, b) = \frac{1}{m} \sum_{i=1}^m \mathcal{L}(\hat{y}^{(i)}, y^{(i)}) = \frac{1}{m} \sum_{i=1}^m [y^{(i)} \log \hat{y}^{(i)} + (1-y^{(i)}) \log(1-\hat{y}^{(i)})]$



deeplearning.ai

Basics of Neural Network Programming

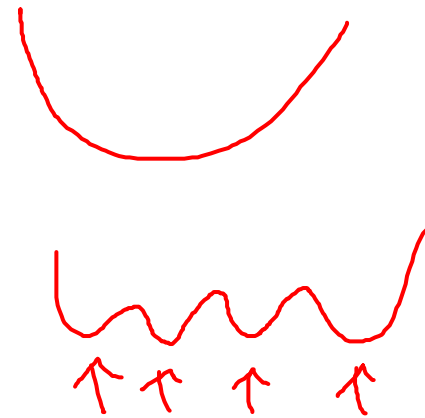
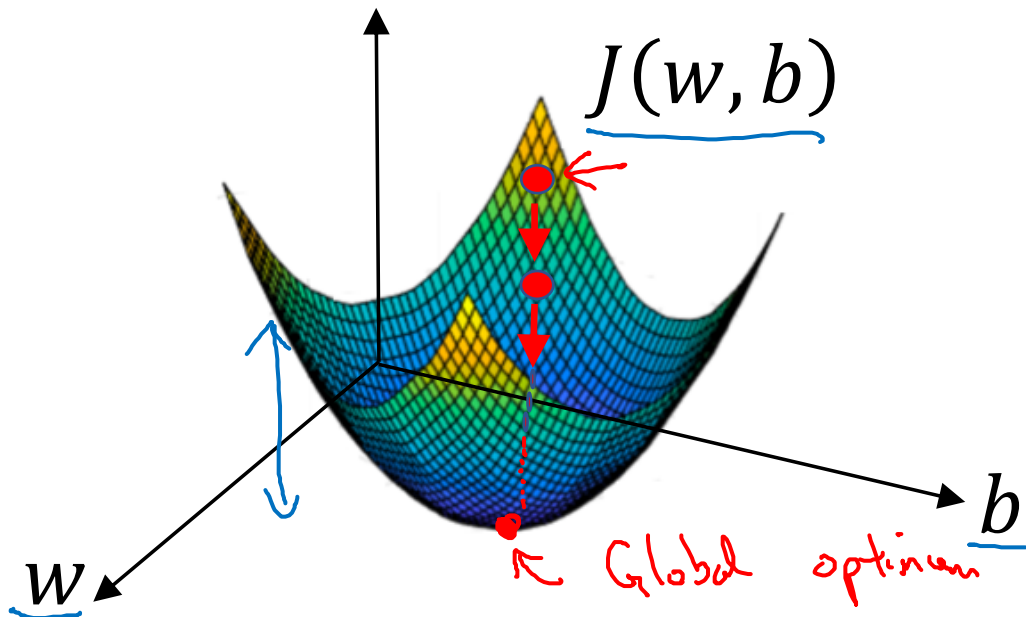
Gradient Descent

Gradient Descent

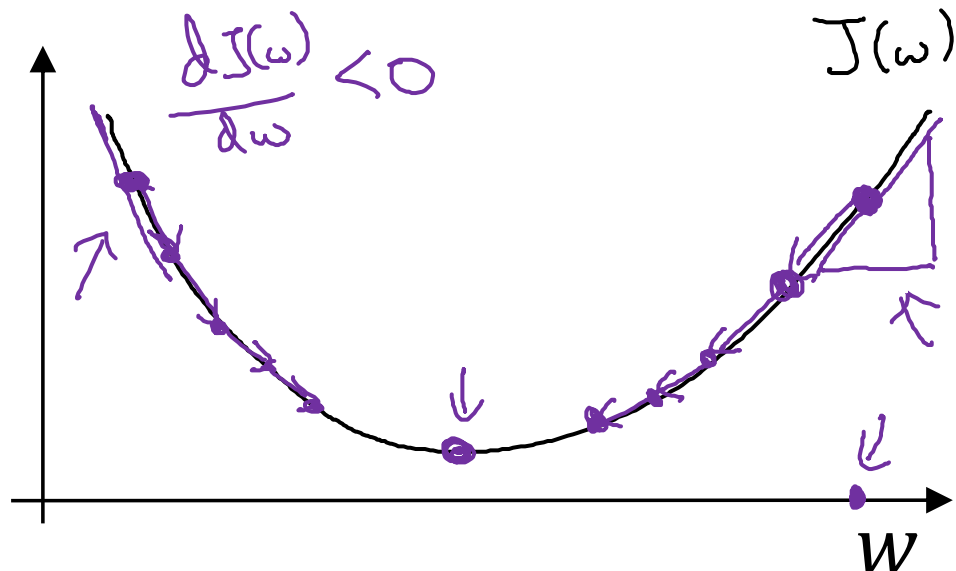
Recap: $\hat{y} = \sigma(w^T x + b)$, $\sigma(z) = \frac{1}{1+e^{-z}}$ \leftarrow

$$\underline{J(w, b)} = \frac{1}{m} \sum_{i=1}^m \mathcal{L}(\underline{\hat{y}^{(i)}} , \underline{y^{(i)}}) = -\frac{1}{m} \sum_{i=1}^m y^{(i)} \log \hat{y}^{(i)} + (1 - y^{(i)}) \log(1 - \hat{y}^{(i)})$$

Want to find w, b that minimize $J(w, b)$



Gradient Descent



Repeat {

$$w := w - \alpha \frac{dJ(w)}{dw}$$

learning rate

}

$$w := w - \alpha \underbrace{\frac{dJ(w)}{dw}}_{\text{"dw"}}$$

$$\frac{dJ(w)}{dw} = ?$$

$$J(w, b)$$

$$w := w - \alpha \frac{\partial J(w, b)}{\partial w}$$

$$\frac{\partial J(w, b)}{\partial w}$$

$$\partial$$

"partial derivative"
J

$$b := b - \alpha \frac{\partial J(w, b)}{\partial b}$$

$$\frac{\partial J(w, b)}{\partial b}$$

$$\partial$$

dw

db

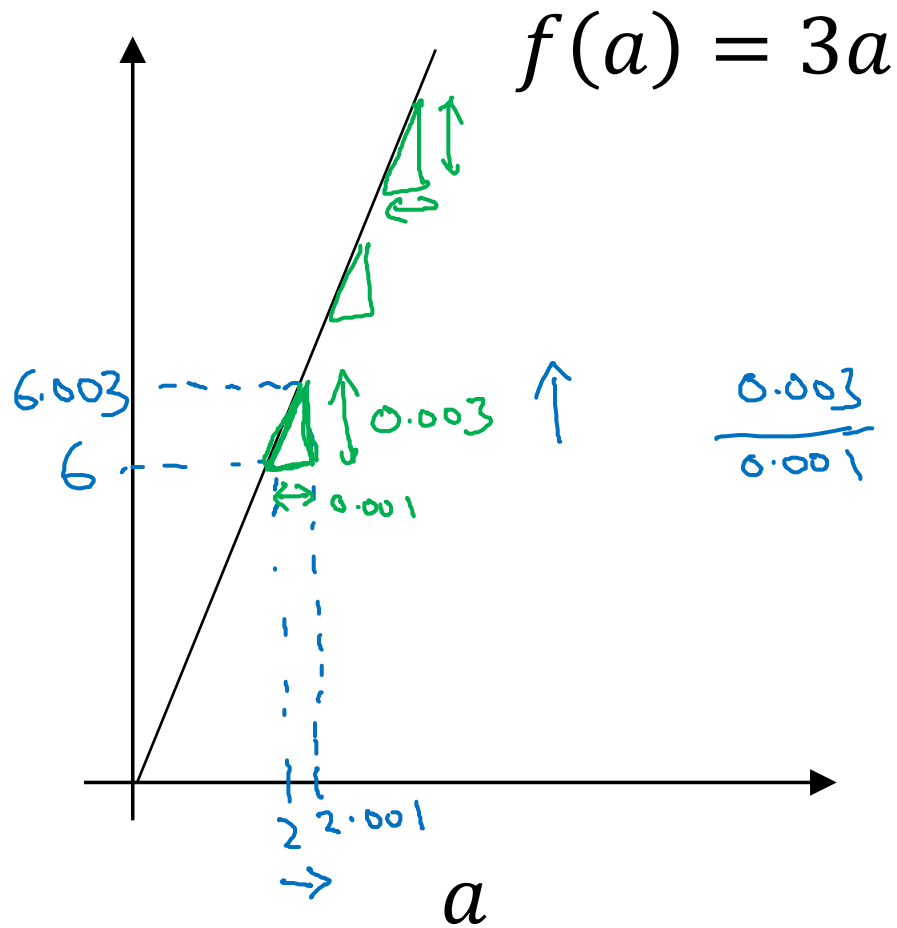


deeplearning.ai

Basics of Neural Network Programming

Derivatives

Intuition about derivatives



$\rightarrow a = 2$ $f(a) = 6$
 $a = 2.001$ $f(a) = 6.003$

\rightarrow slope (derivative) of $f(a)$
 at $a = 2$ is 3

$\rightarrow a = 5$ $f(a) = 15$
 $a = 5.001$ $f(a) = 15.003$
 slope at $a = 5$ is also 3

$\frac{df(a)}{da} = 3 = \frac{d}{da} f(a)$
 \uparrow \uparrow $\frac{d}{da}$ $\leftarrow 0.001$
 \uparrow \uparrow $\frac{d}{da}$ 0.000000001
 \uparrow \uparrow $\frac{d}{da}$ 0.000000000001

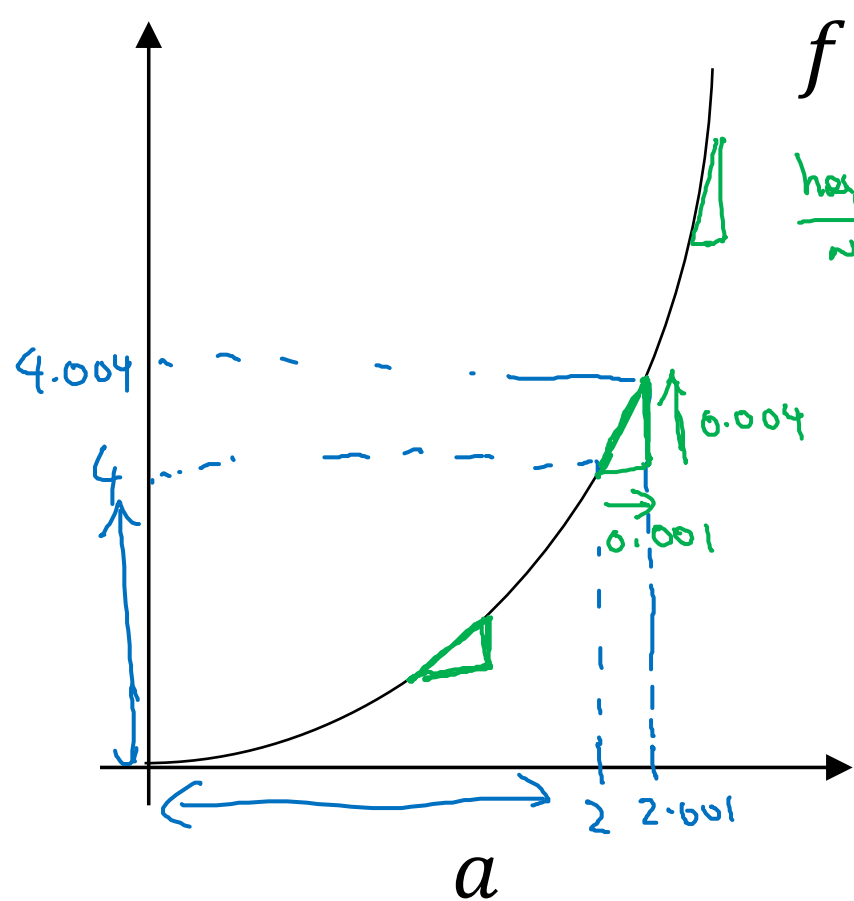


deeplearning.ai

Basics of Neural Network Programming

More derivatives
examples

Intuition about derivatives



$$f(a) = a^2$$

height
width

$$\frac{d}{da} a^2 = 2a$$

$$0.001$$

$$(2a) \times 0.001$$

0.001 ←
0.000000...01 ←

$a = 2$ $f(a) = 4$
 $a = 2.001$ $f(a) \approx 4.004$
 (4.004001) ←
 slope (derivative) of $f(a)$ at
 $a = 2$ is 4.

$$\frac{d}{da} f(a) = 4 \quad \text{when } a = 2$$

$a = 5$ $f(a) = 25$
 $a = 5.001$ $f(a) \approx 25.010$

$$\frac{d}{da} f(a) = 10 \quad \text{when } a = 5$$

$$\frac{d}{da} f(a) = \frac{d}{da} a^2 = 2a$$

More derivative examples

$$f(a) = a^2$$

$$\frac{d}{da} f(a) = \frac{2a}{4}$$

$$a = 2$$

$$f(a) = 4$$

$$a = 2.001$$

$$f(a) \approx 4.004$$

$$f(a) = a^3$$

$$\frac{d}{da} f(a) = \frac{3a^2}{3 \times 2^2 = 12}$$

$$a = 2$$

$$f(a) = 8$$

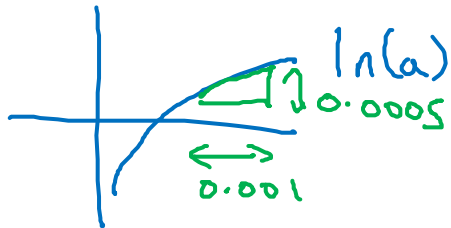
$$a = \underline{2.001}$$

$$f(a) \approx \underline{8.012}$$

$$f(a) = \log_e(a)$$

$$\ln(a)$$

$$\frac{d}{da} f(a) = \frac{1}{a}$$



$$\frac{d}{da} f(a) = \boxed{\frac{1}{2}}$$

$$a = 2$$

$$f(a) \approx 0.69315$$

$$\downarrow$$

$$a = \underline{2.001}$$

$$\downarrow$$

$$\underline{f(a) \approx 0.69365}$$

$$\downarrow$$

$$0.0005$$



deeplearning.ai

Basics of Neural Network Programming

Computation Graph

Computation Graph

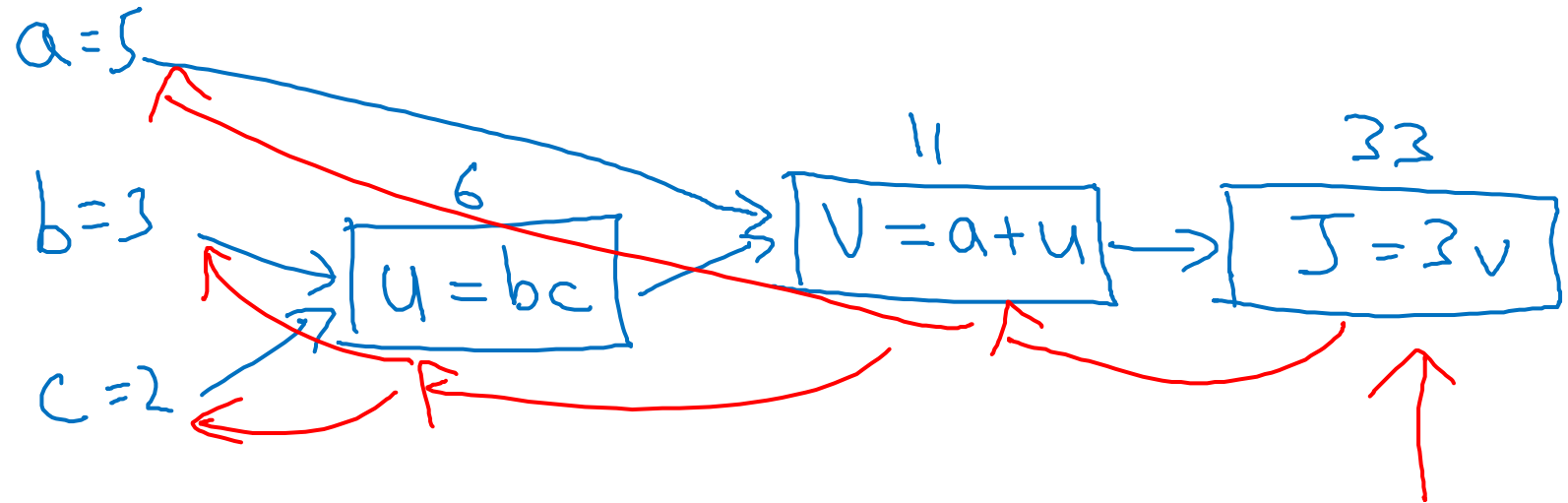
$$J(a,b,c) = 3(a + \underbrace{bc}_u) = 3(5 + 3 \times 2) = 33$$

$$\underbrace{\quad}_J$$

$$u = bc$$

$$V = a + u$$

$$J = 3V$$



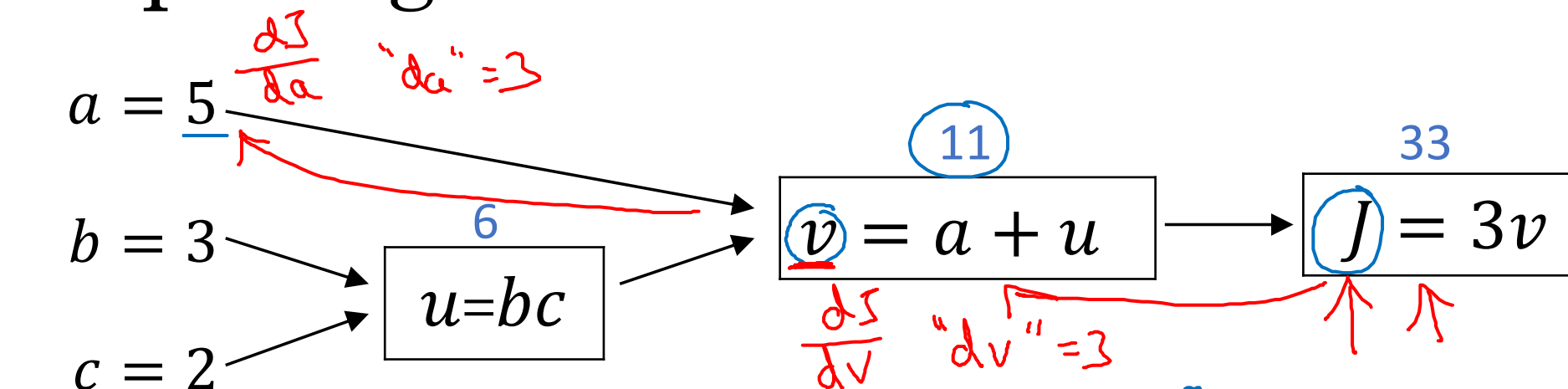


deeplearning.ai

Basics of Neural Network Programming

Derivatives with a Computation Graph

Computing derivatives



$$\frac{dJ}{dv} = ? = 3$$

$$\frac{dJ}{da} = 3 = \frac{dJ}{dv} \frac{dv}{da}$$

$$\frac{dv}{da} = 1$$

Annotations: 3×1

$$a \rightarrow v \rightarrow J$$

$$J = 3v$$

$$v = 11 \rightarrow 11.001$$

$$J = 33 \rightarrow 33.003$$

$$a = 5 \rightarrow 5.001$$

$$\rightarrow v = 11 \rightarrow 11.001$$

$$J = 33 \rightarrow 33.003$$

$$\frac{d \text{ Final Output Var}}{d \text{ var}}$$

Annotations: $\frac{dJ}{dv}$, "dvar"

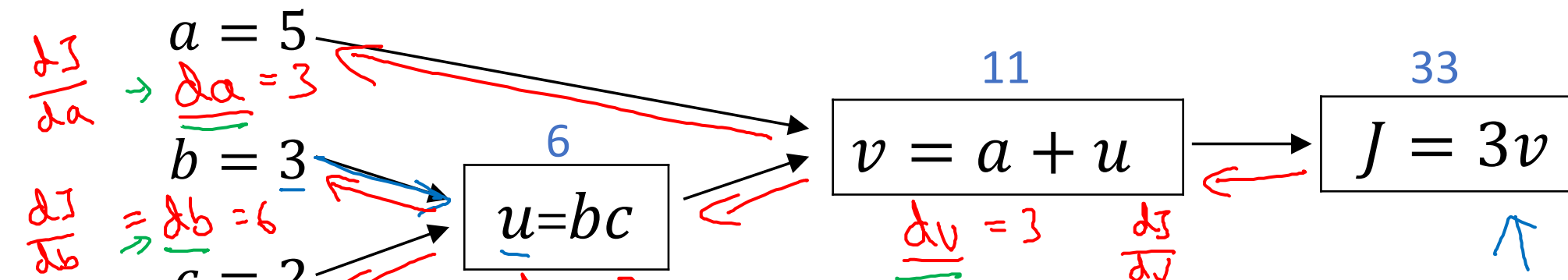
$$f(a) = 3a$$

$$\frac{df(a)}{da} = \frac{df}{da} = 3$$

$$J = 3v$$

$$\frac{dJ}{dv} = 3$$

Computing derivatives



$$\frac{dJ}{du} = 3 = \frac{dJ}{dv} \cdot \frac{dv}{du}$$

$\underbrace{\quad}_{3} \quad \underbrace{\quad}_{1}$

$$\frac{dJ}{db} = \frac{dJ}{du} \cdot \frac{du}{db} = 6$$

$\underbrace{\quad}_{\rightarrow 3} \quad \underbrace{\quad}_{=2}$

$$\frac{dJ}{da} = \frac{dJ}{du} \cdot \frac{du}{da} = 9$$

$\underbrace{\quad}_{\rightarrow 3} \quad \underbrace{\quad}_{=3}$

$$\begin{aligned} u = 6 &\rightarrow 6.001 \\ v = 11 &\rightarrow 11.001 \\ J = 33 &\rightarrow 33.003 \end{aligned}$$

$$b = 3 \rightarrow 3.001$$

$$\begin{aligned} u = b \cdot c = 6 &\rightarrow 6.002 \\ J = 33.006 \end{aligned}$$

$$\begin{aligned} c = 2 \\ J = 33.006 \end{aligned}$$

$$\begin{aligned} v = 11.002 \\ J = 3v \end{aligned}$$



deeplearning.ai

Basics of Neural Network Programming

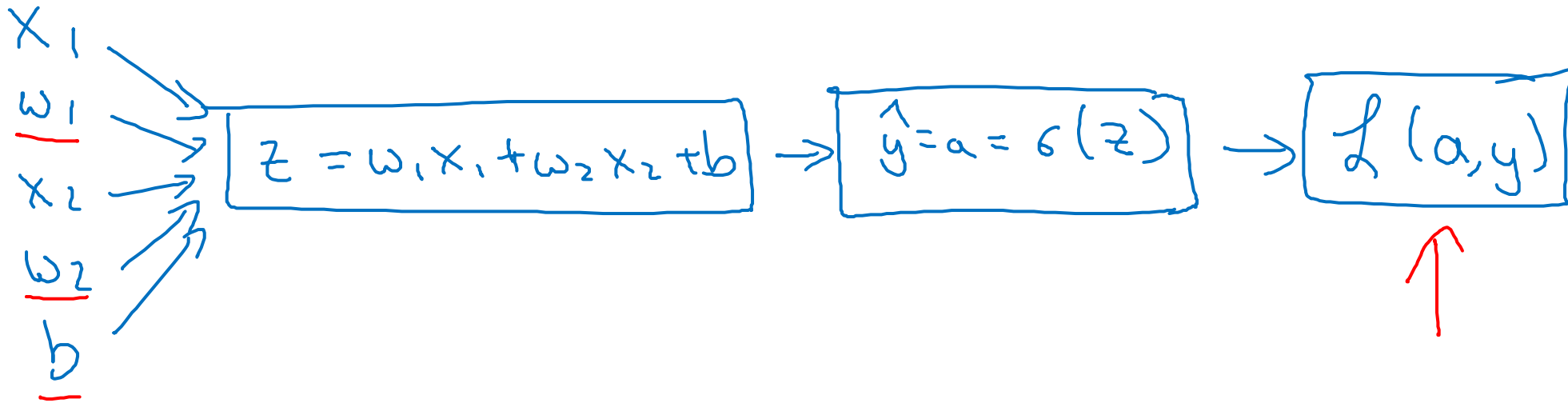
Logistic Regression
Gradient descent

Logistic regression recap

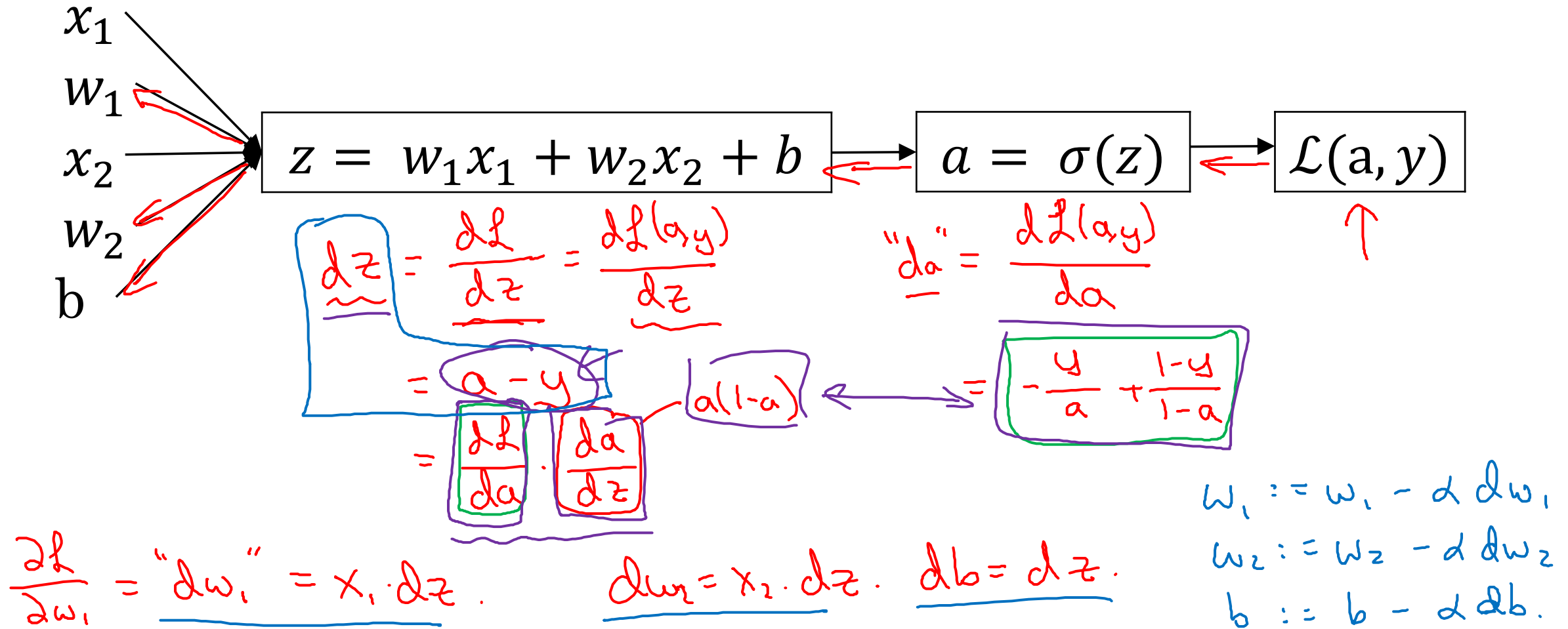
→ $z = w^T x + b$

→ $\hat{y} = a = \sigma(\underline{z})$

→ $\mathcal{L}(a, y) = -(y \log(a) + (1 - y) \log(1 - a))$



Logistic regression derivatives





deeplearning.ai

Basics of Neural Network Programming

Gradient descent
on *m* examples

Logistic regression on m examples

$$\underline{J(w, b)} = \frac{1}{m} \sum_{i=1}^m \ell(a^{(i)}, y^{(i)})$$

$$\rightarrow a^{(i)} = \hat{y}^{(i)} = \sigma(z^{(i)}) = \sigma(w^T x^{(i)} + b)$$

$$(x^{(i)}, y^{(i)})$$

$$\underline{dw_1^{(i)}}, \underline{dw_2^{(i)}}, \underline{db^{(i)}}$$

$$\underline{\frac{\partial}{\partial w_1} J(w, b)} = \frac{1}{m} \sum_{i=1}^m \underbrace{\frac{\partial}{\partial w_1} \ell(a^{(i)}, y^{(i)})}_{\underline{dw_1^{(i)}} - (x^{(i)}, y^{(i)})}$$

Logistic regression on m examples

$$J=0; \underline{dw_1}=0; \underline{dw_2}=0; \underline{db}=0$$

→ For $i=1$ to m

$$z^{(i)} = w^T x^{(i)} + b$$

$$a^{(i)} = \sigma(z^{(i)})$$

$$J += -[y^{(i)} \log a^{(i)} + (1-y^{(i)}) \log(1-a^{(i)})]$$

$$\underline{dz^{(i)}} = a^{(i)} - y^{(i)}$$

$$dw_1 += x_1^{(i)} dz^{(i)}$$

$$dw_2 += x_2^{(i)} dz^{(i)}$$

$$db += dz^{(i)}$$

$n=2$

dw_3
 \vdots
 dw_n

$J /= m \leftarrow$

$dw_1 /= m; dw_2 /= m; db /= m. \leftarrow$

$$dw_1 = \frac{\partial J}{\partial w_1}$$

$$w_1 := w_1 - \alpha \underline{dw_1}$$

$$w_2 := w_2 - \alpha \underline{dw_2}$$

$$b := b - \alpha \underline{db}$$

Vectorization



deeplearning.ai

Basics of Neural Network Programming

Vectorization

What is vectorization?

$$z = \underbrace{w^T x}_{\text{dot product}} + b$$

Non-vectorized:

$$z = 0$$

for i in $\text{range}(n-x)$:

$$z += w[i] * x[i]$$

$$z += b$$

$$w = \begin{bmatrix} \vdots \\ \vdots \\ \vdots \end{bmatrix} \quad x = \begin{bmatrix} \vdots \\ \vdots \\ \vdots \end{bmatrix}$$

$$w \in \mathbb{R}^{n_x}$$

$$x \in \mathbb{R}^{n_x}$$

Vectorized

$$z = \underbrace{\text{np.dot}(w, x)}_{w^T x} + b$$

\Rightarrow GPU } SIMD - single instruction
 \Rightarrow CPU } multiple data.



deeplearning.ai

Basics of Neural Network Programming

More vectorization examples

Neural network programming guideline

Whenever possible, avoid explicit for-loops.

$$u = Av$$

$$u_i = \sum_j A_{ij} v_j$$

$$u = \text{np.zeros}(n, 1)$$

for i ... ←

for j ... ←

$$u[i] += A[i][j] * v[j]$$

$$u = \text{np.dot}(A, v)$$

Vectors and matrix valued functions

Say you need to apply the exponential operation on every element of a matrix/vector.

$$v = \begin{bmatrix} v_1 \\ \vdots \\ v_n \end{bmatrix} \rightarrow u = \begin{bmatrix} e^{v_1} \\ e^{v_2} \\ \vdots \\ e^{v_n} \end{bmatrix}$$

```
→ u = np.zeros((n,1))  
→ for i in range(n):  
    → u[i]=math.exp(v[i])
```

```
import numpy as np  
u = np.exp(v)  
  
np.log(v)  
np.abs(v)  
np.maximum(v, 0)  
v**2  
1/v
```

Logistic regression derivatives

$$J = 0, \quad \boxed{\cancel{dw_1 = 0, dw_2 = 0}}, \quad db = 0$$

$$dw = np.zeros((n-x, 1))$$

→ for i = 1 to n:

$$z^{(i)} = w^T x^{(i)} + b$$

$$a^{(i)} = \sigma(z^{(i)})$$

$$J += -[y^{(i)} \log \hat{y}^{(i)} + (1 - y^{(i)}) \log(1 - \hat{y}^{(i)})]$$

$$dz^{(i)} = a^{(i)}(1 - a^{(i)})$$

$$\cancel{dw_1 += x_1^{(i)} dz^{(i)}}$$

$$\cancel{dw_2 += x_2^{(i)} dz^{(i)}}$$

$$db += dz^{(i)}$$

$$n_x = 2$$

$$dw += x^{(i)} dz^{(i)}$$

$$J = J/m, \quad \boxed{\cancel{dw_1 = dw_1/m, dw_2 = dw_2/m}}, \quad db = db/m$$

$$dw /= m.$$



deeplearning.ai

Basics of Neural Network Programming

Vectorizing Logistic Regression

Vectorizing Logistic Regression

$$\begin{aligned} \rightarrow z^{(1)} &= w^T x^{(1)} + b \\ \rightarrow a^{(1)} &= \sigma(z^{(1)}) \end{aligned}$$

$$\begin{aligned} z^{(2)} &= w^T x^{(2)} + b \\ a^{(2)} &= \sigma(z^{(2)}) \end{aligned}$$

$$\begin{aligned} z^{(3)} &= w^T x^{(3)} + b \\ a^{(3)} &= \sigma(z^{(3)}) \end{aligned}$$

$$\underline{X} = \begin{bmatrix} | & | & & | \\ x^{(1)} & x^{(2)} & \dots & x^{(m)} \\ | & | & & | \end{bmatrix}$$

\uparrow

$$\begin{matrix} (n_x, m) \\ \mathbb{R}^{n_x \times m} \end{matrix}$$

$$\begin{matrix} \text{---} \rightarrow \\ w^T \end{matrix} \begin{bmatrix} | & | & & | \\ x^{(1)} & x^{(2)} & \dots & x^{(m)} \\ | & | & & | \end{bmatrix}$$

$$\underline{z} = \begin{bmatrix} z^{(1)} & z^{(2)} & \dots & z^{(m)} \end{bmatrix} = \underbrace{w^T X}_{1 \times m} + \underbrace{[b \ b \dots b]}_{1 \times m} = \begin{bmatrix} w^T x^{(1)} + b & w^T x^{(2)} + b & \dots & w^T x^{(m)} + b \end{bmatrix}$$

\uparrow

$$\rightarrow \underline{z} = \text{np.dot}(w.T, X) + \underline{b}$$

\uparrow (1,1) \mathbb{R}

$$\underline{A} = \begin{bmatrix} a^{(1)} & a^{(2)} & \dots & a^{(m)} \end{bmatrix} = \sigma(\underline{z})$$

"Broadcasting"



deeplearning.ai

Basics of Neural Network Programming

Vectorizing Logistic Regression's Gradient Computation

Vectorizing Logistic Regression

$$dz^{(1)} = a^{(1)} - y^{(1)}$$

$$dz^{(2)} = a^{(2)} - y^{(2)}$$

.....

$$dz = [dz^{(1)} \quad dz^{(2)} \quad \dots \quad dz^{(m)}]$$

$1 \times m$

$$A = [a^{(1)} \quad \dots \quad a^{(m)}] \quad Y = [y^{(1)} \quad \dots \quad y^{(m)}]$$

$$\rightarrow dz = A - Y = [a^{(1)} - y^{(1)} \quad a^{(2)} - y^{(2)} \quad \dots]$$

$$\rightarrow dw = 0$$

$$dw += \frac{x^{(1)} dz^{(1)}}{m}$$

$$dw += \frac{x^{(2)} dz^{(2)}}{m}$$

\vdots

$$dw /= m$$

$$db = 0$$

$$db += dz^{(1)}$$

$$db += dz^{(2)}$$

$$\vdots$$

$$db += dz^{(m)}$$

$$db /= m$$

$$db = \frac{1}{m} \sum_{i=1}^m dz^{(i)}$$

$$= \frac{1}{m} \text{np.sum}(dz)$$

$$dw = \frac{1}{m} X dz^T$$

$$= \frac{1}{m} \begin{bmatrix} x^{(1)} & \dots & x^{(m)} \\ 1 & & 1 \end{bmatrix} \begin{bmatrix} dz^{(1)} \\ \vdots \\ dz^{(m)} \end{bmatrix}$$

$$= \frac{1}{m} \left[\underbrace{x^{(1)} dz^{(1)}}_{n \times 1} + \dots + \underbrace{x^{(m)} dz^{(m)}}_{n \times 1} \right]$$

Implementing Logistic Regression

$J = 0, dw_1 = 0, dw_2 = 0, db = 0$

for $i = 1$ to m :

$$z^{(i)} = w^T x^{(i)} + b \leftarrow$$

$$a^{(i)} = \sigma(z^{(i)}) \leftarrow$$

$$J += -[y^{(i)} \log a^{(i)} + (1 - y^{(i)}) \log(1 - a^{(i)})]$$

$$dz^{(i)} = a^{(i)} - y^{(i)} \leftarrow$$

$$\left[\begin{array}{l} dw_1 += x_1^{(i)} dz^{(i)} \\ dw_2 += x_2^{(i)} dz^{(i)} \end{array} \right] \left\{ dw += x^{(i)} * dz^{(i)} \right.$$
$$db += dz^{(i)}$$

$$J = J/m, dw_1 = dw_1/m, dw_2 = dw_2/m$$

$$db = db/m$$

for iter in range(1000): \leftarrow

$$Z = w^T X + b$$

$$= \text{np.dot}(w.T, X) + b$$

$$A = \sigma(Z)$$

$$dZ = A - Y$$

$$dw = \frac{1}{m} X dZ^T$$

$$db = \frac{1}{m} \text{np.sum}(dZ)$$

$$w := w - \alpha dw$$

$$b := b - \alpha db$$



deeplearning.ai

Basics of Neural Network Programming


Broadcasting in Python

Broadcasting example

Calories from Carbs, Proteins, Fats in 100g of different foods:

	↓ Apples	↓ Beef	↓ Eggs	↓ Potatoes	
Carb	56.0	0.0	4.4	68.0	= A (3,4)
Protein	1.2	104.0	52.0	8.0	
Fat	1.8	135.0	99.0	0.9	

59 cal $\frac{56}{59} \approx 94.9\%$



Calculate % of calories from Carb, Protein, Fat. Can you do this without explicit for-loop?

```
cal = A.sum(axis = 0)  
percentage = 100 * A / (cal.reshape(1,4))
```

↑ (3,4) / (1,4)

Broadcasting example

$$\begin{bmatrix} 1 \\ 2 \\ 3 \\ 4 \end{bmatrix} + \begin{bmatrix} 100 \\ 100 \\ 100 \\ 100 \end{bmatrix} \quad \text{100}$$

$$\begin{bmatrix} 1 & 2 & 3 \\ 4 & 5 & 6 \end{bmatrix} + \begin{bmatrix} 100 & 200 & 300 \\ 100 & 200 & 300 \end{bmatrix}$$

$(m,n) \quad (2,3) \quad (1,n) \rightsquigarrow (m,n) \quad (2,3)$

↓ ↓ ↓

$$\begin{bmatrix} 1 & 2 & 3 \\ 4 & 5 & 6 \end{bmatrix} + \begin{bmatrix} 100 & 100 & 100 \\ 200 & 200 & 200 \end{bmatrix} =$$

$(m,n) \quad (m,1) \rightsquigarrow (m,n)$

← ←

General Principle

$$\begin{array}{ccc} (m, n) & + & (1, n) \\ \text{matrix} & \times & \rightsquigarrow (m, n) \\ \hline & / & \end{array}$$

$$\begin{array}{ccc} (m, 1) & + & \mathbb{R} \\ \begin{bmatrix} 1 \\ 2 \\ 3 \end{bmatrix} & + & 100 \\ [1 \ 2 \ 3] & + & 100 \end{array} = \begin{bmatrix} 101 \\ 102 \\ 103 \end{bmatrix} = [101 \quad 102 \quad 103]$$

Matlab/Octave: bsxfun



deeplearning.ai

Basics of Neural Network Programming

Explanation of logistic
regression cost function
(Optional)

Logistic regression cost function

$$\hat{y} = \sigma(w^T x + b) \quad \text{where} \quad \sigma(z) = \frac{1}{1 + e^{-z}}$$

Interpret $\hat{y} = p(y=1|x)$

If $y=1$: $p(y|x) = \hat{y}$

If $y=0$: $p(y|x) = \underline{1 - \hat{y}}$

Logistic regression cost function

$$\begin{aligned} \rightarrow & \text{If } y = 1: p(y|x) = \hat{y} \\ \rightarrow & \text{If } y = 0: p(y|x) = 1 - \hat{y} \end{aligned} \quad \left. \vphantom{\begin{aligned} \rightarrow & \text{If } y = 1: p(y|x) = \hat{y} \\ \rightarrow & \text{If } y = 0: p(y|x) = 1 - \hat{y} \end{aligned}} \right\} p(y|x)$$

$$p(y|x) = \hat{y}^y (1 - \hat{y})^{(1-y)} \quad \leftarrow$$

$$\text{If } y=1: p(y|x) = \hat{y} \underbrace{(1-\hat{y})^0}_{=1}$$

$$\text{If } y=0: p(y|x) = \hat{y}^0 \underbrace{(1-\hat{y})^{(1-0)}}_{=1} = 1 \times (1-\hat{y}) = \underline{1-\hat{y}}$$

$$\begin{aligned} \uparrow \log p(y|x) &= \log \hat{y}^y (1-\hat{y})^{(1-y)} = y \log \hat{y} + (1-y) \log (1-\hat{y}) \\ &= - \underbrace{\ell(\hat{y}, y)} \downarrow \end{aligned}$$

Cost on m examples

$$\log p(\text{labels in training set}) = \log \prod_{i=1}^m p(y^{(i)} | x^{(i)}) \leftarrow$$

$$\log p(\text{-----}) = \sum_{i=1}^m \underbrace{\log p(y^{(i)} | x^{(i)})}_{- \mathcal{L}(\hat{y}^{(i)}, y^{(i)})}$$

$$= - \sum_{i=1}^m \mathcal{L}(\hat{y}^{(i)}, y^{(i)})$$

Maximum likelihood
estimator \nwarrow

$$\text{Cost:} \quad \underbrace{J(w, b)}_{\uparrow \text{(minimize)}} = \frac{1}{m} \sum_{i=1}^m \mathcal{L}(\hat{y}^{(i)}, y^{(i)})$$