



Sales Report

Selecione a data

01/09/2013

01/12/2014

118,73 Mi

Total de Vendas

1,13 Mi

Unidades Vendidas

9,21 Mi

Soma de Discounts

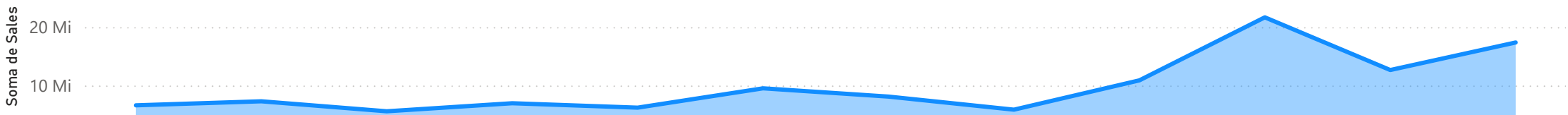
9,21 Mi

Soma de Discounts

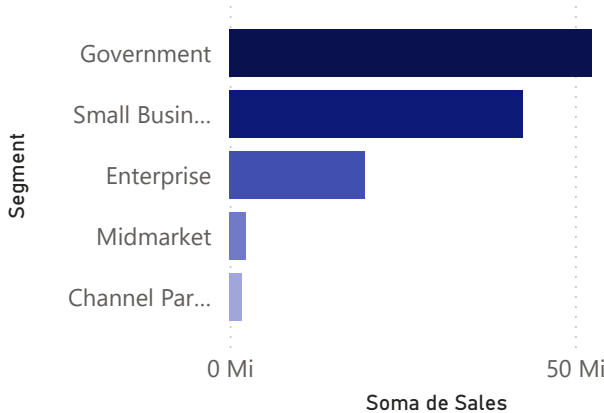
101,83 Mi

Soma de COGS

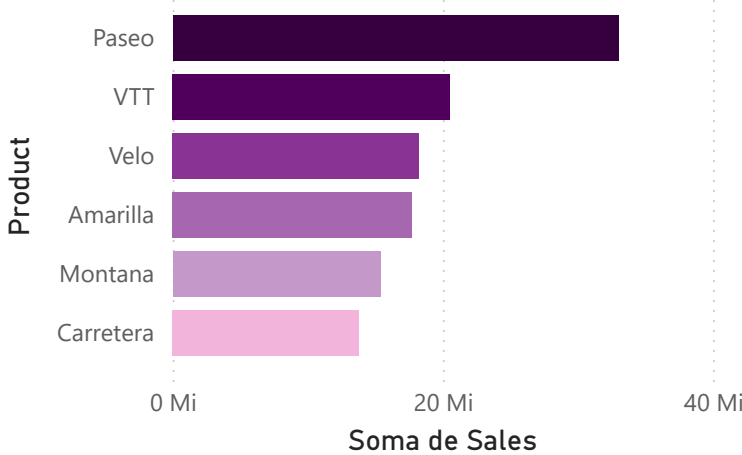
Soma de Sales por Mês



Sales x Segment



Soma de Sales por Product



Sales por Country





Report de Lucro Detalhado

Date

01/09/2013

01/12/2014

