

Quick statistics

Survey 278342 'Perceptions of young researchers regarding Open Access'

Results

Survey 278342

Number of records in this query:	76
Total records in survey:	76
Percentage of total:	100.00%

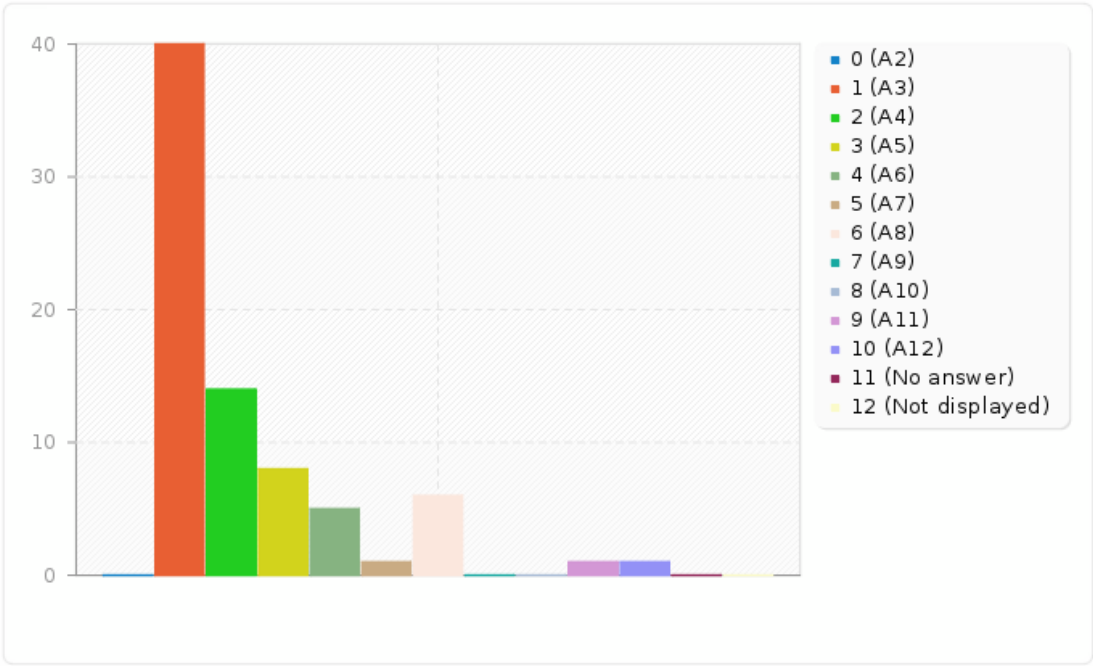
Summary for Age

What is your age?

Answer	Count	Percentage
(A2)	0	0.00%
18 - 24 (A3)	40	52.63%
25 - 29 (A4)	14	18.42%
30 - 34 (A5)	8	10.53%
35 - 39 (A6)	5	6.58%
40 - 44 (A7)	1	1.32%
45 - 49 (A8)	6	7.89%
50 - 54 (A9)	0	0.00%
55 - 59 (A10)	0	0.00%
60 - 64 (A11)	1	1.32%
> 65 (A12)	1	1.32%
No answer	0	0.00%
Not displayed	0	0.00%

Summary for Age

What is your age?



Summary for MotherLanguage

What is your native language?

Answer	Count	Percentage
(A1)	1	1.32%
Acholi (A2)	0	0.00%
Afrikaans (A3)	0	0.00%
Akan (A4)	0	0.00%
Albanian (A5)	0	0.00%
Amharic (A6)	0	0.00%
Arabic (A7)	0	0.00%
Ashante (A8)	0	0.00%
Asl (A9)	0	0.00%
Assyrian (A10)	0	0.00%
Azerbaijani (A11)	0	0.00%
Azeri (A12)	0	0.00%
Bajuni (A13)	0	0.00%
Basque (A14)	0	0.00%
Behdini (A15)	0	0.00%
Belorussian (A16)	0	0.00%
Bengali (A17)	0	0.00%
Berber (A18)	0	0.00%
Bosnian (A19)	0	0.00%
Bravanese (A20)	0	0.00%
Bulgarian (A21)	0	0.00%
Burmese (A22)	0	0.00%
Cakchiquel (A23)	0	0.00%
Cambodian (A24)	0	0.00%
Cantonese (A25)	0	0.00%
Catalan (A26)	0	0.00%
Chaldean (A27)	0	0.00%
Chamorro (A28)	0	0.00%
Chao-chow (A29)	0	0.00%
Chavacano (A30)	0	0.00%
Chin (A31)	0	0.00%
Chuukese (A32)	0	0.00%
Cree (A33)	0	0.00%
Croatian (A34)	0	0.00%
Czech (A35)	0	0.00%
Dakota (A36)	0	0.00%
Danish (A37)	0	0.00%
Dari (A38)	0	0.00%
Dinka (A39)	0	0.00%
Diula (A40)	0	0.00%
Dutch (A41)	0	0.00%
Edo (A42)	0	0.00%
English (A43)	1	1.32%
Estonian (A44)	0	0.00%
Ewe (A45)	0	0.00%
Fante (A46)	0	0.00%
Farsi (A47)	0	0.00%
Fijian Hindi (A48)	0	0.00%
Finnish (A49)	0	0.00%
Flemish (A50)	0	0.00%
French (A51)	2	2.63%
French Canadian (A52)	0	0.00%
Fukienese (A53)	0	0.00%
Fula (A54)	0	0.00%
Fulani (A55)	0	0.00%
Fuzhou (A56)	0	0.00%
Ga (A57)	0	0.00%

Quick statistics

Survey 278342 'Perceptions of young researchers regarding Open Access'

Gaddang (A58)	0	0.00%
Gaelic (A59)	0	0.00%
Gaelic-irish (A60)	0	0.00%
Gaelic-scottish (A61)	0	0.00%
Georgian (A62)	1	1.32%
German (A63)	0	0.00%
Gorani (A64)	0	0.00%
Greek (A65)	0	0.00%
Gujarati (A66)	0	0.00%
Haitian Creole (A67)	0	0.00%
Hakka (A68)	0	0.00%
Hakka-chinese (A69)	0	0.00%
Hausa (A70)	0	0.00%
Hebrew (A71)	0	0.00%
Hindi (A72)	0	0.00%
Hmong (A73)	0	0.00%
Hungarian (A74)	0	0.00%
Ibanag (A75)	0	0.00%
Ibo (A76)	0	0.00%
Icelandic (A77)	0	0.00%
Igbo (A78)	0	0.00%
Ilocano (A79)	0	0.00%
Indonesian (A80)	0	0.00%
Inuktitut (A81)	0	0.00%
Italian (A82)	0	0.00%
Jakartanese (A83)	0	0.00%
Japanese (A84)	0	0.00%
Javanese (A85)	0	0.00%
Kanjobal (A86)	0	0.00%
Karen (A87)	0	0.00%
Karenni (A88)	0	0.00%
Kashmiri (A89)	0	0.00%
Kazakh (A90)	0	0.00%
Kikuyu (A91)	0	0.00%
Kinyarwanda (A92)	0	0.00%
Kirundi (A93)	0	0.00%
Korean (A94)	0	0.00%
Kosovan (A95)	0	0.00%
Kotokoli (A96)	0	0.00%
Krio (A97)	0	0.00%
Kurdish (A98)	0	0.00%
Kurmanji (A99)	0	0.00%
Kyrgyz (A100)	0	0.00%
Lakota (A101)	0	0.00%
Laotian (A102)	0	0.00%
Latvian (A103)	0	0.00%
Lingala (A104)	0	0.00%
Lithuanian (A105)	0	0.00%
Luganda (A106)	0	0.00%
Luo (A107)	0	0.00%
Maay (A108)	0	0.00%
Macedonian (A109)	0	0.00%
Malay (A110)	0	0.00%
Malayalam (A111)	0	0.00%
Maltese (A112)	0	0.00%
Mandarin (A113)	0	0.00%
Mandingo (A114)	0	0.00%
Mandinka (A115)	0	0.00%
Marathi (A116)	0	0.00%
Marshallese (A117)	0	0.00%
Mien (A118)	0	0.00%
Mina (A119)	0	0.00%
Mirpuri (A120)	0	0.00%
Mixteco (A121)	0	0.00%
Moldavan (A122)	0	0.00%

Quick statistics

Survey 278342 'Perceptions of young researchers regarding Open Access'

Mongolian (A123)	0	0.00%
Montenegrin (A124)	0	0.00%
Navajo (A125)	0	0.00%
Neapolitan (A126)	0	0.00%
Nepali (A127)	0	0.00%
Nigerian Pidgin (A128)	0	0.00%
Norwegian (A129)	0	0.00%
Oromo (A130)	0	0.00%
Pahari (A131)	0	0.00%
Papago (A132)	0	0.00%
Papiamentto (A133)	0	0.00%
Pashto (A134)	0	0.00%
Patois (A135)	0	0.00%
Pidgin English (A136)	0	0.00%
Polish (A137)	1	1.32%
Creole (A138)	0	0.00%
Portuguese (A139)	64	84.21%
Pothwari (A140)	0	0.00%
Pulaar (A141)	0	0.00%
Punjabi (A142)	0	0.00%
Putian (A143)	0	0.00%
Quichua (A144)	0	0.00%
Romanian (A145)	0	0.00%
Russian (A146)	0	0.00%
Samoan (A147)	0	0.00%
Serbian (A148)	0	0.00%
Shanghainese (A149)	0	0.00%
Shona (A150)	0	0.00%
Sichuan (A151)	0	0.00%
Sicilian (A152)	0	0.00%
Sinhalese (A153)	0	0.00%
Slovak (A154)	0	0.00%
Somali (A155)	0	0.00%
Sorani (A156)	0	0.00%
Spanish (A157)	3	3.95%
Sudanese Arabic (A158)	0	0.00%
Sundanese (A159)	0	0.00%
Susu (A160)	0	0.00%
Swahili (A161)	0	0.00%
Swedish (A162)	0	0.00%
Sylhetti (A163)	0	0.00%
Tagalog (A164)	0	0.00%
Taiwanese (A165)	0	0.00%
Tajik (A166)	0	0.00%
Tamil (A167)	0	0.00%
Telugu (A168)	0	0.00%
Thai (A169)	0	0.00%
Tibetan (A170)	0	0.00%
Tigre (A171)	0	0.00%
Tigrinya (A172)	0	0.00%
Toishanese (A173)	0	0.00%
Tongan (A174)	0	0.00%
Toucouleur (A175)	0	0.00%
Trique (A176)	0	0.00%
Tshiluba (A177)	0	0.00%
Turkish (A178)	0	0.00%
Twi (A179)	0	0.00%
Ukrainian (A180)	1	1.32%
Urdu (A181)	0	0.00%
Uyghur (A182)	0	0.00%
Uzbek (A183)	0	0.00%
Vietnamese (A184)	0	0.00%
Visayan (A185)	0	0.00%
Welsh (A186)	0	0.00%
Wolof (A187)	0	0.00%

Quick statistics

Survey 278342 'Perceptions of young researchers regarding Open Access'

Yiddish (A188)	0	0.00%
Yoruba (A189)	0	0.00%
Yupik (A190)	0	0.00%
No answer	2	2.63%
Not displayed	0	0.00%

Summary for MotherLanguage

What is your native language?



Summary, all the data in this survey are based on the data from the survey, which is a survey of the perceptions of young researchers regarding Open Access.

Summary for AreaStudy

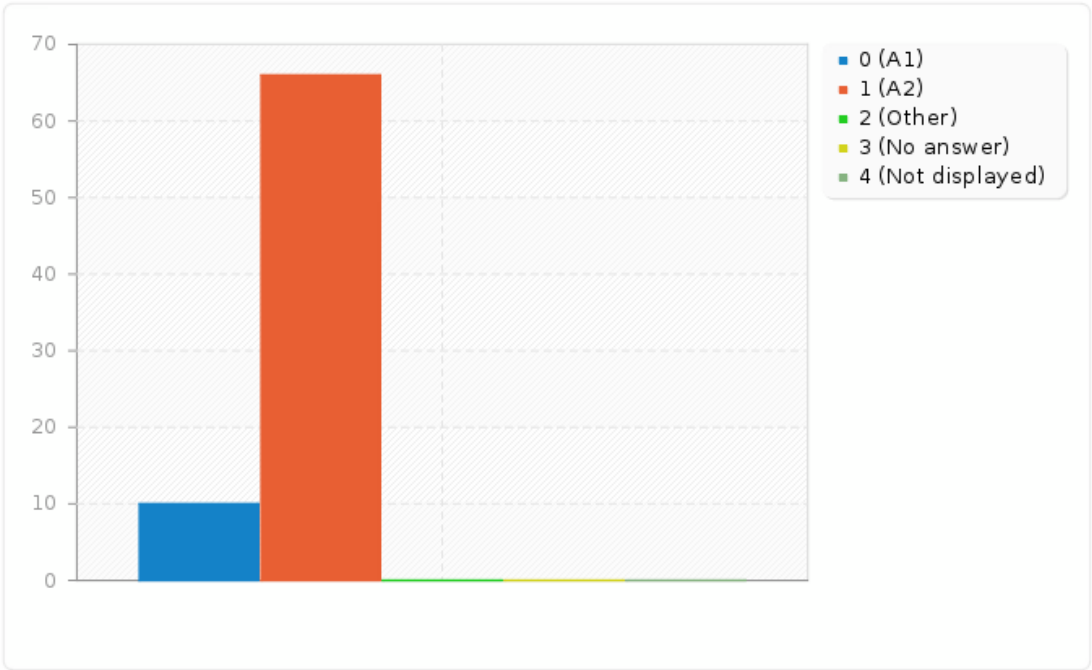
What is your area of study?

Answer	Count	Percentage
Science, Technology, Engineering, or Mathematics (A1)	10	13.16%
Humanities, Arts and Social Sciences (A2)	66	86.84%
Other	0	0.00%
No answer	0	0.00%
Not displayed	0	0.00%

ID	Response
----	----------

Summary for AreaStudy

What is your area of study?



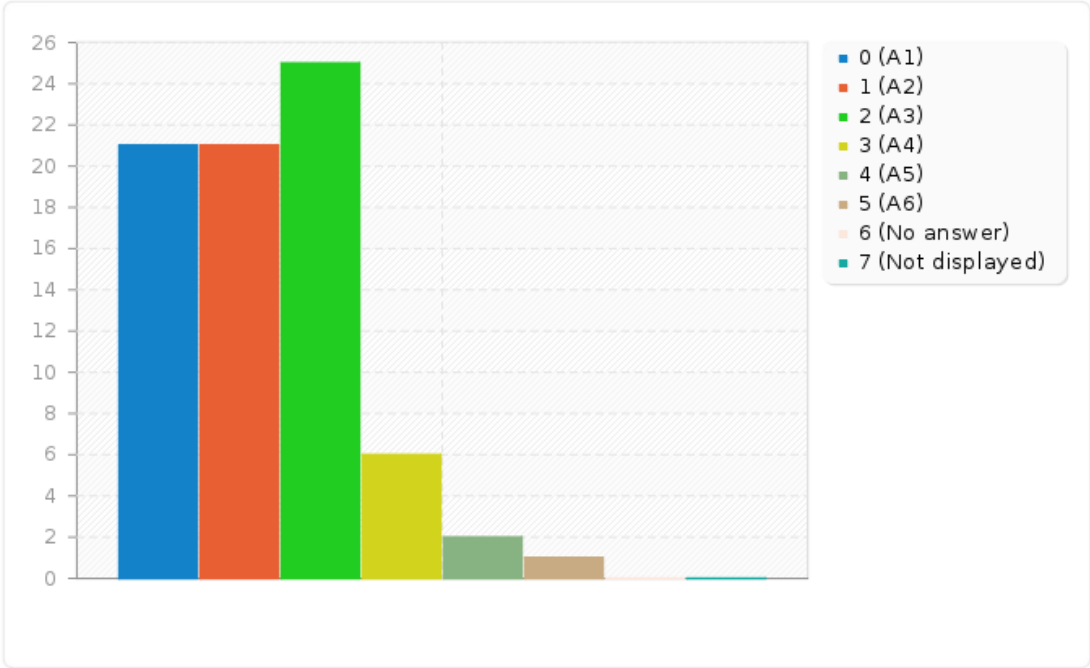
Summary for Level

What is your level of education?

Answer	Count	Percentage
Undergraduate (A1)	21	27.63%
Bachelor (A2)	21	27.63%
Master (A3)	25	32.89%
PhD (A4)	6	7.89%
Postdoc (A5)	2	2.63%
Not In Academica right now (A6)	1	1.32%
No answer	0	0.00%
Not displayed	0	0.00%

Summary for Level

What is your level of education?



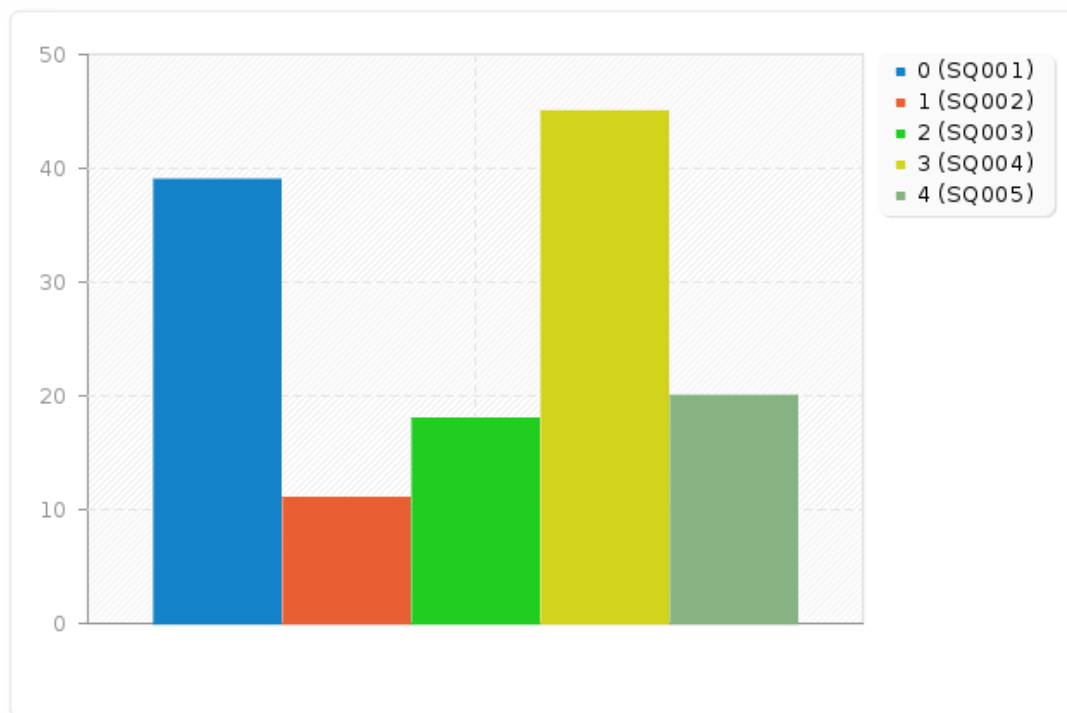
Summary for WhatisOA

What is Open Access?

Answer	Count	Percentage
Free and Open Access to Academic Literature (SQ001)	39	51.32%
Free and Open Access to Academic Courses (SQ002)	11	14.47%
Free and Open Access to Academic Software (SQ003)	18	23.68%
Free and Open Access to Academic Databases (SQ004)	45	59.21%
Don't know (SQ005)	20	26.32%

Summary for WhatisOA

What is Open Access?



Summary for HeardAboutIt

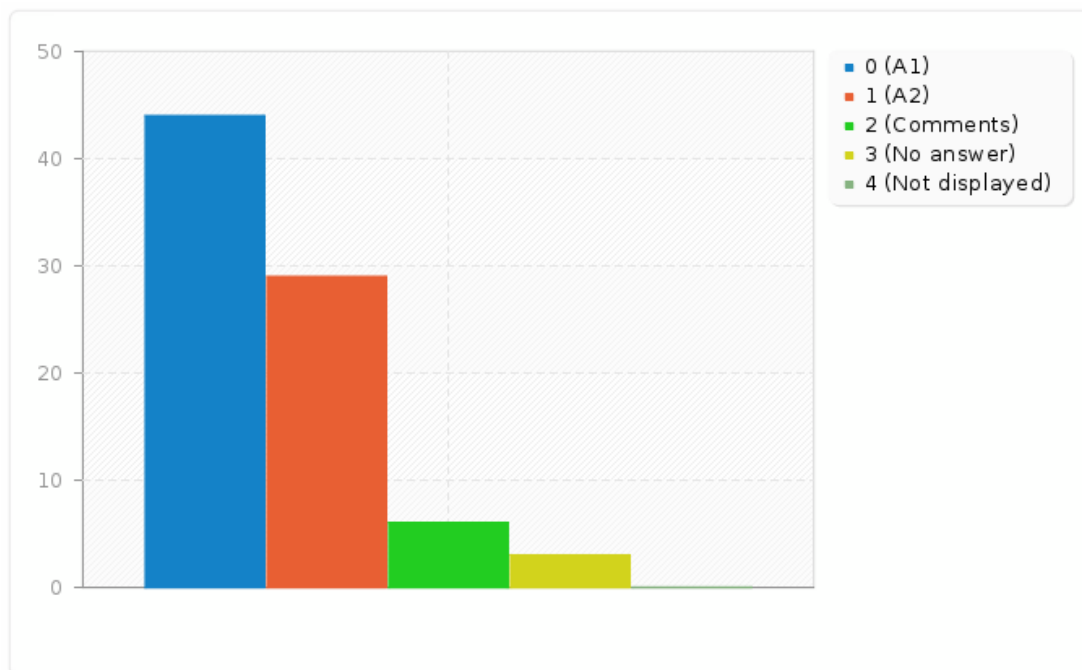
Open Access is a movement towards making academic literature open and freely available to everyone.
Have you ever heard about this?

Answer	Count	Percentage
Yes (A1)	44	57.89%
No (A2)	29	38.16%
Comments	6	7.89%
No answer	3	3.95%
Not displayed	0	0.00%

ID	Response
11	não falo inglês
13	i thought it was also making databases free, sorry
26	You must fight to more open accesse
61	Penso que é muito importante para a realização de trabalhos académicos e que proporciona um conhecimento alargado e de fácil acesso a nível científico
98	I have only heard about Open Access in reference to software or databases.
105	I heard about it and I know it's part of the "fight" for the democratization of knowledge, that usually takes place at the academic level.

Summary for HeardAboutIt

Open Access is a movement towards making academic literature open and freely available to everyone.
Have you ever heard about this?



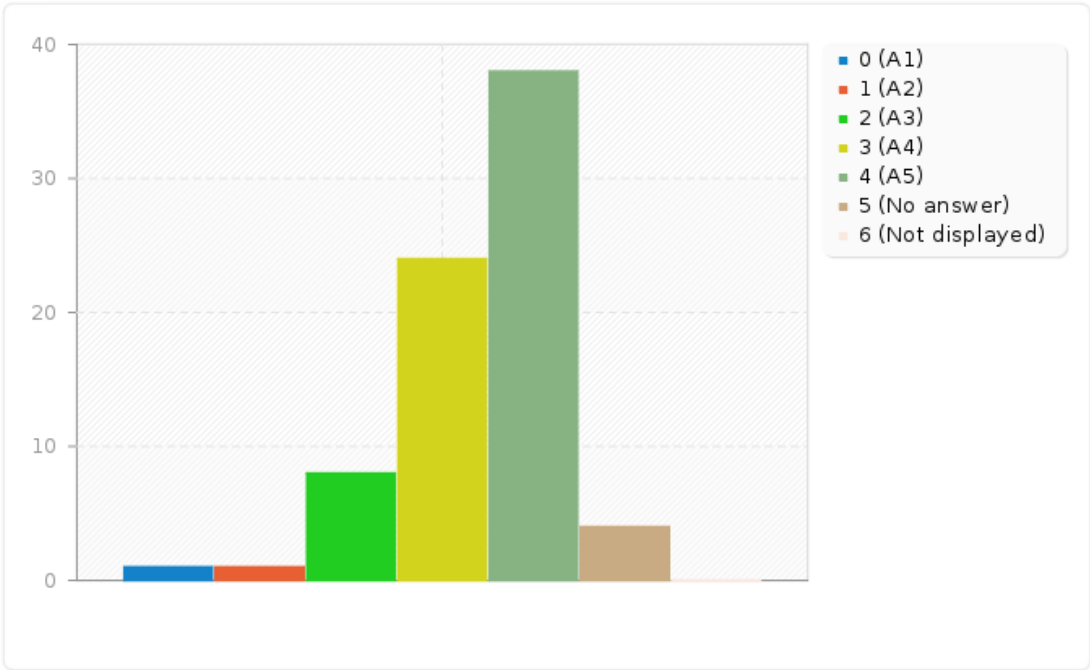
Summary for Importance

How pivotal do you think it is to make academic literature open and freely available to the broader public?

Answer	Count	Percentage
Not at all (A1)	1	1.32%
Barely (A2)	1	1.32%
Quite (A3)	8	10.53%
Very (A4)	24	31.58%
Extremely (A5)	38	50.00%
No answer	4	5.26%
Not displayed	0	0.00%

Summary for Importance

How pivotal do you think it is to make academic literature open and freely available to the broader public?



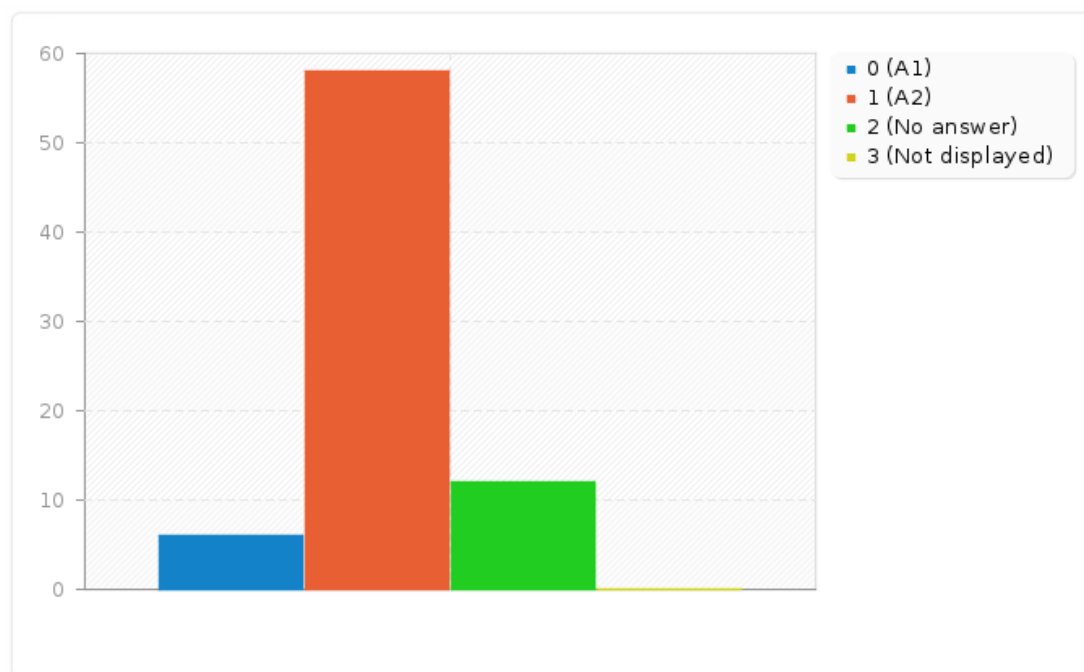
Summary for Legal

Is Open Access legal or illegal?

Answer	Count	Percentage
Illegal (A1)	6	7.89%
Legal (A2)	58	76.32%
No answer	12	15.79%
Not displayed	0	0.00%

Summary for Legal

Is Open Access legal or illegal?



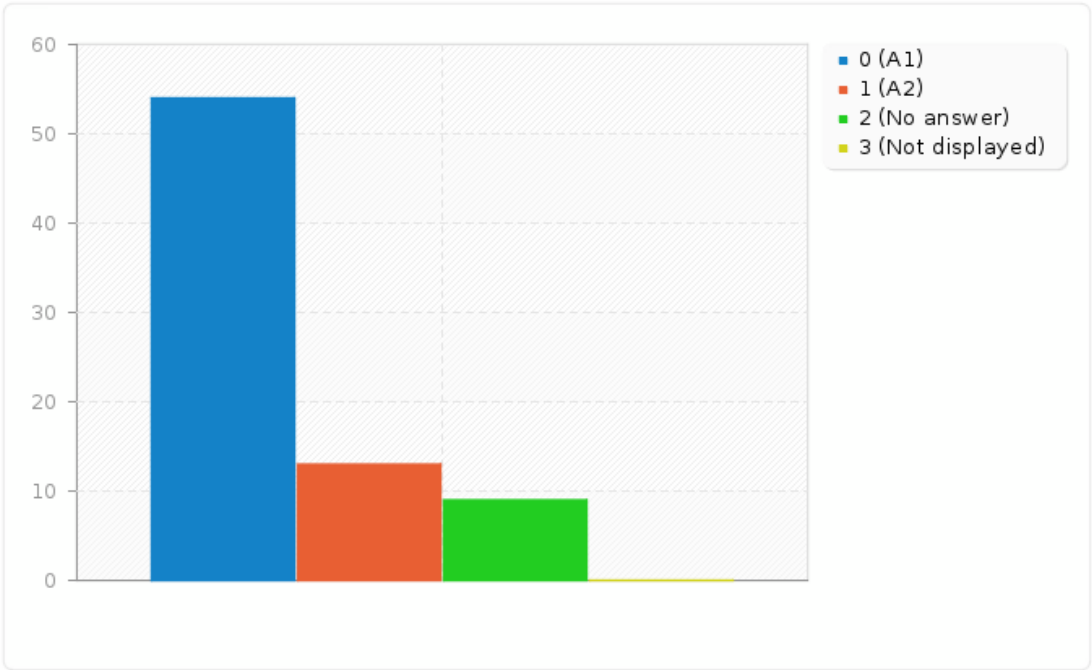
Summary for Paywall

Have you ever hit a paywall?

Answer	Count	Percentage
Yes (A1)	54	71.05%
No (A2)	13	17.11%
No answer	9	11.84%
Not displayed	0	0.00%

Summary for Paywall

Have you ever hit a paywall?



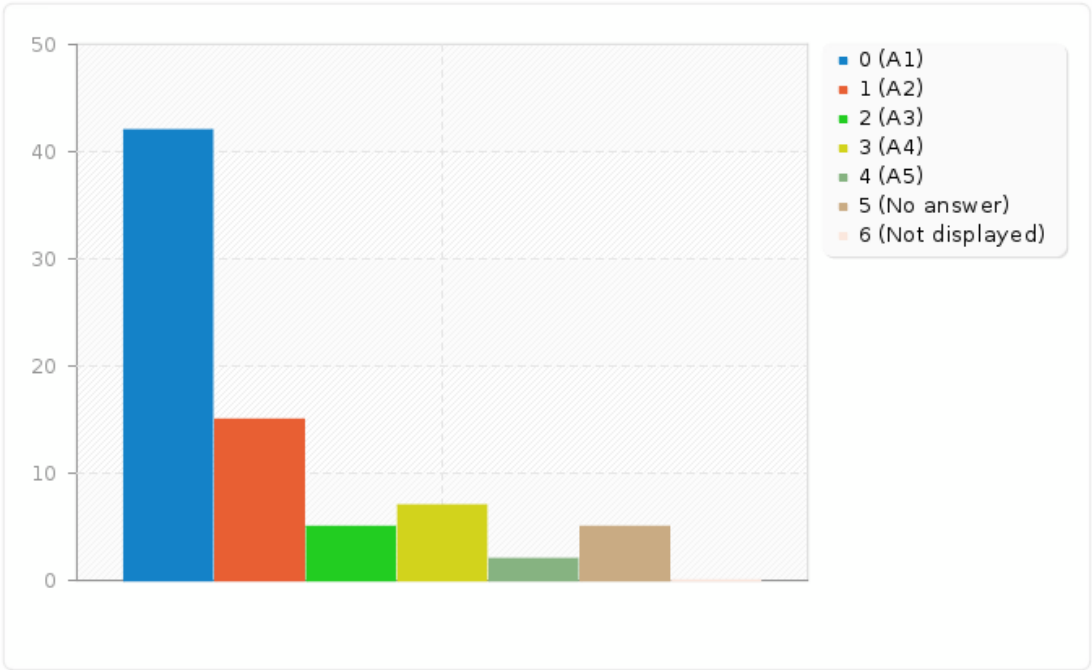
Summary for SciHub

How often do you use the Sci-Hub for your research?

Answer	Count	Percentage
Never heard of it (A1)	42	55.26%
Rarely (A2)	15	19.74%
Often (A3)	5	6.58%
Very often (A4)	7	9.21%
Always (A5)	2	2.63%
No answer	5	6.58%
Not displayed	0	0.00%

Summary for SciHub

How often do you use the Sci-Hub for your research?



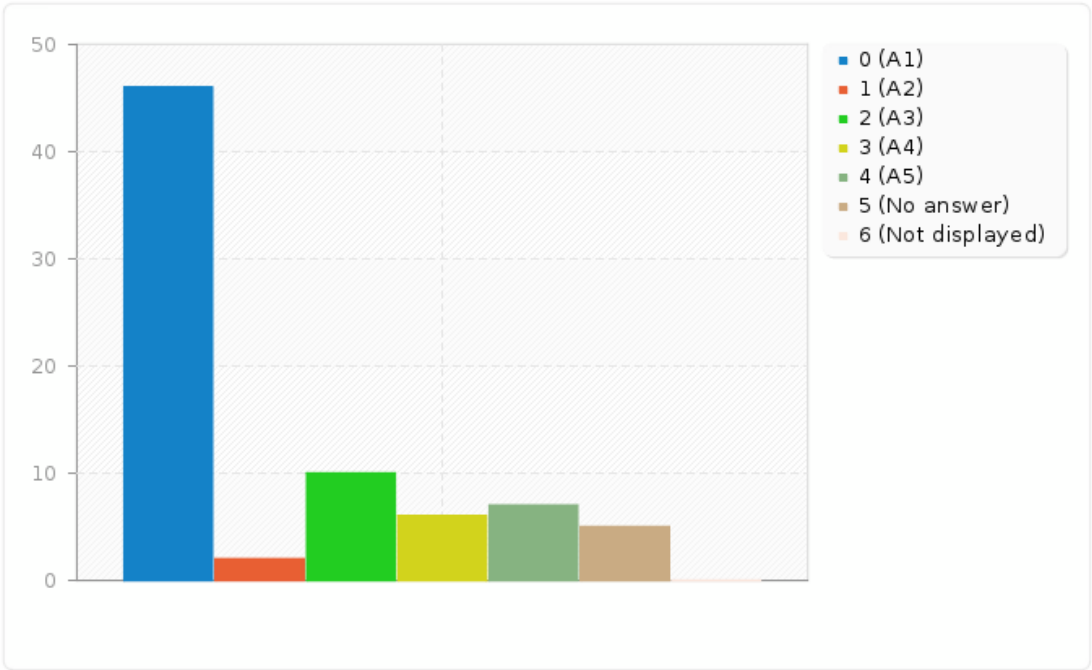
Summary for Unpaywall

How often do you use Unpaywall for your research?

Answer	Count	Percentage
Never heard of it (A1)	46	60.53%
Rarely (A2)	2	2.63%
Often (A3)	10	13.16%
Very often (A4)	6	7.89%
Always (A5)	7	9.21%
No answer	5	6.58%
Not displayed	0	0.00%

Summary for Unpaywall

How often do you use Unpaywall for your research?



Summary for Final

If you were about to publish an article or a book, would you rather publish it under an Open Access License or a All Rights Reserved License?

Answer	Count	Percentage
Open Access (A1)	40	52.63%
All Rights Reserved (A2)	12	15.79%
Doesn't know (A3)	17	22.37%
No answer	7	9.21%
Not displayed	0	0.00%

Summary for Final

If you were about to publish an article or a book, would you rather publish it under an Open Access License or a All Rights Reserved License?

