

ANALISE GERAL DE VENDAS



Faturamento

R\$ 671,53 Mi



Ticket Médio

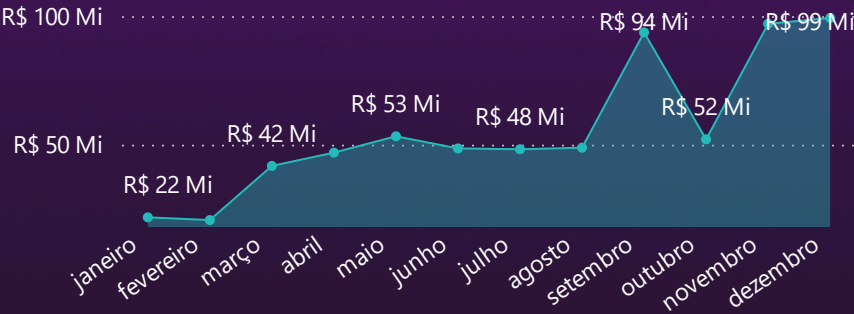
R\$ 28,09 Mil



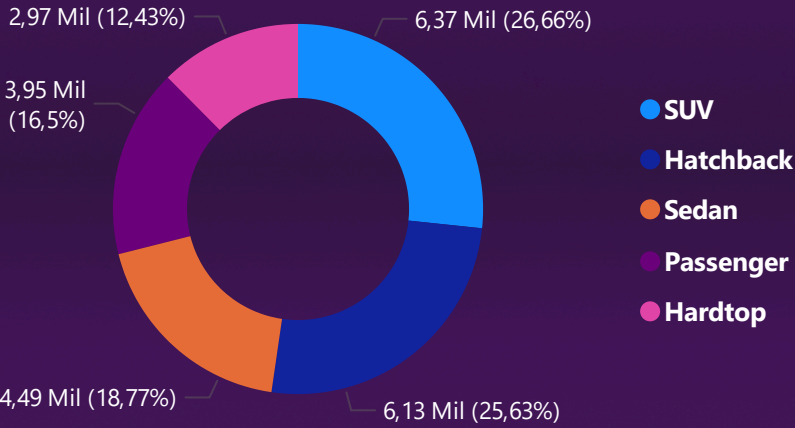
Carros Vendidos

24 Mil

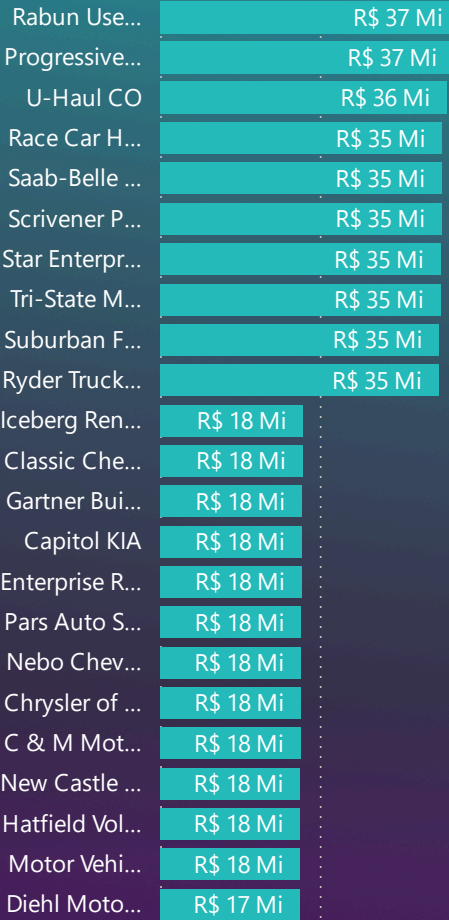
Faturamento ao longo do tempo



Tipos de Carros

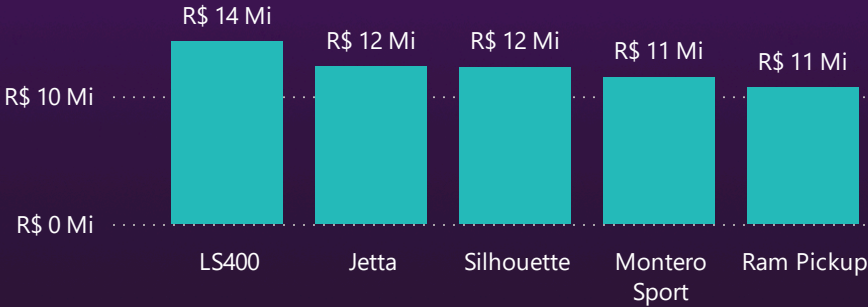


Lojas



R\$ 0 Mi R\$ 20 Mi R\$ 40 Mi

Os 5 carros mais vendidos



Empresas Automotivas

Company	Total Faturamento	Ticket Medio	Vendas	% Faturamento
Chevrolet	R\$ 47.655.265,00	R\$ 26.198,61	1819	7,10%
Ford	R\$ 47.231.583,00	R\$ 29.263,68	1614	7,03%
Dodge	R\$ 44.124.996,00	R\$ 26.406,34	1671	6,57%
Oldsmobile	R\$ 35.434.512,00	R\$ 31.894,25	1111	5,28%
Mercedes-B	R\$ 34.624.123,00	R\$ 26.944,84	1285	5,16%
Volkswagen	R\$ 34.082.881,00	R\$ 25.568,55	1333	5,08%
Mitsubishi	R\$ 34.062.466,00	R\$ 26.673,82	1277	5,07%
Toyota	R\$ 32.759.564,00	R\$ 29.513,12	1110	4,88%
Chrysler	R\$ 29.141.873,00	R\$ 26.019,53	1120	4,34%
Lexus	R\$ 27.287.703,00	R\$ 34.024,57	802	4,06%
Cadillac	R\$ 26.713.805,00	R\$ 40.972,09	652	3,98%
Total	R\$ 671.525.465,00	R\$ 28.090,25	23906	100,00%