



# Formação Power BI Analyst

Desafio de Projeto da DIO

## Sales Report

Selecione a data

01/09/2013



01/12/2014



118,73 Mi

Total de Vendas

1,13 Mi

Unidades Vendidas

9,21 Mi

Soma de Discounts

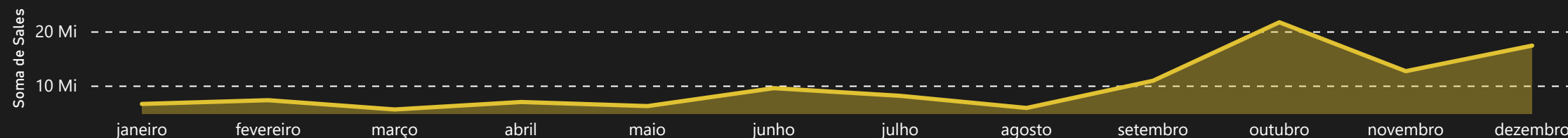
9,21 Mi

Soma de Discounts

101,83 Mi

Soma de COGS

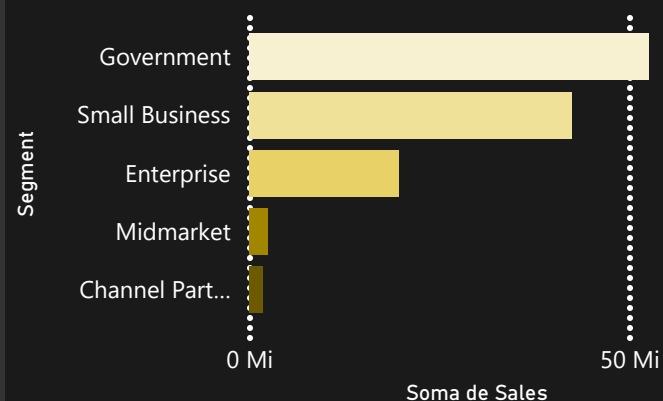
Soma de Sales por Mês



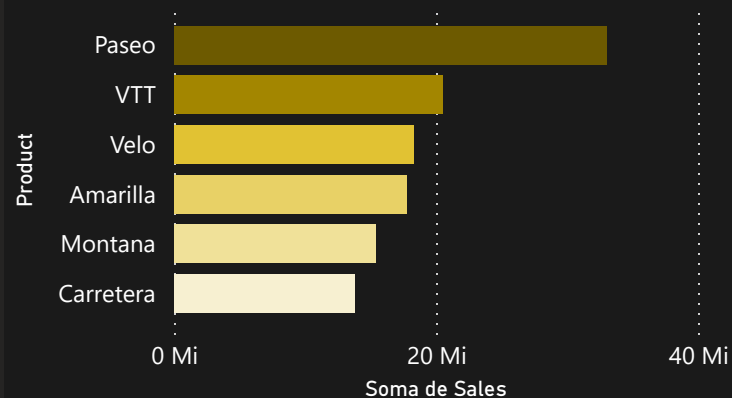
### Sales x Segment

Bar Chart

Pie Chart




### Sales x Produto



### Sales x Country

Tremap...

Map Chart





## Report de Lucro Detalhado

2013

2014

Ano  
2013

Country

Soma de Profit  
16.893.702,26

2013  
3.878.464,51

2014  
13.015.237,75

Canada  
803.671,78

France  
811.332,17

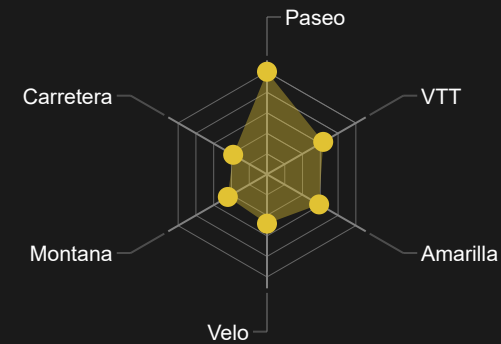
Germany  
1.118.219,47

Mexico  
592.670,26

United States of Ameri...  
552.570,83

### Soma de Profit por Product

Axis ● Soma de Profit



### Soma de Profit por Segment

Government

Small Busi...

Chan...

### Soma de Profit por Trimestre

● Aumentar ● Diminuir ● Total

