



# Formação Power BI Analyst

Desafio de Projeto da DIO - Joao Nolasco

## Sales Report

Selecione a data

01/09/2013

01/12/2014



118,73 Mi

Total de Vendas

1,13 Mi

Unidades Vendidas

9,21 Mi

Soma de Discounts

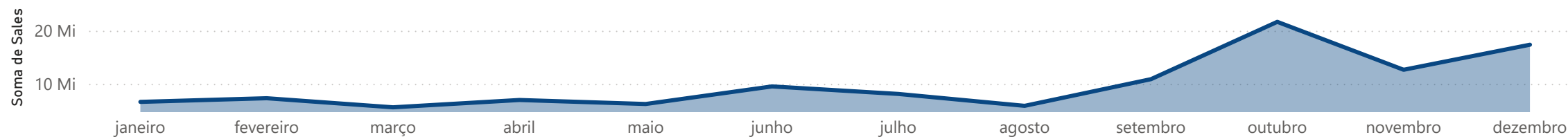
9,21 Mi

Soma de Discounts

101,83 Mi

Soma de COGS

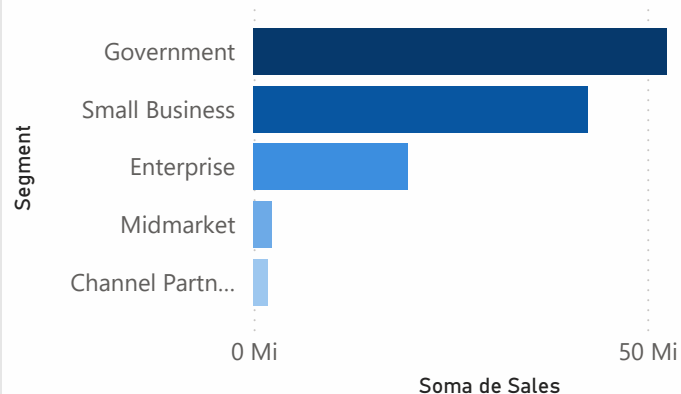
### Soma de Sales por Mês



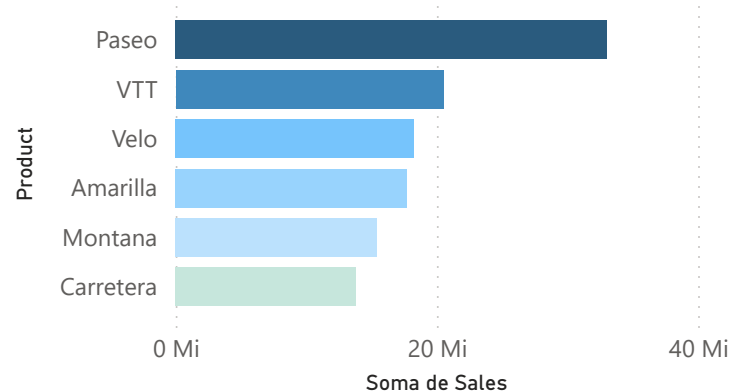
### Sales x Segment

Bar Chart

Pie Chart




### Sales x Produto



### Sales x Country

Tremap...

Map Chart





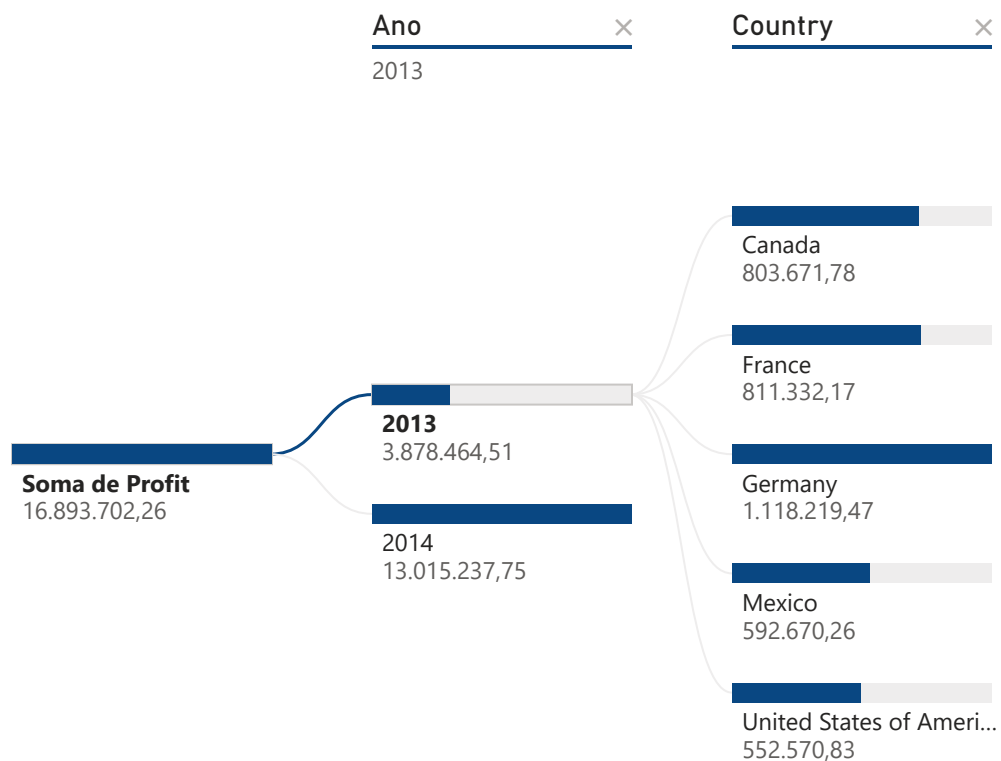
## Formação Power BI Analyst

Desafio de Projeto da DIO

# Report de Lucro Detalhado

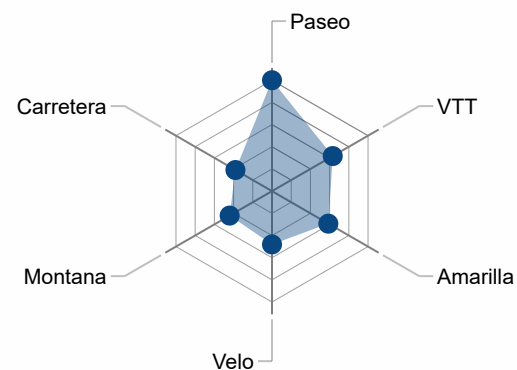
2013

2014




## Soma de Profit por Product

Axis ● Soma de Profit



## Soma de Profit por Segment



## Soma de Profit por Trimestre

● Aumentar ● Diminuir ● Total

