



# Relatório Empresa Fictícia

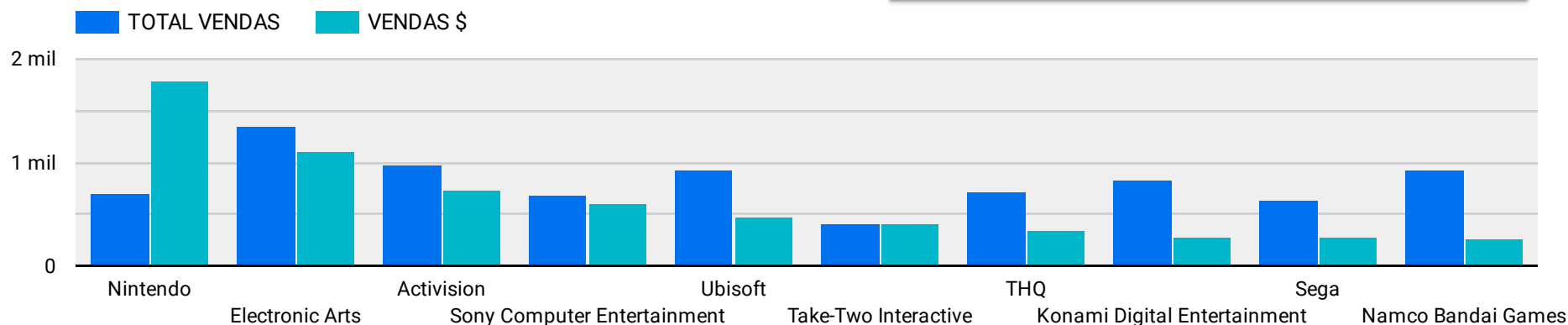
## VENDAS

\$8.920,44

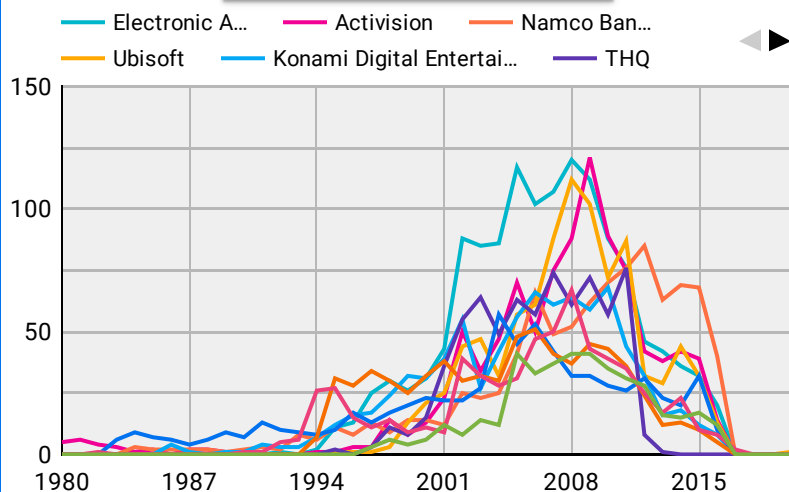
## TOTAL VENDAS

16.598

## Total Vendas/Vendas(\$) por Editora



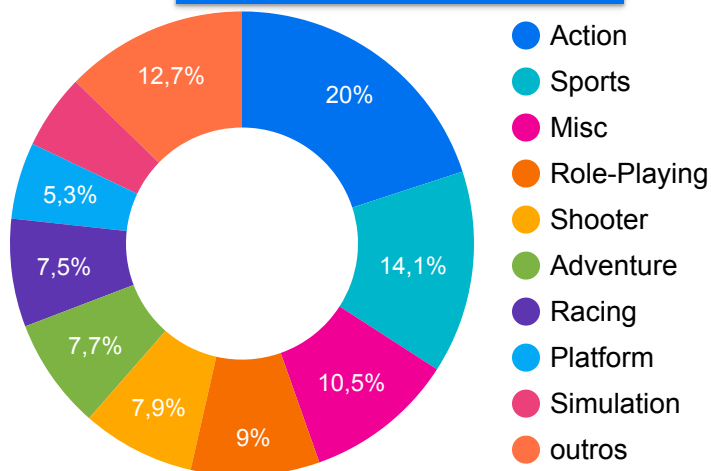
## Vendas Anuais



## 20 principais – Editora / Total Vendas

Ano	Electroni...	Activision	Namco ...	Ubisoft	Konami ...	THQ	Nintendo
2009	112	121	62	102	59	72	32
2008	120	88	52	112	64	61	32
2010	88	89	70	72	68	57	28
2007	107	75	49	88	61	74	42
2011	76	75	76	87	44	76	26
2006	102	50	66	61	66	57	53
2005	117	70	41	57	56	63	45
Total geral	1.351	975	932	921	832	715	703

## Gêneros Populares



## Nomes - Editora / Vendas Região

Nome	Editora	Vendas NA	Vendas JP	Vendas EU	Outras Vendas
Wii Sports	Nintendo	41,49	3,77	29,02	8,46
Super Mario Bros.	Nintendo	32,48	6,96	4,88	0,99
Duck Hunt	Nintendo	26,93	0,28	0,63	0,47
Tetris	Nintendo	26,17	6,03	2,95	0,69
Grand Theft Auto V	Take-Two Interact...	23,46	1,39	23,04	8,03
Call of Duty: Black ...	Activision	17,59	0,59	9,5	3,36
Super Mario World	Nintendo	15,99	4,49	4,86	0,75
Total geral		4.392,95	1.291,02	2.434,13	797,75