

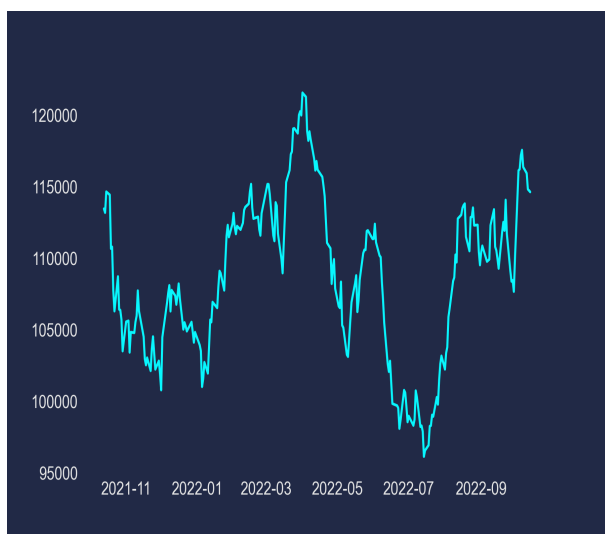
Market Report - 05/09/2024

1.1 Fechamento do mercado

Ibovespa	1.95%
S&P500	-0.65%
Dólar	2.11%

1.2 Gráficos Ibovespa, S&P500 e Dólar

Ibovespa

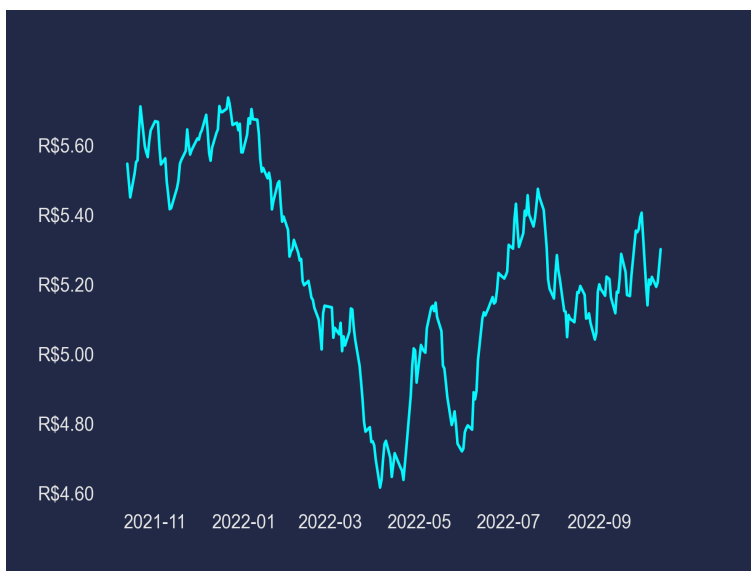


S&P500



Market Report - 05/09/2024

Dólar



1.3 Rentabilidade mês a mês

	Jan	Fev	Mar	Abr	Mai	Jun	Jul	Ago	Set	Out	Nov	Dez
Ibov	0.09%	0.42%	0.07%	0.07%	0.9%	0.9%	0.05%	0.5%	0.46%	0.2%	0.95%	0.98%
S&P500	0.8%	0.55%	0.03%	0.52%	0.27%	0.86%	0.57%	0.8%	0.31%	0.05%	0.74%	0.35%
Dólar	0.73%	0.81%	0.14%	0.32%	0.06%	0.84%	0.68%	0.39%	0.99%	0.66%	0.06%	0.8%

1.4 Rentabilidade no ano

Ibovespa	20.25%
S&P500	-15.65%
Dólar	10.14%

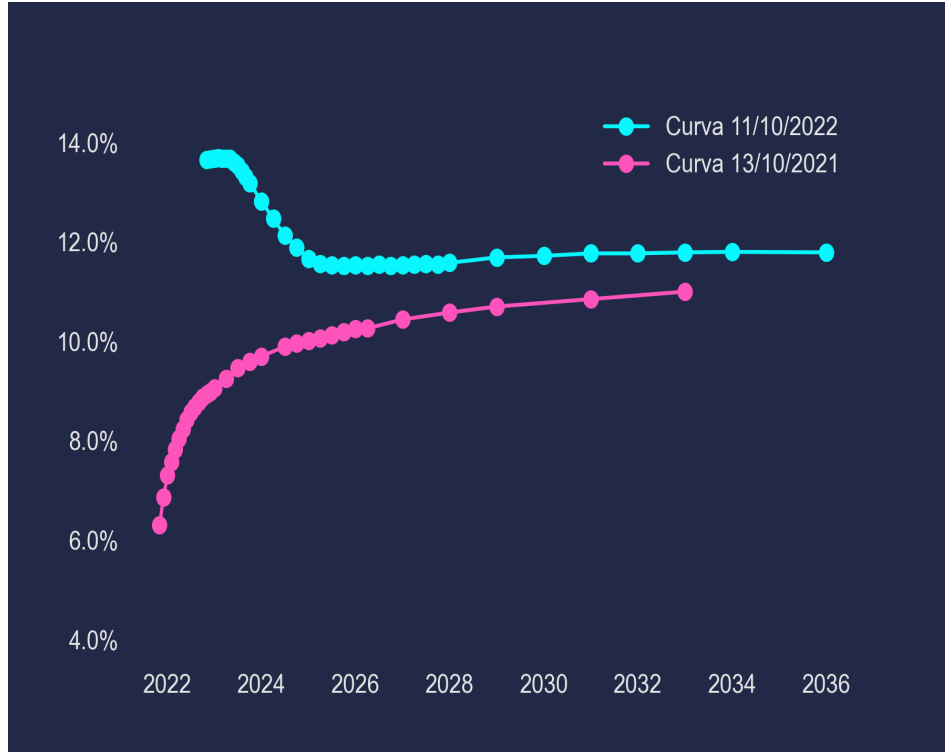
Market Report - 05/09/2024

1.5 Volatilidade 12M

Ibovespa	25%
S&P500	30%
Dólar	10%

2 - Dados econômicos

2.1 Curva de juros



Market Report - 05/09/2024

2.2 Inflação



2.3 Selic

