

Net Profit

\$3.83M

Most Demanded Product

1992 Ferrari 360 Spider red

Order Year

2003

2004

2005

Top 10 Products

productName

1992 Ferrari 360 Spid...

2001 Ferrari Enzo

1952 Alpine Renault ...

2003 Harley-Davidso...

1968 Ford Mustang

1969 Ford Falcon

1980s Black Hawk He...

1998 Chrysler Plymo...

1917 Grand Touring S...

2002 Suzuki XREO

\$276.84K

\$190.76K

\$190.02K

\$170.69K

\$161.53K

\$152.54K

\$144.96K

\$142.53K

\$140.54K

\$135.77K

\$0.0M

\$0.1M

\$0.2M

\$0.3M

Sum of Sales

Sum of Sales by productLine

Classic Cars

Vintage Cars

Motorcycles

Trucks and Buses

Planes

Ships

Trains

Classic Cars 40.13%

Vintage Cars 18.72%

Motorcycles 11.68%

Trucks a... 10.66%

Planes 9.94%

Ships 6.91%

Trains 1.96%

Total Orders

106K

Month Name

December

November

October

September

August

July

June

May

April

March

February

January

Count of customerNumber by country

NORTH AMERICA

SOUTH AMERICA

AFRICA

EUROPE

ASIA

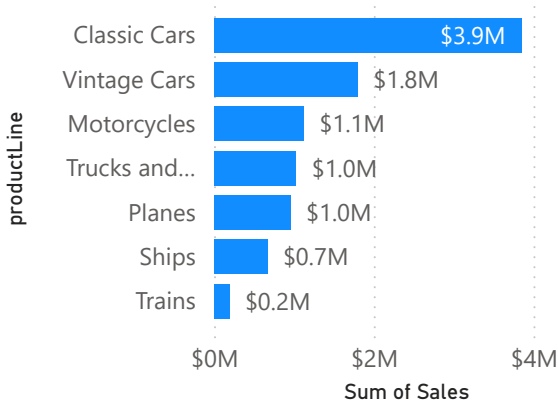
AUSTRALIA

Atlantic Ocean

Indian Ocean

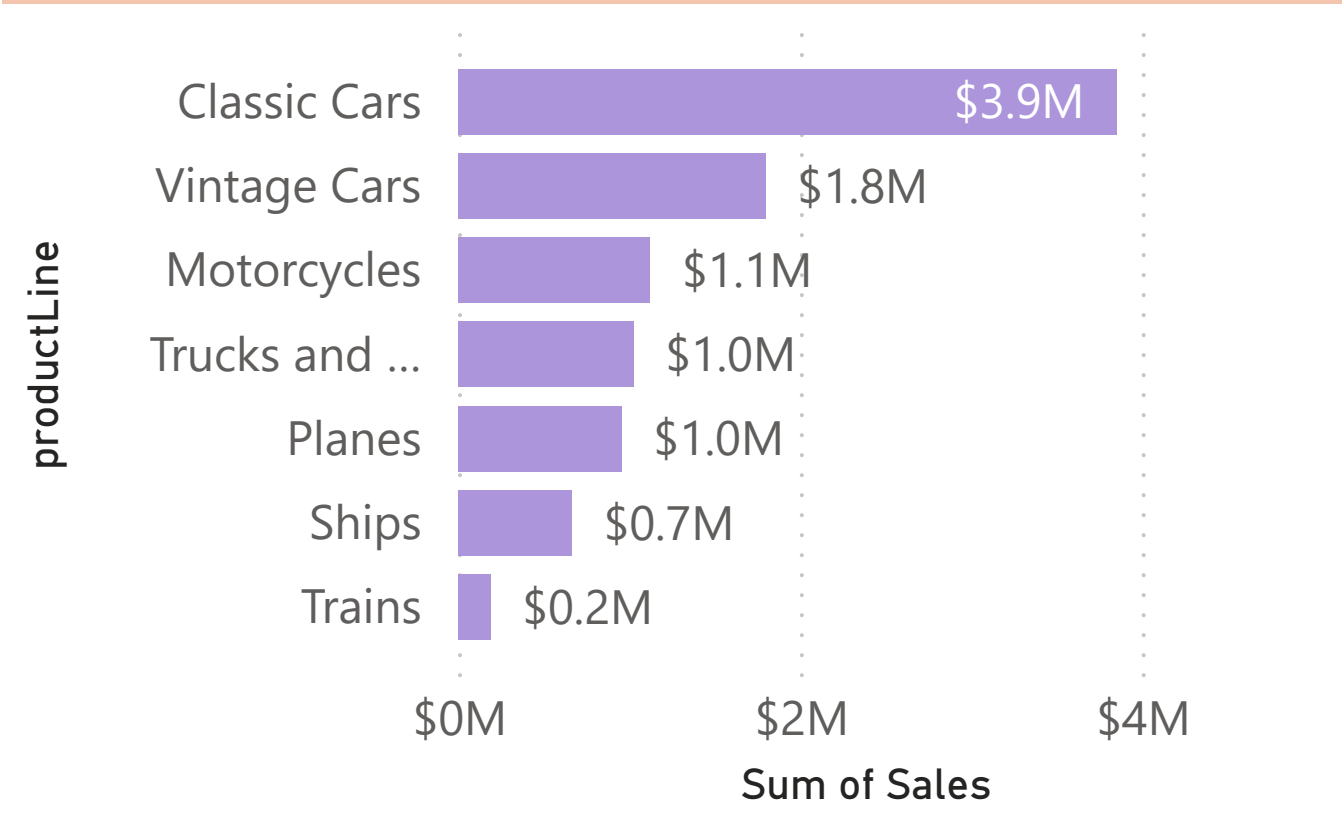
productLine	Sum of quantityOrdered	Sum of Sales	Sum of profit
Trains	2818	\$188,532.92	\$65,341.02
Ships	8532	\$663,998.34	\$261,289.47
Planes	11872	\$954,637.54	\$365,960.71
Trucks and Buses	11001	\$1,024,113.57	\$400,553.22
Motorcycles	12778	\$1,121,426.12	\$469,255.30
Vintage Cars	22933	\$1,797,559.63	\$737,268.33
Classic Cars	35582	\$3,853,922.49	\$1,526,212.20
Total	105516	\$9,604,190.61	\$3,825,880.25

# Sum of Sales by productLine

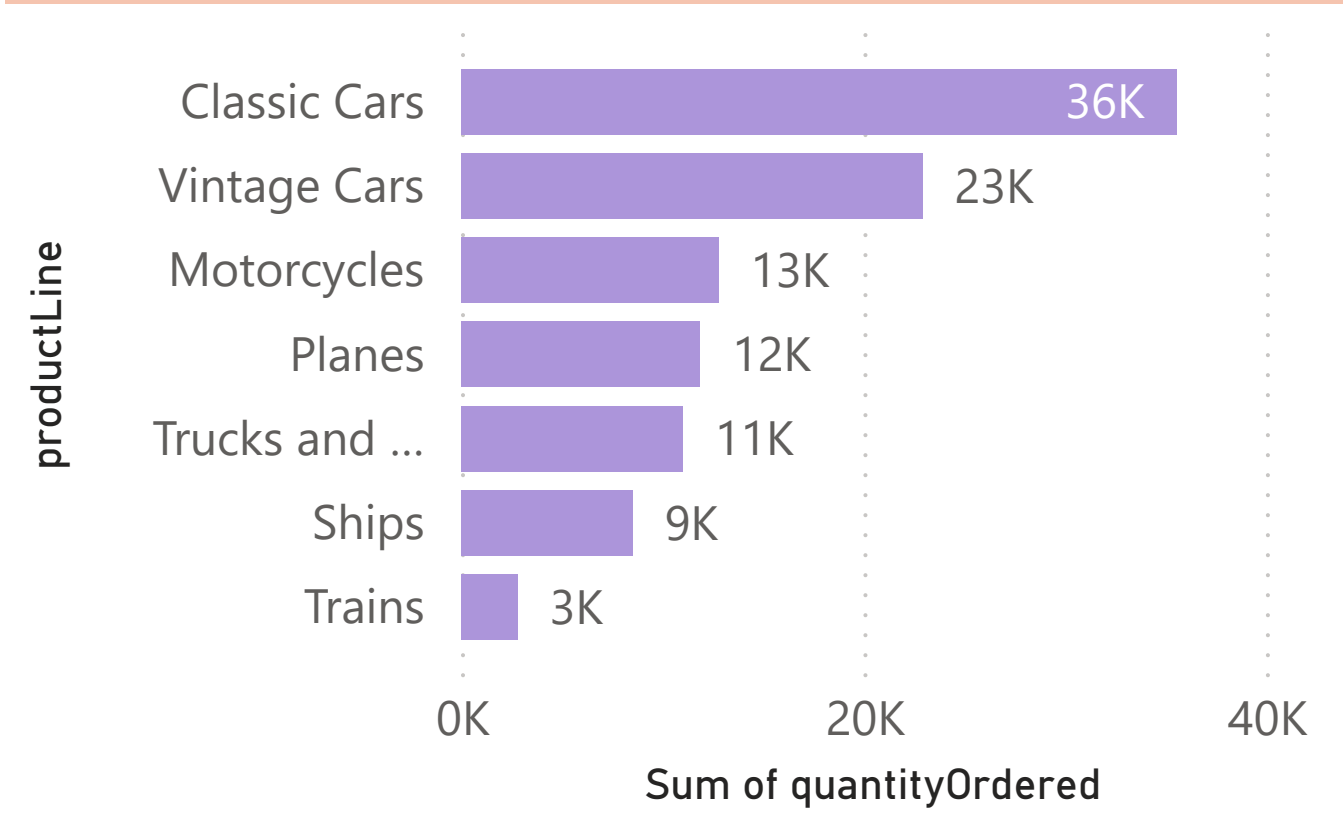




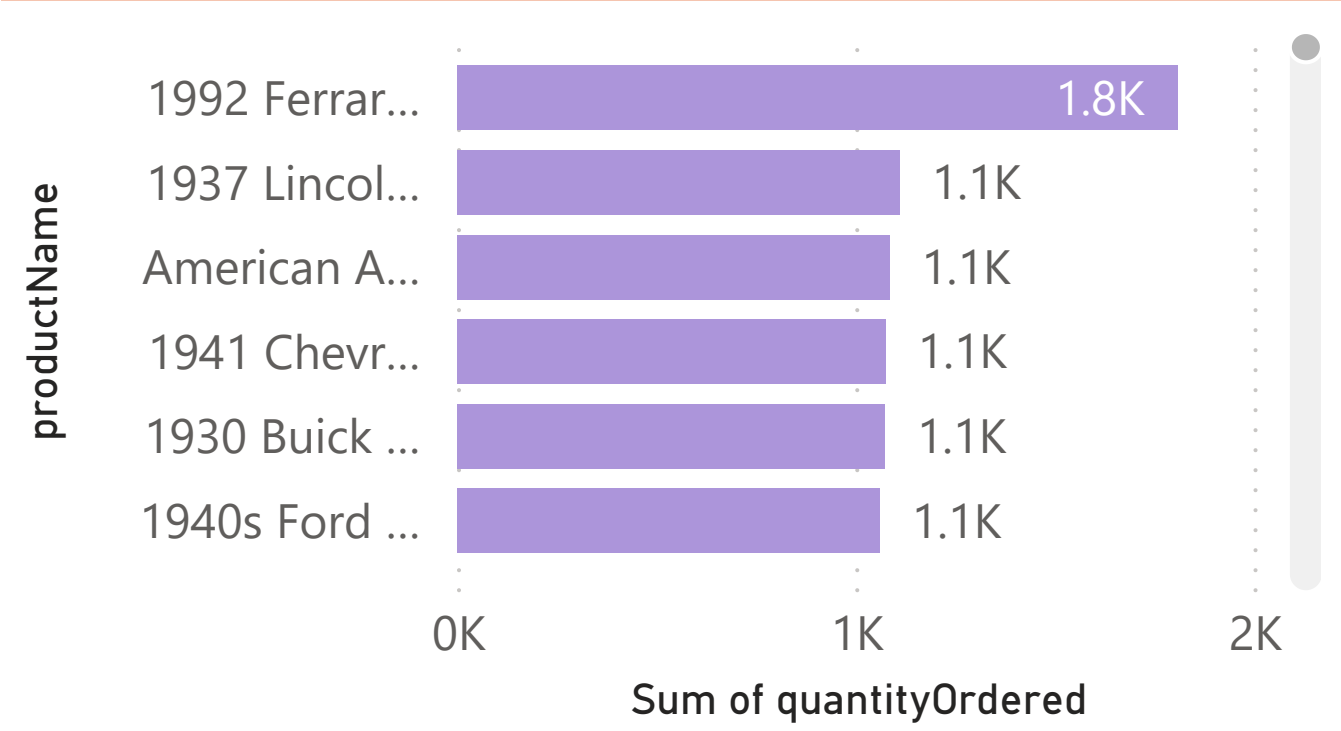
### Sum of Sales by productLine



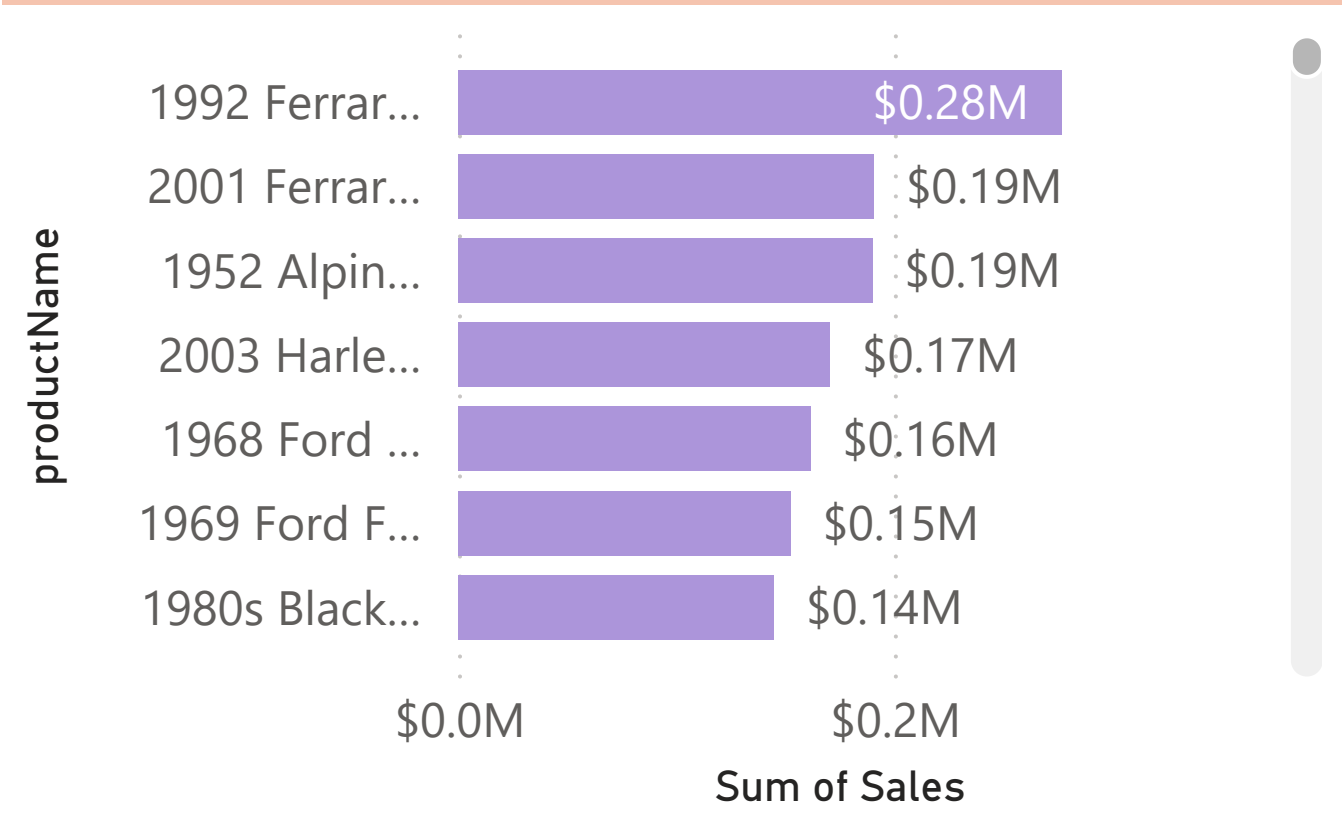
### Sum of quantityOrdered by productLine



### Sum of quantityOrdered by productName



### Sum of Sales by productName



### Sum of Sales by order\_year

