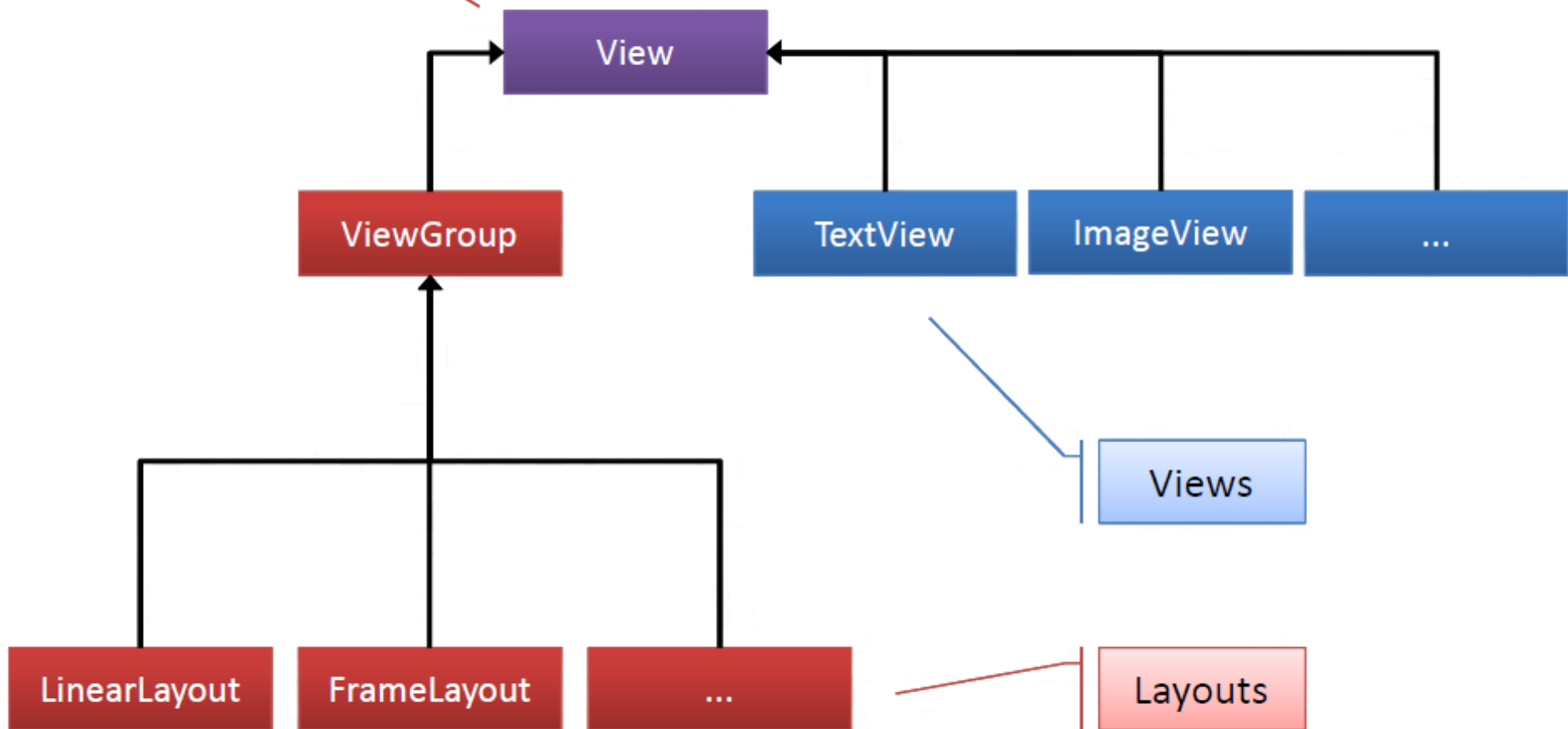
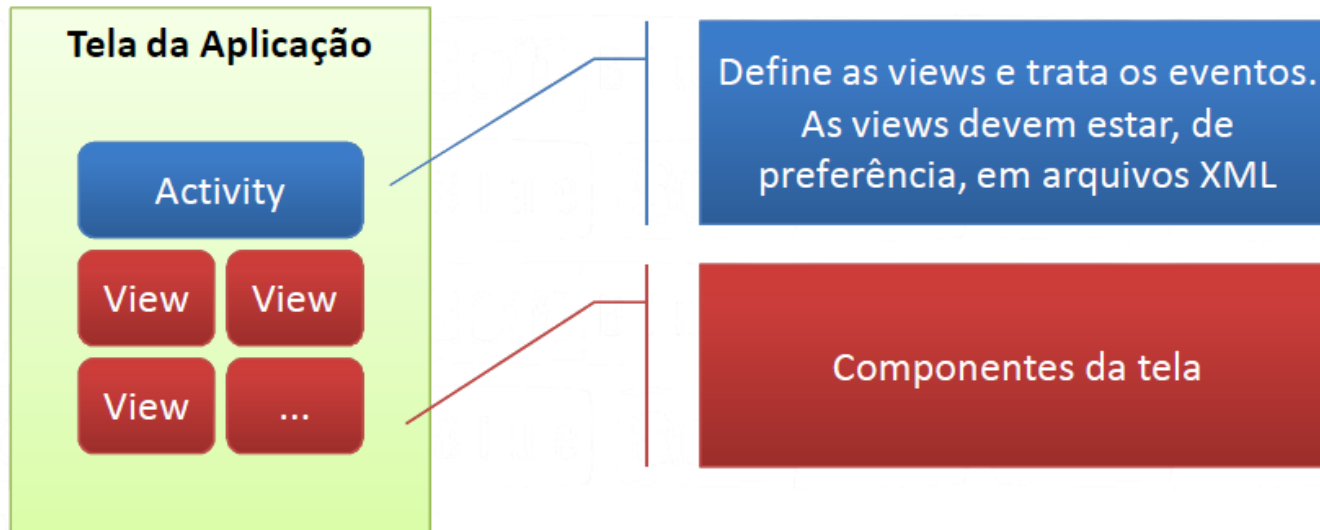


Layout Android

Layouts
são views



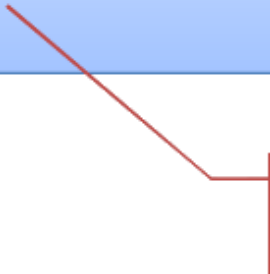
Activities e Views



Views via Programação

MyActivity.java

```
public void onCreate(Bundle savedInstanceState) {  
    super.onCreate(savedInstanceState);  
  
    TextView t = new TextView(this);  
    t.setText("Minha Primeira View");  
    setContentView(t);  
}
```




As views são criadas no código

Views via Declaração

/res/layout/main.xml

```
...  
<TextView  
    android:text="Minha Primeira View"  
    android:layout_width="match_parent"  
    android:layout_height="wrap_content"  
>  
...
```



As views são declaradas no XML

MyActivity.java

```
public void onCreate(Bundle savedInstanceState) {  
    super.onCreate(savedInstanceState);  
    setContentView(R.layout.main);  
}
```

Lendo Views do XML

/res/layout/main.xml

```
...  
<TextView  
    android:id="@+id/texto"  
    android:layout_width="match_parent"  
    android:layout_height="wrap_content"  
>  
...
```

Criação de um ID
para a view

MyActivity.java

```
public void onCreate(Bundle savedInstanceState) {  
    super.onCreate(savedInstanceState);  
  
    setContentView(R.layout.main);  
    TextView t = (TextView) findViewById(R.id.texto);  
    t.setText("Minha Primeira View 2");  
}
```

Leitura do XML