



Create your chatbot in less than 30min with Recast.AI

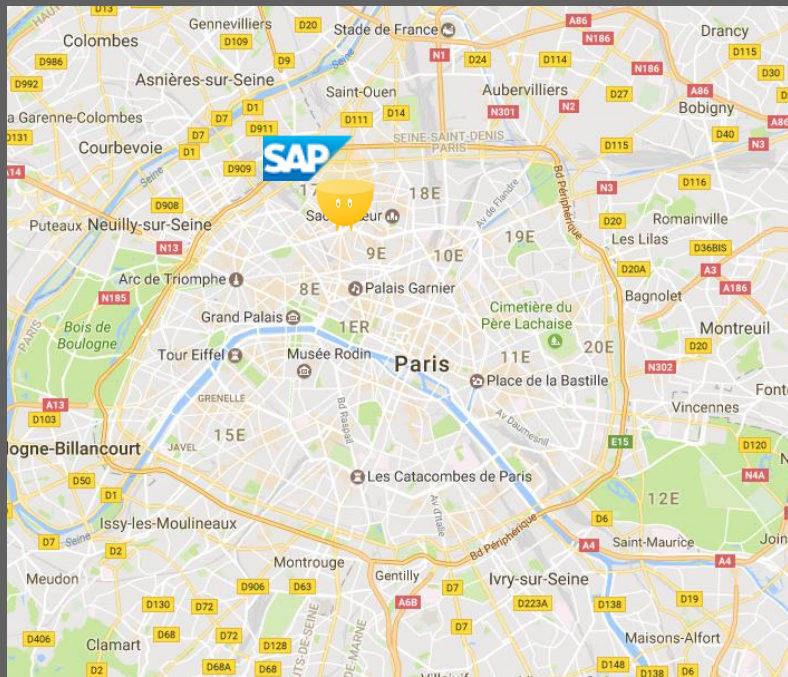
Agenda

1. Who and what is Recast?
2. How a chatbot works?
3. Explore the Recast platform
4. Code walkthrough
5. QA

Recast, Re-what?



Who and what is Recast?



17th district, Paris

March 2016: Launch
Xavier Niel is one of the investor

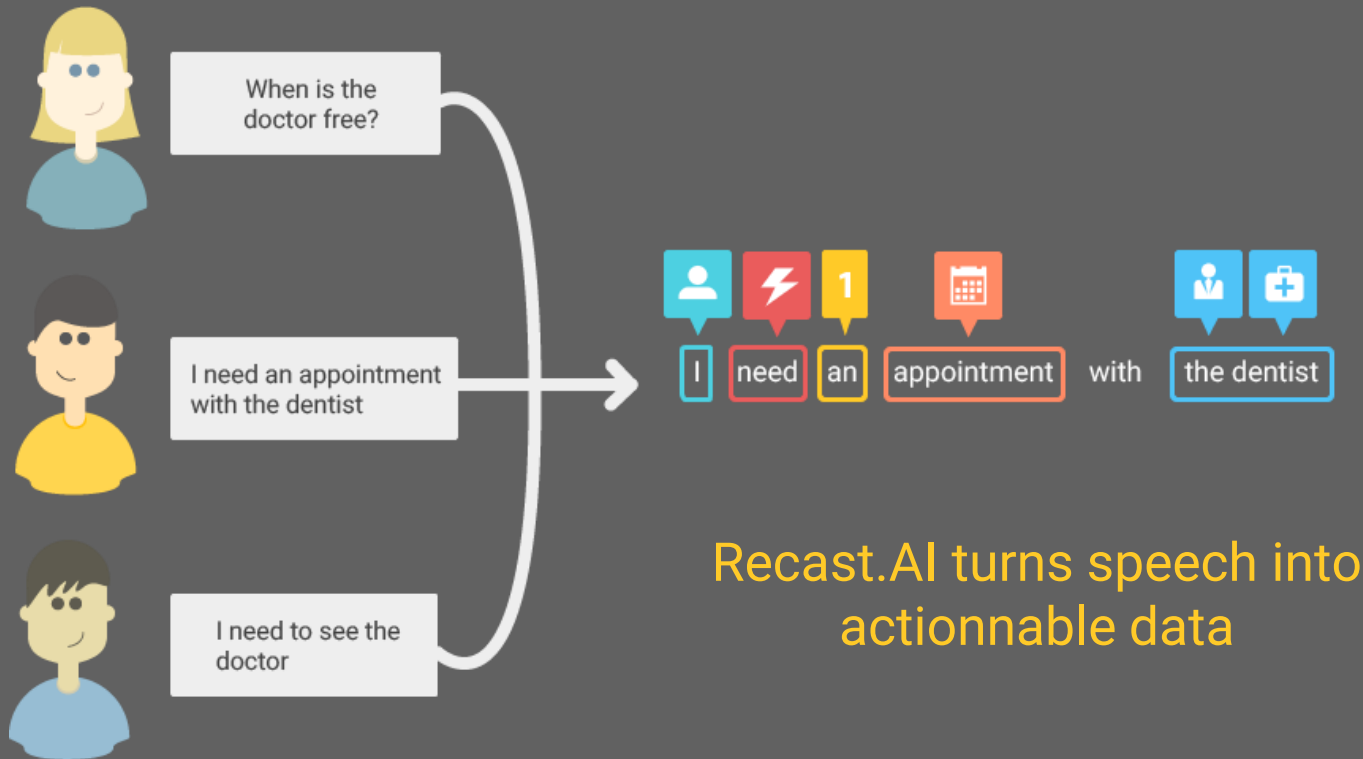
June 2016: 1 000 000 €

Today: 10 employees

Uh, how a chatbot works?



What is the solution Recast.AI offers?



Explore the Recast platform.

A powerful language technology

use only 20 sentences to setup your bot or import your own datasets

● I live in Waterloo, Canada.

● Set my location as Waterloo, Ontario, Canada.

● Could you set my preferences to San Francisco, Calif ?

● Change my location to Berlin, Germany.

get the core info of your inputs enriched

I want to fly from **Florence** to **Paris** at **9 am Sunday**

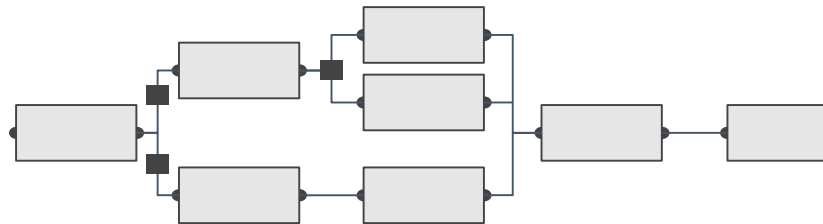
LOCATION

We give you GPS coordinates
with an universal location

DATETIME

We give you a specific datetime
"Sunday, 09 October 2016"


Modelise a conversation in 15 mins



Code walkthrough.



Resources to start

1. Create an account on <https://recast.ai/login>
2. Clone the repo on <http://github.com/joeybronner/recast-sncf-chatbot>
3. Change the bot token in *server.js* file
4. Change the *useProxy* in *server.js* if  network
 - > cd to repo
 - > bower install && npm install
 - > node server.js
5. Have fun!

QA?



Thank you!