



BACK

Kitchen Remodel

- SETUP
- SELECTION
- VALIDATE

PRODUCTS

▼ Cabinetry

Cabinets - EA

Tax type: Use Tax Incurred

—

14.00

+

ACTIONS ...

\$12,706–\$17,078

Stock cabinetry in Shaker door style in limited finishes with plywood construction

+ ADD PRODUCTS

\$17,078–\$23,909

Semi-custom cabinetry in recessed door style in paint or upgraded wood specie with premium finishes

+ ADD PRODUCTS

\$23,909–\$28,008

Semi-custom cabinetry unlimited door styles in furniture grade /exotic wood specie with unlimited finishes

+ ADD PRODUCTS

\$17,080–\$23,910

Pantry Cabinet - EA

Tax type: Use Tax Incurred

—

0.00

+

ACTIONS ...

\$1,698–\$1,924

Semi-custom cabinetry in Shaker door style in maple wood specie with standard finishes. Based on 18" width.

+ ADD PRODUCTS

\$1,926–\$2,264

Semi-custom - Custom cabinetry in Shaker door style in maple wood specie with standard finishes. Based on 18" width.

+ ADD PRODUCTS

\$2,265–\$2,717

Full customized cabinetry in Shaker door style in maple wood specie with standard finishes. Based on 18" width.

+ ADD PRODUCTS

—

Appliance Panels

—

0.00

+

ACTIONS ...

\$463–\$648

Dishwasher Cabinet Panel

+ ADD PRODUCTS

\$925–\$1,295

Two-piece Refrigerator Panel Set

+ ADD PRODUCTS

\$1,295–\$1,665

Five Piece Refrigerator Panel Set

+ ADD PRODUCTS


—

Coating Shelves

\$309–\$370

\$398–\$435


\$435–\$490



<div><div><div>−</div><div>0.00</div><div>+</div></div><div>ACTIONS ...</div></div>	24" - 36" Floating Shelf, 3" Thick		36"- 60" Floating Shelf, 3" Thick		60" - 96" Floating Shelf, 3" Thick		
	+ ADD PRODUCTS		+ ADD PRODUCTS		+ ADD PRODUCTS		
	Custom Hood- EA <div>🚩</div>		\$1,110–\$1,850 <div></div>		\$2,590–\$6,475 <div></div>		
	Metal hood with basic styling and limited sizes and options		Custom wood hood in a variety of sizes and options		Custom wood hood in a variety of sizes and options. May also include liner and power pack.		
<div><div><div>−</div><div>0.00</div><div>+</div></div><div>ACTIONS ...</div></div>	+ ADD PRODUCTS		+ ADD PRODUCTS		+ ADD PRODUCTS		
	Glass Doors- EA <div>🚩</div>		\$74–\$120 <div></div>		\$120–\$167 <div></div>		
	Clear glass option either factory provided and installed or locally sourced.		Colored, tinted, frosted, or etched decorative glass either factory provided and installed or locally sourced.		Seedy, reeded or antique patterned glass either factory provided and installed or locally sourced		
	+ ADD PRODUCTS		+ ADD PRODUCTS		+ ADD PRODUCTS		
<div><div><div>−</div><div>0.00</div><div>+</div></div><div>ACTIONS ...</div></div>	+ ADD PRODUCTS		+ ADD PRODUCTS		+ ADD PRODUCTS		
	Closets - LF <div>🚩</div>		\$131–\$222 <div></div>		\$858–\$1,288 <div></div>		
	Standard white ventilated wire shelf and rod		Standard white melamine material installed on a hanging rail. Includes one tower of adjustable shelves		Custom wood closet in maple with standard finishes. Parts consists of a combination of shaker style doors, open shelves, drawers and hanging rods		
	+ ADD PRODUCTS		+ ADD PRODUCTS		+ ADD PRODUCTS		
ADD SUBSECTION +							
▼ Accessories							
<div><div><div>−</div><div>0.00</div><div>+</div></div><div>ACTIONS ...</div></div>	Cutlery Divider - EA <div>🚩</div>		\$340–\$439 <div></div>		\$340–\$439 <div></div>		
	Tax type: Use Tax Incurred		In-drawer cutlery divider		In-drawer cutlery divider		
	+ ADD PRODUCTS		+ ADD PRODUCTS		+ ADD PRODUCTS		
<div><div><div>−</div><div>0.00</div><div>+</div></div><div>ACTIONS ...</div></div>	Knife organizer- EA <div>🚩</div>		\$137–\$195 <div></div>		\$137–\$195 <div></div>		
	Tax type: Use Tax Incurred		Drawer Knife organizer		Drawer Knife organizer		
	+ ADD PRODUCTS		+ ADD PRODUCTS		+ ADD PRODUCTS		



<div><div><div>−</div><div>0.00</div><div>+</div></div><div><div>←</div><div>BACK</div></div></div> <div>ACTIONS ...</div>	<div>+ ADD PRODUCTS</div>	<div>+ ADD PRODUCTS</div>	<div>+ ADD PRODUCTS</div>	
<div>Spice Tray - EA</div> <div>Tax type: Use Tax Incurred</div>	<div>\$107-\$127</div> <div></div>	<div>\$107-\$127</div> <div></div>	<div>\$107-\$127</div> <div></div>	<div>—</div>
<div><div><div>−</div><div>0.00</div><div>+</div></div><div>ACTIONS ...</div></div>	<div>+ ADD PRODUCTS</div>	<div>+ ADD PRODUCTS</div>	<div>+ ADD PRODUCTS</div>	
<div>Vertical pan divider - EA</div>	<div>\$43-\$111</div> <div>wire tray divider</div>	<div>\$111-\$148</div> <div>wood tray divider</div>	<div>\$148-\$370</div> <div>installed cabinet partitions</div>	<div>—</div>
<div><div><div>−</div><div>0.00</div><div>+</div></div><div>ACTIONS ...</div></div>	<div>+ ADD PRODUCTS</div>	<div>+ ADD PRODUCTS</div>	<div>+ ADD PRODUCTS</div>	
<div>Drop in Peg Board Organizer-Drawer - EA</div>	<div>\$148-\$278</div> <div></div>	<div>\$148-\$278</div> <div></div>	<div>\$148-\$278</div> <div></div>	<div>—</div>
<div><div><div>−</div><div>0.00</div><div>+</div></div><div>ACTIONS ...</div></div>	<div>+ ADD PRODUCTS</div>	<div>+ ADD PRODUCTS</div>	<div>+ ADD PRODUCTS</div>	
<div>Cabinet Accessory Package</div>	<div>\$444-\$555</div> <div>Includes 2-3 drawer or storage organizers</div>	<div>\$601-\$879</div> <div>Includes 3-5 drawer or storage organizers</div>	<div>\$925-\$1,249</div> <div>Includes 5-8 drawer or storage organizers</div>	<div>\$610-\$880</div>
<div><div><div>−</div><div>1.00</div><div>+</div></div><div>ACTIONS ...</div></div>	<div>+ ADD PRODUCTS</div>	<div>+ ADD PRODUCTS</div>	<div>+ ADD PRODUCTS</div>	
<div>ADD SUBSECTION +</div>				
<div>▼ Hardware</div>				
<div><div><div></div><div>Decorative Hardware - EA</div></div></div>	<div>\$241-\$333</div> <div>standard size pull in chrome or brushed satin nickel</div>	<div>\$333-\$833</div> <div>multi size pulls in a variety of finishes</div>	<div>\$853-\$1,665</div> <div>Pulls in a variety of styles and finishes</div>	<div>\$3</div>

<div><div><div>−</div><div>30.00</div><div>+</div></div><div><div>←</div><div>BACK</div></div></div> <div>ACTIONS ...</div>	<div><div>+</div><div>ADD PRODUCTS</div></div>	<div><div>+</div><div>ADD PRODUCTS</div></div>	<div><div>+</div><div>ADD PRODUCTS</div></div>	
<div>Appliance Pulls<div>🚩</div></div> <div><div><div>−</div><div>0.00</div><div>+</div></div><div>ACTIONS ...</div></div>	<div><div>\$120–\$130</div><div>12" Appliance Pull in standard color</div><div></div></div> <div><div>+</div><div>ADD PRODUCTS</div></div>	<div><div>\$139–\$157</div><div>18" Appliance Pull in standard color</div><div></div></div> <div><div>+</div><div>ADD PRODUCTS</div></div>	<div><div>\$231–\$333</div><div>21"-30" Appliance Pull in standard color</div><div></div></div> <div><div>+</div><div>ADD PRODUCTS</div></div>	<div>—</div>
<div>ADD SUBSECTION +</div>				
<div>▼ Countertops</div>				
<div>Countertop - SF<div>🚩</div></div> <div><div><div>−</div><div>47.40</div><div>+</div></div><div>ACTIONS ...</div></div>	<div><div>\$3,285–\$4,015</div><div>Postform high pressure laminate countertops in a variety of standard colors and patterns. Includes mitres, endcaps, splashes, and installation</div><div></div></div> <div><div>+</div><div>ADD PRODUCTS</div></div>	<div><div>\$4,964–\$6,570</div><div>Solid Surface or entry level Quartz and Natural Stone. 3cm thickness with eased front edge and no backsplash. Includes templating, fabrication and installation.</div><div></div></div> <div><div>+</div><div>ADD PRODUCTS</div></div>	<div><div>\$6,424–\$10,949</div><div>Premium Quartz material or Sintered Surface material. 2 cm -3cm thickness with eased front edge and no backsplash. Includes templating, fabrication and installation.</div><div>✔</div></div> <div><div>+</div><div>ADD PRODUCTS</div></div>	<div>\$6,430–\$10,950</div>
<div>Front Edge Upgrade - LF<div>🚩</div></div> <div><div><div>−</div><div>0.00</div><div>+</div></div><div>ACTIONS ...</div></div>	<div><div>\$2–\$23</div><div>Add for front edge enhancement: self edge, bevel edge or unfinished wood</div><div></div></div> <div><div>+</div><div>ADD PRODUCTS</div></div>	<div><div>\$23–\$43</div><div>Add for upgraded front edge profile: waterfall, double radius, bevel, etc.</div><div></div></div> <div><div>+</div><div>ADD PRODUCTS</div></div>	<div><div>\$43–\$56</div><div>Add for upgraded front edge profile: Ogee or equal</div><div></div></div> <div><div>+</div><div>ADD PRODUCTS</div></div>	<div>—</div>
<div>Backsplash - SF<div>🚩</div></div> <div><div><div>−</div><div>0.00</div><div>+</div></div><div>ACTIONS ...</div></div>	<div><div>—</div><div>Included w Top</div><div></div></div> <div><div>+</div><div>ADD PRODUCTS</div></div>	<div><div>\$105–\$139</div><div>Solid Surface or entry level Quartz and Natural Stone. 3cm thickness with eased front edge and no backsplash. Includes templating, fabrication and installation.</div><div></div></div> <div><div>+</div><div>ADD PRODUCTS</div></div>	<div><div>\$136–\$231</div><div>Premium Quartz material or Sintered Surface material. 2 cm -3cm thickness with eased front edge and no backsplash. Includes templating, fabrication and installation.</div><div></div></div> <div><div>+</div><div>ADD PRODUCTS</div></div>	<div>—</div>
<div>Cut-Outs - EA<div>🚩</div></div> <div><div><div></div><div>1.00</div><div>+</div></div></div>	<div><div>—</div><div>Included with laminate tops</div><div></div></div> <div><div>+</div><div>ADD PRODUCTS</div></div>	<div><div>\$268</div><div>Per cutout</div><div>✔</div></div>	<div><div>\$268</div><div>Per cutout</div><div></div></div>	<div><div>\$270</div><div></div></div>

ACTIONS ...		+ ADD PRODUCTS		+ ADD PRODUCTS		+ ADD PRODUCTS	
← BACK							
Shape Charge - EA		\$157-\$278		\$278-\$555		\$555-\$925	
<div><div>−</div><div>0.00</div><div>+</div></div>							
ACTIONS ...		+ ADD PRODUCTS		+ ADD PRODUCTS		+ ADD PRODUCTS	
Countertop Removal (Material Only Project)		\$370-\$463		\$463-\$555		\$555-\$694	
		Disconnect sink and faucet. Remove laminate tops in a maximum 10' x 12' kitchen		Disconnect sink and faucet. Remove solid surface or stone tops in a maximum 10' x 12' kitchen		Disconnect sink and faucet. Remove solid surface or stone tops in a maximum 12' x 14' kitchen	
<div><div>−</div><div>0.00</div><div>+</div></div>							
ACTIONS ...		+ ADD PRODUCTS		+ ADD PRODUCTS		+ ADD PRODUCTS	
ADD SUBSECTION +							
▼ Backsplash							
Glass and Deco - SF		\$20		\$36		\$57	
Tax type: Use Tax Incurred		Standard Mosaic		Glass Mosaic		Premium Mosaic	
<div><div>−</div><div>0.00</div><div>+</div></div>							
ACTIONS ...		+ ADD PRODUCTS		+ ADD PRODUCTS		+ ADD PRODUCTS	



▼ Collapse all	PREMIER	DESIGNER	LUXURY	INVESTMENT
	\$41,310-\$51,960	\$59,780-\$78,700	\$86,870-\$125,450	\$53,540-\$74,530
Wall Grout	\$70-\$80			
1.00 +				

<div>ACTIONS ...</div> <div>← BACK</div> <div>ADD SUBSECTION +</div> <div>▼ Plumbing Fixtures</div>	<div>\$65-\$74</div> <div>1- 10 # bag of Tec Power Grout Coverage up to 50 sq/ft with</div> <div>+ ADD PRODUCTS</div>				<div>\$120-\$130</div> <div>1- 25 # bag of Tec Power Grout Coverage up to 125 sq/ft w/</div> <div>+ ADD PRODUCTS</div>				<div>\$268-\$296</div> <div>3-Gal kit of Epoxy grout, coverage of up to 60 sq.ft with 1/8"</div> <div>+ ADD PRODUCTS</div>							
	<div>Workstation</div> <div>0.00</div> <div>ACTIONS ...</div>				<div>\$723-\$881</div> <div>Ruvati or similar undermount or similar with 1-2 components</div> <div>+ ADD PRODUCTS</div>				<div>\$2,644-\$3,961</div> <div>Kohler Kallista 45" Workstation or similar with 3 components</div> <div>+ ADD PRODUCTS</div>				<div>\$5,610-\$6,545</div> <div>5' Galley WorkStation w/ 9 components</div> <div>+ ADD PRODUCTS</div>			
	<div>Kitchen Sink - EA</div> <div>0.00</div> <div>ACTIONS ...</div>				<div>\$278-\$555</div> <div>Drop-in SS self rim sink, single or double bowl with basket strainers included</div> <div>+ ADD PRODUCTS</div>				<div>\$555-\$1,110</div> <div>Undermount sink, single or double bowl, in a variety of materials with basket strainers included</div> <div>+ ADD PRODUCTS</div>				<div>\$1,110-\$3,700</div> <div>Farmhouse style apron front sink, single or double bowl with basket strainers included. Or specialty workstation.</div> <div>+ ADD PRODUCTS</div>			
<div>Prep Sink - EA</div> <div>0.00</div> <div>ACTIONS ...</div>				<div>\$416-\$555</div> <div>Stainless Steel 12"-13" undermount sink</div> <div>+ ADD PRODUCTS</div>				<div>\$555-\$1,480</div> <div>Stainless Steel 13-17" undermount sink</div> <div>+ ADD PRODUCTS</div>				<div>\$2,590-\$2,960</div> <div>The Galley Bar Station or similar Premium undermount sink.</div> <div>+ ADD PRODUCTS</div>				
<div>Kitchen Faucet - EA</div> <div>1.00</div> <div>ACTIONS ...</div>				<div>\$324-\$416</div> <div>Single-handle faucet with self-contained ceramic disk valve and side spray. Choice of chrome or brushed nickel finishes</div> <div>+ ADD PRODUCTS</div>				<div>\$416-\$1,295</div> <div>Single-handle pull-down faucet with braided hose and ceramic cartridge. Includes stream or spray mode function. Choice of finishes with voice activated, touch or touchless options.</div> <div>+ ADD PRODUCTS</div>				<div>\$2,590-\$3,700</div> <div>The Galley Tap or similar premium pull out/pull down high arc, or bridge faucet in stainless steel construction in a variety of finishes.</div> <div>+ ADD PRODUCTS</div>				
<div>Secondary Kitchen Faucet - EA</div> <div>Tax type: Use Tax Incurred</div> <div>0.00</div>				<div>\$342-\$439</div> <div>Single-handle faucet with self-contained ceramic disk valve and side spray. Choice of chrome or brushed nickel finishes</div>				<div>\$439-\$1,366</div> <div>Single-handle pull-down faucet with braided hose and ceramic cartridge. Includes stream or spray mode function. Choice of finishes with voice activated, touch or touchless options.</div>				<div>\$2,732-\$3,904</div> <div>The Galley Tap or similar premium pull out/pull down high arc, or bridge faucet in stainless steel construction in a variety of finishes.</div>				



<div>ACTIONS ...</div> <div>← BACK</div>	<div>+ ADD PRODUCTS</div>	<div>+ ADD PRODUCTS</div>	<div>+ ADD PRODUCTS</div>	
<div>Garbage Disposal - EA</div> <div>🚩</div> <div><div>—</div><div>1.00</div><div>+</div></div>	<div>\$167-\$278</div> <div>✓</div> <div>1/2 HP Continuous feed with galvanized steel construction.</div>	<div>\$278-\$370</div> <div>○</div> <div>3/4 HP Continuous feed with stainless steel grind components. Sound seal and multi grind technology.</div>	<div>\$370-\$500</div> <div>○</div> <div>1 HP Continuous feed with stainless steel grind components. Sound seal and multi grind technology with auto reverse grind.</div>	<div>\$170-\$280</div>
<div>ACTIONS ...</div>	<div>+ ADD PRODUCTS</div>	<div>+ ADD PRODUCTS</div>	<div>+ ADD PRODUCTS</div>	
<div>Air Gap</div> <div>Tax type: Use Tax Incurred</div> <div>🚩</div> <div><div>—</div><div>0.00</div><div>+</div></div>	<div>\$98-\$146</div> <div>○</div> <div>Standard finish</div>	<div>\$146-\$195</div> <div>○</div> <div>Upgraded Finish</div>	<div>\$244-\$390</div> <div>○</div> <div>Premium Finish</div>	<div>—</div>
<div>ACTIONS ...</div>	<div>+ ADD PRODUCTS</div>	<div>+ ADD PRODUCTS</div>	<div>+ ADD PRODUCTS</div>	
<div>Air Switch</div> <div>🚩</div> <div><div>—</div><div>0.00</div><div>+</div></div>	<div>\$102-\$120</div> <div>○</div> <div>Countertop air switch kit in standard color</div>	<div>\$120-\$222</div> <div>○</div> <div>Countertop air switch kit in designer finishes</div>	<div>\$463-\$601</div> <div>○</div> <div>The Galley Air Switch</div>	<div>—</div>
<div>ACTIONS ...</div>	<div>+ ADD PRODUCTS</div>	<div>+ ADD PRODUCTS</div>	<div>+ ADD PRODUCTS</div>	
<div>Water Filtration</div> <div>🚩</div> <div><div>—</div><div>0.00</div><div>+</div></div>	<div>\$426-\$481</div> <div>○</div> <div>Under sink, cartridge based water filtration system</div>	<div>\$925-\$1,203</div> <div>○</div> <div>Reverse Osmosis style water filtration system</div>	<div>\$5,550-\$5,735</div> <div>○</div> <div>Zip Tap with ultra purified water, including instant boiling, chilled and sparkling water.</div>	<div>—</div>
<div>ACTIONS ...</div>	<div>+ ADD PRODUCTS</div>	<div>+ ADD PRODUCTS</div>	<div>+ ADD PRODUCTS</div>	
<div>Pot Filler- EA</div> <div>🚩</div> <div><div>—</div><div>0.00</div><div>+</div></div>	<div>—</div> <div>○</div>	<div>\$320-\$960</div> <div>○</div> <div>Single Handle deck mounted pot filler, single hole. Cold water only.</div>	<div>\$2,000-\$3,040</div> <div>○</div> <div>The Galley Ideal Pot Filler Tap or similar.</div>	<div>—</div>
<div>ACTIONS ...</div>	<div>+ ADD PRODUCTS</div>	<div>+ ADD PRODUCTS</div>	<div>+ ADD PRODUCTS</div>	
<div>ADD SUBSECTION +</div>				<div><div></div></div>

Tile - SF

🚩

—

0.00

+

ACTIONS ...

Floor Grout - SF

🚩

Tax type: Use Tax Incurred

—

0.00

+

ACTIONS ...

Luxury Vinyl or Laminate - SF

🚩

Tax type: Use Tax Incurred

—

0.00

+

ACTIONS ...

Hardwood - SF

🚩

Tax type: Use Tax Incurred

—

0.00

+

ACTIONS ...

Transition Strips

🚩

—

0.00

+

ACTIONS ...

Carpet

🚩

\$4-\$9

○

Standard ceramic tile up to 12" x 24" in size

+ ADD PRODUCTS

\$1

○

Standard Cement Base Grout - Standard 1/8" Joint

+ ADD PRODUCTS

\$8-\$9

○

Standard Luxury Vinyl Tile

+ ADD PRODUCTS

\$9-\$10

○

2.25" Oak hardwood- raw, site finished- Material only

+ ADD PRODUCTS

\$48

○

Standard metal in variety of finishes

+ ADD PRODUCTS

\$6-\$7

○

\$9-\$16

○

Upgraded Colors and shapes

+ ADD PRODUCTS

\$1-\$2

○

Polymere Based Grout Standard 1/8" Joint

+ ADD PRODUCTS

\$9-\$11

○

Textured Luxury Vinyl Tile

+ ADD PRODUCTS

\$11-\$14

○

3" site finished maple or pre-finished oak. Material only

+ ADD PRODUCTS

\$67

○

Stained or painted wood

+ ADD PRODUCTS

\$9-\$13

○

\$19-\$67

○

Natural stone tile, specialty designs or oversized tile

+ ADD PRODUCTS

\$3-\$4

○

Epoxy Grout Standard Grout Joint 1/8"

+ ADD PRODUCTS

\$11-\$13

○

Enhance Vinyl Planks

+ ADD PRODUCTS

\$14-\$20

○

Cherry, Hickory or specialty site finished hardwood, or maple pre-finished. Material only

+ ADD PRODUCTS

\$139-\$148

○

Stone or matching luxury vinyl

+ ADD PRODUCTS

\$17-\$22

○

—

—

—

—


—

—

👤

<div><div><div><div><div></div><div>0.00</div><div></div></div><div><div>←</div><div>BACK</div></div><div><div></div><div>+</div></div></div><div>ACTIONS ...</div></div></div>	<div>Polyester or similar in solid colors with a basic carpet pad</div> <div>+ ADD PRODUCTS</div>	<div>Nylon or similar in multi colors with mid grade carpet pad</div> <div>+ ADD PRODUCTS</div>	<div>Patterned or wool carpet with luxury carpet pad</div> <div>+ ADD PRODUCTS</div>	
<div>ADD SUBSECTION +</div>				
<div>▼ Lighting and Venting</div>				
<div><div>Under-Cabinet Lighting</div><div><div><div><div></div><div>14.00</div><div></div></div><div><div></div><div>+</div></div></div><div>ACTIONS ...</div></div></div>	<div><div>\$389-\$777</div><div></div></div> <div>LED tape light without housing and lens or puck lights (each)</div> <div>+ ADD PRODUCTS</div>	<div><div>\$1,295-\$1,554</div><div></div></div> <div>12v or 24v hardwired, single color temperature, dimmable LED tape light that installs with housing and lens cover</div> <div>+ ADD PRODUCTS</div>	<div><div>\$1,554-\$2,072</div><div></div></div> <div>24v, wireless, dimmable control with multi color temperatures and or special housings with lens covers</div> <div>+ ADD PRODUCTS</div>	<div>—</div>
<div><div>In-Cabinet Lighting</div><div><div><div><div></div><div>0.00</div><div></div></div><div><div></div><div>+</div></div></div><div>ACTIONS ...</div></div></div>	<div><div>\$28-\$56</div><div></div></div> <div>LED tape light without housing and lens or puck lights (each)</div> <div>+ ADD PRODUCTS</div>	<div><div>\$93-\$111</div><div></div></div> <div>12v or 24v hardwired, single color temperature, dimmable LED tape light that installs with housing and lens cover</div> <div>+ ADD PRODUCTS</div>	<div><div>\$111-\$148</div><div></div></div> <div>24v, wireless, dimmable control with multi color temperatures and or special housings with lens covers</div> <div>+ ADD PRODUCTS</div>	<div>—</div>
<div><div>Light Fixtures</div><div><div><div><div></div><div>0.00</div><div></div></div><div><div></div><div>+</div></div></div><div>ACTIONS ...</div></div></div>	<div><div>\$130-\$278</div><div></div></div> <div>Basic mini-pendant or similar with glass shade in chrome or brushed nickel finish.</div> <div>+ ADD PRODUCTS</div>	<div><div>\$278-\$648</div><div></div></div> <div>Designer pendant or surface mount fixture with decorative glass shade in stock color.</div> <div>+ ADD PRODUCTS</div>	<div><div>\$648-\$1,110</div><div></div></div> <div>Luxury fixture in a variety of different finishes and sizes.</div> <div>+ ADD PRODUCTS</div>	<div>—</div>
<div><div>Toe Kick Lighting - LF</div><div>Tax type: Use Tax Incurred</div><div><div><div><div></div><div>0.00</div><div></div></div><div><div></div><div>+</div></div></div><div>ACTIONS ...</div></div></div>	<div><div>\$29-\$59</div><div></div></div> <div>LED tape light without housing and lens or puck lights (each)</div> <div>+ ADD PRODUCTS</div>	<div><div>\$98-\$117</div><div></div></div> <div>12v or 24v hardwired, single color temperature, dimmable LED tape light that installs with housing and lens cover</div> <div>+ ADD PRODUCTS</div>	<div><div>\$117-\$156</div><div></div></div> <div>24v, wireless, dimmable control with multi color temperatures and or special housings with lens covers</div> <div>+ ADD PRODUCTS</div>	<div>—</div>
<div>ADD SUBSECTION +</div>				
<div>▼ Freight & Delivery</div>				



<div>Freight & Delivery</div> <div><div><div>←</div><div>1.00</div><div>→</div></div><div>ACTIONS ...</div></div> <div>ADD SUBSECTION +</div>	<div><div>\$555–\$601</div><div>Material freight, warehouse storage and main level jobsite delivery for approximate 10' x10' kitchen.</div></div>	<div><div>\$601–\$1,110</div><div>Material freight, warehouse storage and main level jobsite delivery for approximate 12'x14' kitchen.</div></div>	<div><div>\$1,110–\$1,480</div><div>Material freight, warehouse storage and main level jobsite delivery for kitchen size over 12'x14'. Delivery to multi-story structure.</div></div>	<div><div>\$610–\$1,110</div></div>
	<div>+ ADD PRODUCTS</div>	<div>+ ADD PRODUCTS</div>	<div>+ ADD PRODUCTS</div>	
<div>Appliances</div> <div>Refrigerator- EA</div> <div><div><div>←</div><div>1.00</div><div>→</div></div><div>ACTIONS ...</div></div>	<div><div>\$1,000–\$1,900</div><div>30-33" Top-mount or side-by-side refrigerator</div></div>	<div><div>\$1,950–\$4,500</div><div>36" Counter-depth refrigerator with water dispenser and ice</div></div>	<div><div>\$5,000–\$14,850</div><div>36"-42" Professional style counter depth refrigerator/freezer with internal dispenser</div></div>	<div><div>\$1,950–\$4,500</div></div>
	<div>+ ADD PRODUCTS</div>	<div>+ ADD PRODUCTS</div>	<div>+ ADD PRODUCTS</div>	
<div>Dishwasher- EA</div> <div><div><div>←</div><div>0.00</div><div>→</div></div><div>ACTIONS ...</div></div>	<div><div>\$475–\$800</div><div>Entry level , many with plastic tubs and front controls</div></div>	<div><div>\$805–\$1,100</div><div>Integrated controls, additional cycle options with some panel ready and drawer models</div></div>	<div><div>\$1,105–\$2,800</div><div>Professional series models with 3 racks, additional cycles and features, wifi connectivity</div></div>	<div><div>—</div></div>
	<div>+ ADD PRODUCTS</div>	<div>+ ADD PRODUCTS</div>	<div>+ ADD PRODUCTS</div>	
<div>Range- EA</div> <div><div><div>←</div><div>1.00</div><div>→</div></div><div>ACTIONS ...</div></div>	<div><div>\$500–\$1,200</div><div>30" Free standing gas or electric range with raised rear control panel</div></div>	<div><div>\$1,550–\$3,000</div><div>30" Slide in gas or induction range with added features and front controls</div></div>	<div><div>\$3,500–\$12,080</div><div>30"-48" Professional gas or induction range</div></div>	<div><div>\$1,550–\$3,000</div></div>
	<div>+ ADD PRODUCTS</div>	<div>+ ADD PRODUCTS</div>	<div>+ ADD PRODUCTS</div>	
<div>Range Hoods - EA</div> <div><div><div>←</div><div>0.00</div><div>→</div></div><div>ACTIONS ...</div></div>	<div><div>\$350–\$700</div><div>30"-36" wall hoods, basic features, up to 400cfm</div></div>	<div><div>\$705–\$2,500</div><div>30-48" wall hoods, over 400cfm</div></div>	<div><div>\$3,000–\$12,500</div><div>Professional series 30"-48", custom made hoods with enhanced detail, multiple metals, custom shapes, detailing, and features, up to 1200cfm</div></div>	<div><div>—</div></div>
	<div>+ ADD PRODUCTS</div>	<div>+ ADD PRODUCTS</div>	<div>+ ADD PRODUCTS</div>	
<div>Cooktop- EA</div> <div><div><div>←</div><div>0.00</div><div>→</div></div><div>ACTIONS ...</div></div>	<div><div>\$1,100–\$2,000</div></div>	<div><div>\$2,100–\$4,000</div></div>	<div><div>\$4,500–\$6,500</div></div>	<div><div></div></div>

<div><div><div>−</div><div>←</div><div>BACK</div><div>0.00</div><div>+</div></div><div>ACTIONS ...</div></div>	30" Gas or electric cooktop	30"-36" Induction or gas cooktops with up to 5 burners	36" Professional style cooktop or range top with griddle or other special features	
	+ ADD PRODUCTS	+ ADD PRODUCTS	+ ADD PRODUCTS	
Wall Oven-EA	\$1,000–\$2,300	\$2,305–\$7,200	\$7,250–\$12,700	—
	24"-30" Single wall oven basic features	Combination microwave/wall oven, double ovens and professional series single wall ovens	Professional series combination microwave/wall ovens and double ovens	
<div><div><div>−</div><div></div><div>0.00</div><div>+</div></div><div>ACTIONS ...</div></div>	+ ADD PRODUCTS	+ ADD PRODUCTS	+ ADD PRODUCTS	
Microwave- EA	\$250–\$600	\$1,100–\$1,700	\$1,750–\$3,000	—
	Over the range	Built-in with trim kit or drawer microwave	Microwave with convection/speed/sensor cooking	
<div><div><div>−</div><div></div><div>0.00</div><div>+</div></div><div>ACTIONS ...</div></div>	+ ADD PRODUCTS	+ ADD PRODUCTS	+ ADD PRODUCTS	
Warming Drawer - EA	\$1,000–\$1,400	\$1,450–\$1,900	\$1,950–\$3,200	—
	Entry level and 24" models	27"-30" Models, increased capacity, slow cooking, bread proofing	Professional series added defrost, humidity and cooking and functions, colors, heat range settings	
<div><div><div>−</div><div></div><div>0.00</div><div>+</div></div><div>ACTIONS ...</div></div>	+ ADD PRODUCTS	+ ADD PRODUCTS	+ ADD PRODUCTS	
ADD SUBSECTION +				
ADD SECTION +				
LABORS				
▼ Permits				
Permits - (Qty of 1)	\$463	\$694	\$879	\$470
	Duration: 0h	Duration: 0h	Duration: 0h	
<div><div><div>−</div><div></div><div>1.00</div><div>+</div></div><div>ACTIONS ...</div></div>	Applying for and the issuance of a standard building permit	Applying for and the issuance of a standard building permit	Applying for and the issuance of a standard building permit	




<div><div>\$463–\$555</div><div>Duration: 0h</div><div>Relocate appliances, Disconnect plumbing fixtures. Install floor protection from entry to work space, set up dust walls and air cleaner for Approx. 10'x10' kitchen size</div></div>	<div><div>\$555–\$648</div><div>Duration: 0h</div><div>Relocate appliances, Disconnect plumbing fixtures. Install floor protection from entry to work space, set up dust walls and air cleaner for Approx. 10'x14' kitchen size</div></div>	<div><div>\$648–\$740</div><div>Duration: 0h</div><div>Relocate appliances, Disconnect plumbing fixtures. Install floor protection from entry to work space, set up dust walls and air cleaner for Approx. 12'x16' kitchen size</div></div>
<div><div>\$925–\$1,110</div><div>Duration: 0h</div><div>Remove cabinets, countertops and light fixtures. Remove some drywall Remove sheet vinyl floor Approx. 10'x10' kitchen size</div></div>	<div><div>\$1,295–\$1,665</div><div>Duration: 0h</div><div>Remove cabinets, countertops and light fixtures. Remove flooring down to sub-floor and remove drywall from walls. Open ceiling drywall as needed Approx. 10'x14' kitchen size</div></div>	<div><div>\$1,665–\$2,035</div><div>Duration: 0h</div><div>Remove cabinets, countertops and light fixtures. Remove flooring down to sub-floor and remove drywall from walls. Open ceiling drywall as needed Approx. 12'x16' kitchen size</div></div>
<div><div>\$370–\$555</div><div>Duration: 0h</div><div>Remove existing 3'-6' of non-load bearing wall, dispose of waste.</div></div>	<div><div>\$555–\$740</div><div>Duration: 0h</div><div>Remove existing 6'-8' of non-load bearing wall, dispose of waste.</div></div>	<div><div>\$740–\$1,110</div><div>Duration: 0h</div><div>Remove 8'-12' of non-load bearing wall, dispose of waste.</div></div>
<div><div>\$1,295</div><div>Duration: 0h</div><div>Remove 1'-6' feet of load bearing walls. Install new drop header. No engineering included</div></div>	<div><div>\$1,850</div><div>Duration: 0h</div><div>Remove 7'-10' feet of load bearing walls. Install new drop header. No engineering included</div></div>	<div><div>\$3,238–\$3,700</div><div>Duration: 0h</div><div>Remove 10' -14' feet of load bearing walls. Install new drop header. Includes additional plan notes, basic engineering calculations and beam sizing as well as stamped engineered plan or sizing.</div></div>
<div><div>\$46–\$56</div><div>Duration: 0h</div><div>Build new 2x4 wall up to 42" tall</div></div>	<div><div>\$56–\$74</div><div>Duration: 0h</div><div>Build new 2x4 wall up to 96" tall</div></div>	<div><div>\$74–\$111</div><div>Duration: 0h</div><div>Build new 2x6 wall up to 120" tall</div></div>




New Window	<div><div></div><div></div></div>	<div><div>\$2,220–\$2,775</div><div>Duration: 0h</div><div>0.00</div><div>ACTIONS ...</div></div>	<div><div>\$2,960–\$3,515</div><div>Duration: 0h</div><div>0.00</div><div>ACTIONS ...</div></div>	<div><div>\$4,070–\$4,810</div><div>Duration: 0h</div><div>0.00</div><div>ACTIONS ...</div></div>	<div><div></div><div></div></div>
Window Replacement	<div><div></div><div></div></div>	<div><div>\$1,665–\$1,850</div><div>Duration: 0h</div><div>0.00</div><div>ACTIONS ...</div></div>	<div><div>\$2,775–\$3,145</div><div>Duration: 0h</div><div>0.00</div><div>ACTIONS ...</div></div>	<div><div>\$4,070–\$4,810</div><div>Duration: 0h</div><div>0.00</div><div>ACTIONS ...</div></div>	<div><div></div><div></div></div>
Garage or Exterior Entry Door Replacement	<div><div></div><div></div></div>	<div><div>\$2,035–\$2,683</div><div>Duration: 0h</div><div>0.00</div><div>ACTIONS ...</div></div>	<div><div>\$2,960–\$3,238</div><div>Duration: 0h</div><div>0.00</div><div>ACTIONS ...</div></div>	<div><div>\$3,238–\$3,376</div><div>Duration: 0h</div><div>0.00</div><div>ACTIONS ...</div></div>	<div><div></div><div></div></div>
Sliding Patio Door Replacement	<div><div></div><div></div></div>	<div><div>\$3,145–\$3,515</div><div>Duration: 0h</div><div>0.00</div><div>ACTIONS ...</div></div>	<div><div>\$7,215–\$7,400</div><div>Duration: 0h</div><div>0.00</div><div>ACTIONS ...</div></div>	<div><div>\$9,250–\$12,950</div><div>Duration: 0h</div><div>0.00</div><div>ACTIONS ...</div></div>	<div><div></div><div></div></div>
Floor or Wall Rot Repair	<div><div></div><div></div></div>	<div><div>\$555</div><div>Duration: 0h</div><div>0.00</div><div>ACTIONS ...</div></div>	<div><div>\$925</div><div>Duration: 0h</div><div>0.00</div><div>ACTIONS ...</div></div>	<div><div>\$1,388</div><div>Duration: 0h</div><div>0.00</div><div>ACTIONS ...</div></div>	<div><div></div><div></div></div>
Clean-up / Dumpster	<div><div></div><div></div></div>	<div><div>\$555</div><div>Duration: 0h</div><div>1.00</div><div>ACTIONS ...</div></div>	<div><div>\$555</div><div>Duration: 0h</div><div>1.00</div><div>ACTIONS ...</div></div>	<div><div>\$555</div><div>Duration: 0h</div><div>1.00</div><div>ACTIONS ...</div></div>	<div><div>\$560</div><div></div></div>


ACTIONS ...						
← BACK						
ADD SUBSECTION +						
▼ Plumbing						
Kitchen Rough	🚩	\$1,221–\$1,295	✓	\$1,628–\$1,702	○	\$2,035–\$2,405
		Duration: 0h		Duration: 0h		Duration: 0h
		For a basic design and layout, water supply and drain pipes have been run through bored holes in the studs and other framing members, and that all pipe connections have been made.		For an enhanced design and layout, water supply and drain pipes have been run through bored holes in the studs and other framing members, and that all pipe connections have been made.		For a premium design and layout, water supply and drain pipes have been run through bored holes in the studs and other framing members, and that all pipe connections have been made.
		— 1.00 +		ACTIONS ...		
Kitchen Finish	🚩	\$1,203–\$1,295	✓	\$1,573–\$1,850	○	\$2,220–\$2,775
		Duration: 0h		Duration: 0h		Duration: 0h
		For a basic design and layout, all plumbing fixtures have been installed, tested and ready for use.		For an enhanced design and layout, all plumbing fixtures have been installed, tested and ready for use.		For a premium design and layout, all plumbing fixtures have been installed, tested and ready for use.
		— 1.00 +		ACTIONS ...		
Relocate Sink or Appliance	🚩	\$648–\$740	○	\$1,249–\$1,573	○	—
		Duration: 0h		Duration: 0h		Duration: 0h
		Move drains and or waterlines for sink or appliance with 3-5' of existing location. Assumes adequate access to pipes once drywall is removed		Move drains and or waterlines with 5-8' of existing location. Assumes needing to tie into existing main stack below. Use this for relocating a gas line as well		Add secondary sink/faucet site or new gas line. Assumes tie-in to existing pipe system with reasonable access
		— 0.00 +		ACTIONS ...		
Specialty Plumbing	🚩	\$925–\$1,110	○	\$1,388–\$1,573	○	—
		Duration: 0h		Duration: 0h		Duration: 0h
		Add cartridge based water filtration system to kitchen sink Or Add secondary waterline for pot filler		Install new in-cabinet Reverse Osmosis system at sink. or		Includes Specialty plumbing work not described above
		— 0.00 +		ACTIONS ...		
Add Gas Line	🚩	\$648–\$833	✓	\$1,110–\$1,480	○	\$1,480–\$2,220
		Duration: 0h		Duration: 0h		Duration: 0h
		Add new gas line. Connection within 8' of main gas line. Main gas line connection point must be open with accessible without any wall or ceiling board removal		Add new gas line. Connection within 8' of main gas line. Main gas line connection point must be accessible, needs some wall/ceiling finish removal in order to run gas pipe. Repair wall/ceiling finish		Difficult install with minimal or no open access to connection point on gas main. Possible multi-floor needed. Includes finished wall/ceiling repair
		— 1.00 +		ACTIONS ...		



<div><div>←</div><div>ADD SUBSECTION +</div><div>BACK</div></div>					
▼ Electrical					
Kitchen Rough	<div>🚩</div>	<div><div>\$2,775–\$3,330</div><div>Duration: 0h</div><div>✓</div></div>	<div><div>\$3,469–\$3,746</div><div>Duration: 0h</div><div></div></div>	<div><div>\$4,440–\$5,134</div><div>Duration: 0h</div><div></div></div>	<div><div>\$2,780–\$3,330</div></div>
		Standard rough-in for a basic design with standard fixtures. And, in a space that is already code compliant. Assumes adding 1-2 outlets and eliminating or reworking minor electrical devices	Advanced rough-in for a design with higher load fixtures, additional wiring needs and changes required to be code compliant. Includes adding (5) new LED wafer lights in ceiling	Complex rough-in for a design with higher load fixtures, moving outlets for new appliance locations and additional wiring needs and changes required to be code compliant.	
		<div><div>—</div><div>0.75</div><div>+</div></div> <div>ACTIONS ...</div>			
Kitchen Finish	<div>🚩</div>	<div><div>\$1,388–\$1,850</div><div>Duration: 0h</div><div>✓</div></div>	<div><div>\$1,850–\$2,220</div><div>Duration: 0h</div><div></div></div>	<div><div>\$2,775–\$3,700</div><div>Duration: 0h</div><div></div></div>	<div><div>\$1,390–\$1,850</div></div>
		Standard electrical finish for a basic design with standard fixtures. And, in a space that is already code compliant	Advanced electrical finish for a design with higher load fixtures, additional wiring needs and changes required to be code compliant.	Complex electrical finish for a design with higher load fixtures, additional wiring needs and changes required to be code compliant.	
		<div><div>—</div><div>1.00</div><div>+</div></div> <div>ACTIONS ...</div>			
LED Wafer Light	<div>🚩</div>	<div><div>\$46–\$65</div><div>Duration: 0h</div><div></div></div>	<div><div>\$213–\$241</div><div>Duration: 0h</div><div></div></div>	<div><div>\$1,619–\$1,758</div><div>Duration: 0h</div><div></div></div>	<div><div>—</div></div>
		Replace existing can light trim with a new LED light trim	Install new LED wafer light in addition to existing light circuit and switch	Install four to five new LED lights with new switch where none existing	
		<div><div>—</div><div>0.00</div><div>+</div></div> <div>ACTIONS ...</div>			
LED Cabinet Lighting	<div>🚩</div>	<div><div>\$740–\$1,110</div><div>Duration: 0h</div><div></div></div>	<div><div>\$1,110–\$1,480</div><div>Duration: 0h</div><div></div></div>	<div><div>\$1,665–\$2,035</div><div>Duration: 0h</div><div></div></div>	<div><div>—</div></div>
		Run in-wall low voltage wiring, install new devices for a approx. 10'x10' kitchen- labor only	Run in-wall low voltage wiring, install new devices for a approx. 10'x12' kitchen-labor only	Run in-wall low voltage wiring, install new devices for a approx. 10'x12' kitchen-labor only	
		<div><div>—</div><div>0.00</div><div>+</div></div> <div>ACTIONS ...</div>			
Line from Panel Box	<div>🚩</div>	<div><div>\$509–\$648</div><div>Duration: 0h</div><div></div></div>	<div><div>\$694–\$833</div><div>Duration: 0h</div><div></div></div>	<div><div>\$925–\$1,203</div><div>Duration: 0h</div><div></div></div>	<div><div>—</div></div>
		Standard romex	Difficult or concealed path to panel	Requires conduit or chase with concealed path to panel	
		<div><div>—</div><div>0.00</div><div>+</div></div> <div>ACTIONS ...</div>			
Device Upgrade - (Qty of 1)	<div>🚩</div>	<div><div>\$833–\$1,295</div><div>Duration: 0h</div><div></div></div>	<div><div>\$1,758–\$2,220</div><div>Duration: 0h</div><div></div></div>	<div><div>\$3,515–\$3,700</div><div>Duration: 0h</div><div></div></div>	<div><div></div></div>




	Sub Panel required to support new design		Replace existing panel with new 100amp multi-space panel		Upgrade in service to 200 amp to support new design	
<div><div><div><div>—</div><div>←</div><div>BACK</div><div>0.00</div><div>+</div></div><div>ACTIONS ...</div></div></div> <div>ADD SUBSECTION +</div>						
▼ HVAC/Duct Work/Ventilation						
Hood Exhaust <div><div><div><div>—</div><div>1.00</div><div>+</div></div><div>ACTIONS ...</div></div></div>	<div><div><div>🚩</div></div></div> <div><div><div>\$694–\$833</div><div>Duration: 0h</div><div>✓</div></div><div>Labor to vent a hood fan directly through an exterior wall</div></div>	<div><div><div>\$1,249–\$1,295</div><div>Duration: 0h</div><div>○</div></div><div>Labor to vent a hood fan up an through roof deck</div></div>	<div><div><div>\$1,573–\$2,035</div><div>Duration: 0h</div><div>○</div></div><div>Labor to install and connect venting for a down draft venting system</div></div>	<div><div><div>\$700–\$840</div></div></div>		
Make Up Air System <div><div><div><div>—</div><div>0.00</div><div>+</div></div><div>ACTIONS ...</div></div></div>	<div><div><div>🚩</div></div></div> <div><div><div>\$1,480–\$2,220</div><div>Duration: 0h</div><div>○</div></div><div>Venting between 400- 600 CFM. Add additional 6" duct, tied into existing furnace return air. For a passive make up air system</div></div>	<div><div><div>\$3,700–\$6,475</div><div>Duration: 0h</div><div>○</div></div><div>600 CFM and above. Install additional ducting for active, connected make-up air system</div></div>	<div><div><div>\$7,400–\$9,250</div><div>Duration: 0h</div><div>○</div></div><div>600 CFM and above. Install additional ducting for active, connected make-up air system with heated recovery. Typically, 1200 CFM and above.</div></div>	<div><div><div>—</div></div></div>		
Relocate Air Supply / Return Air <div><div><div><div>—</div><div>0.00</div><div>+</div></div><div>ACTIONS ...</div></div></div>	<div><div><div>🚩</div></div></div> <div><div><div>\$231–\$324</div><div>Duration: 0h</div><div>○</div></div><div>Relocate wall register within the same joist space</div></div>	<div><div><div>\$342–\$463</div><div>Duration: 0h</div><div>○</div></div><div>Relocate wall register across room. Assumes adequate access from below or above with no structural modifications needed</div></div>	<div><div><div>\$555–\$740</div><div>Duration: 0h</div><div>○</div></div><div>Run new air supply or return air where access is limited or very difficult</div></div>	<div><div><div>—</div></div></div>		
Toe Kick Duct Work - (Qty of 1) <div><div><div><div>—</div><div>1.00</div><div>+</div></div><div>ACTIONS ...</div></div></div>	<div><div><div>🚩</div></div></div> <div><div><div>\$225</div><div>Duration: 0h</div><div>✓</div></div><div>Provide and install 3" x 10" register in toe space with basic ductwork</div></div>	<div><div><div>\$354</div><div>Duration: 0h</div><div>○</div></div><div>Provide and install 3" x 10" register in toe space with ductwork engineered for maximum airflow</div></div>	<div><div><div>\$451</div><div>Duration: 0h</div><div>○</div></div><div>Provide and install 3" x 10" register in toe space with ductwork engineered for maximum airflow. Accounts for challenging situation that may require more materials or labor</div></div>	<div><div><div>\$230</div></div></div>		





▼ Drywall & Painting

Drywall Repair and Patching	<div><div><div>—</div><div>1.00</div><div>+</div></div><div>ACTIONS ...</div></div>	<div><div><div>\$925–\$1,388</div><div>Duration: 0h</div><div>Typicall repair in a rip and replace kitchen remodel</div></div><div><div>✓</div></div></div>	<div><div><div>\$1,850–\$2,775</div><div>Duration: 0h</div><div>Install new drywall on walls and repair ceiling necessary due to removing soffits</div></div><div><div></div></div></div>	<div><div><div>\$3,238–\$4,070</div><div>Duration: 0h</div><div>Drywall repair for a large kitchen with new drywall on walls and ceiling repair</div></div><div><div></div></div></div>	<div><div><div>\$930–\$1,390</div></div><div></div></div>
Painting - Room	<div><div><div>—</div><div>0.00</div><div>+</div></div><div>ACTIONS ...</div></div>	<div><div><div>\$1,110–\$1,295</div><div>Duration: 0h</div><div>Apply two coats of satin paint to walls and one coat to ceiling. Includes materials and labor up to 100 sq.ft. room size</div></div><div><div></div></div></div>	<div><div><div>\$1,573–\$1,850</div><div>Duration: 0h</div><div>Apply two coats of satin paint to walls and one coat to ceiling. Includes materials and labor from 120 - 250 sf</div></div><div><div></div></div></div>	<div><div><div>\$2,313–\$2,590</div><div>Duration: 0h</div><div>Apply two coats of satin paint to walls and one coat to ceiling. Includes materials and labor from 250 - 400 SF</div></div><div><div></div></div></div>	<div><div><div>—</div></div><div></div></div>
Painting- Ceiling	<div><div><div>—</div><div>0.00</div><div>+</div></div><div>ACTIONS ...</div></div>	<div><div><div>\$324–\$463</div><div>Duration: 0h</div><div>Single coat of flat paint in room size up to 100 sq.ft</div></div><div><div></div></div></div>	<div><div><div>\$463–\$740</div><div>Duration: 0h</div><div>Single coat of flat paint in a room sized 120-250 sq.ft. or a moderately pitched ceiling</div></div><div><div></div></div></div>	<div><div><div>\$740–\$1,110</div><div>Duration: 0h</div><div>Single coat of flat paint in a room size 250-400 sq.ft., a moderately pitched or second story ceiling</div></div><div><div></div></div></div>	<div><div><div>—</div></div><div></div></div>
Painting - Walls	<div><div><div>—</div><div>0.00</div><div>+</div></div><div>ACTIONS ...</div></div>	<div><div><div>\$648–\$740</div><div>Duration: 0h</div><div>Apply two coats of satin paint to a room size up to 100sq.ft. with 8' ceilings</div></div><div><div></div></div></div>	<div><div><div>\$740–\$1,018</div><div>Duration: 0h</div><div>Apply two coats of satin paint to a room size up to 120-250 sq.ft. with 8' ceilings</div></div><div><div></div></div></div>	<div><div><div>\$1,110–\$1,388</div><div>Duration: 0h</div><div>Apply two coats of satin paint to a room size up to 250-400 sq.ft. with up to 10' ceilings</div></div><div><div></div></div></div>	<div><div><div>—</div></div><div></div></div>
Door Finishing	<div><div><div>—</div><div>0.00</div><div>+</div></div><div>ACTIONS ...</div></div>	<div><div><div>\$185</div><div>Duration: 0h</div><div>Paint one side of interior or exterior door, one color</div></div><div><div></div></div></div>	<div><div><div>\$278–\$370</div><div>Duration: 0h</div><div>Paint or stain both sides of interior or exterior door, one color</div></div><div><div></div></div></div>	<div><div><div>\$370–\$648</div><div>Duration: 0h</div><div>Custom finish- paint, glaze, distressing, gel stain</div></div><div><div></div></div></div>	<div><div><div>—</div></div><div></div></div>
Painting - Millwork	<div><div><div>—</div><div>0.00</div><div>+</div></div><div>ACTIONS ...</div></div>	<div><div><div>\$370–\$463</div><div></div><div></div></div><div><div></div></div></div>	<div><div><div>\$555–\$740</div><div></div><div></div></div><div><div></div></div></div>	<div><div><div>\$740–\$1,110</div><div></div><div></div></div><div><div></div></div></div>	<div><div><div></div></div><div></div></div>


<div><div><div><div>−</div><div>←</div><div>BACK</div><div>0.00</div><div>+</div></div><div>ACTIONS ...</div></div><div>ADD SUBSECTION +</div><div>▼ Flooring</div><div><div>Lock-Together Luxury Vinyl</div><div><div><div>−</div><div>0.00</div><div>+</div></div><div>ACTIONS ...</div></div></div><div><div>Glue Down Luxury Vinyl with 1/4" Wood Underlayment</div><div><div><div>−</div><div>0.00</div><div>+</div></div><div>ACTIONS ...</div></div></div><div><div>Hardwood-Labor Only</div><div><div><div>−</div><div>0.00</div><div>+</div></div><div>ACTIONS ...</div></div></div><div><div>Lace New Hardwood into Existing</div><div><div><div>−</div><div>0.00</div><div>+</div></div><div>ACTIONS ...</div></div></div><div><div></div><div></div><div></div><div></div><div></div></div></div>	<div>Duration: 0h</div> <div>Caulk, spackle and paint, pre-primed millwork after install. Includes one window, one door and twenty feet of base trim.</div>	<div>Duration: 0h</div> <div>Caulk, spackle, prime and paint, existing stained millwork. Includes one window, one door and twenty feet of base trim.</div>	<div>Duration: 0h</div> <div>Caulk, spackle and paint, pre-primed millwork after install. Includes multi piece installations and custom millwork</div>	
	<div>\$6-\$6</div> <div>Duration: 0h</div> <div>Installation of Luxury vinyl floor in a basic sized material and pattern</div>	<div>\$6-\$8</div> <div>Duration: 0h</div> <div>Installation of Luxury vinyl floor with a diagonal pattern and/or accent pieces that require additional cutting.</div>	<div>\$8-\$10</div> <div>Duration: 0h</div> <div>Installation of LVT floor with a different sized tiles in an intricate pattern and/or accent pieces that require additional cutting.</div>	—
	<div>\$8-\$9</div> <div>Duration: 0h</div> <div>Basic pattern installation of new luxury vinyl floor with pressure sensitive glue. Installed over new 1/4" multi-layered plywood underlayment. No grout</div>	<div>\$10-\$12</div> <div>Duration: 0h</div> <div>Basic pattern installation of new luxury vinyl floor with pressure sensitive glue. Installed over new 1/4" multi-layered plywood underlayment. With grout lines</div>	<div>\$11-\$13</div> <div>Duration: 0h</div> <div>Advanced pattern installation of new luxury vinyl floor with pressure sensitive glue. Installed over new 1/4" multi-layered plywood underlayment with grout lines</div>	—
	<div>\$17-\$19</div> <div>Duration: 0h</div> <div>Install new 2.25" raw oak hardwood flooring, sand, stain and clear coat or pre-finished wood flooring. Labor only</div>	<div>\$20-\$22</div> <div>Duration: 0h</div> <div>Install new maple or cherry hardwood. Site finish with clear coat only- Labor only</div>	<div>\$22-\$30</div> <div>Duration: 0h</div> <div>Install new maple or cherry hardwood. Site finish with custom stain and clear coat- Labor only</div>	—
	<div>\$925</div> <div>Duration: 0h</div> <div>Stitch in new hardwood into existing 3-5'</div>	<div>\$1,388</div> <div>Duration: 0h</div> <div>Stitch in new hardwood to existing. 5-7'</div>	<div>\$1,850</div> <div>Duration: 0h</div> <div>Stitch in new hardwood to existing 7'-12'</div>	—
<div></div> <div></div> <div></div> <div></div> <div></div>				<div></div>

▼

Finish Carpentry

←

BACK

<div>Interior Doors</div> <div><div><div>—</div><div>0.00</div><div>+</div></div><div>ACTIONS ...</div></div>	<div><div>\$833</div><div>Duration: 0h</div><div>Install of new 36" or smaller pre-hung interior door or 1/2 of bifold closet door, along with necessary casing and install of door hardware</div></div>	<div><div>\$888–\$925</div><div>Duration: 0h</div><div>Install of 36" or smaller interior pocket door</div></div>	<div><div>\$971</div><div>Duration: 0h</div><div>Install of 36" or smaller prehung interior door with intricate casing millwork</div></div>	<div>—</div>
<div>Cabinet Installation</div> <div><div><div>—</div><div>1.00</div><div>+</div></div><div>ACTIONS ...</div></div>	<div><div>\$4,218–\$4,810</div><div>Duration: 0h</div><div>Installation of simple kitchen cabinetry for 10x10 kitchen with crown molding that goes to ceiling</div></div>	<div><div>\$5,624–\$6,105</div><div>Duration: 0h</div><div>Installation of cabinetry for approx. 10'x12', Includes two stage crown molding to ceiling and some additional organizers.</div></div>	<div><div>\$7,030–\$8,325</div><div>Duration: 0h</div><div>Installation of large kitchen with multiple upgrades and or specialty detail work</div></div>	<div>\$5,630–\$6,110</div>
<div>Decorative Hardware</div> <div><div><div>—</div><div>30.00</div><div>+</div></div><div>ACTIONS ...</div></div>	<div><div>\$666</div><div>Duration: 0h</div><div>Installation of decorative hardware-each</div></div>	<div><div>\$666</div><div>Duration: 0h</div><div>Installation of decorative hardware</div></div>	<div><div>\$666</div><div>Duration: 0h</div><div>Installation of decorative hardware</div></div>	<div>\$670</div>
<div>Specialty or Added Millwork</div> <div><div><div>—</div><div>0.00</div><div>+</div></div><div>ACTIONS ...</div></div>	<div><div>\$56–\$65</div><div>Duration: 0h</div><div>Simple Crown or other molding. Per 8' piece</div></div>	<div><div>\$83–\$111</div><div>Duration: 0h</div><div>More complex crown or other millwork, per 8' piece</div></div>	<div><div>\$111–\$148</div><div>Duration: 0h</div><div>Intricate moldings. Per 8' piece</div></div>	<div>—</div>
<div>Base trim install</div> <div><div><div>—</div><div>1.00</div><div>+</div></div><div>ACTIONS ...</div></div>	<div><div>\$648</div><div>Duration: 0h</div><div>Installation of base trim and typical millwork for rip and replace kitchen remodel</div></div>	<div><div>\$740–\$786</div><div>Duration: 0h</div><div>Installation of of base trim and typical millwork in redesigned kitchen where walls have moved or layout has changed</div></div>	<div><div>\$833–\$925</div><div>Duration: 0h</div><div>Installation of of base trim and typical millwork in redesigned kitchen where walls have moved or layout has changed in larger kitchen</div></div>	<div>\$650</div>
<div>Casing</div> <div><div><div><div></div></div><div>1.00</div><div>+</div></div></div>	<div><div>\$185–\$231</div><div>Duration: 0h</div><div>2"-3" width, typical profile (colonial or ranch) base or casing install. Per window or door. Include qty-1 for base and shoe</div></div>	<div><div>\$231–\$278</div><div>Duration: 0h</div><div>3-6" width, decorative profile. Per window or door. Include qty-1 for base and shoe in bathroom</div></div>	<div><div>\$278–\$324</div><div>Duration: 0h</div><div>4-8" width, multi-piece, elaborate, trim set up. Per door or window and door. Include qty-1 for base and shoe in</div></div>	<div>\$190–\$240</div> <div></div>

ACTIONS ...		in bathroom		bathroom		
<div>← BACK</div>	<div>Feature Wall</div> <div><div>—</div><div>0.00</div><div>+</div></div> <div>ACTIONS ...</div>	<div>—</div> <div>Duration: 0h</div> <div>1/4" Painted MDF Beadboard</div>	<div>—</div> <div>Duration: 0h</div> <div>Painted, 7" reveal, nickel gap shiplap.</div>	<div>—</div> <div>Duration: 0h</div> <div>Custom patterned wainscoting</div>	<div>—</div>	
		ADD SUBSECTION +				
		▼ Project Management				
<div>Project Management</div> <div><div>—</div><div>0.60</div><div>+</div></div> <div>ACTIONS ...</div>		<div>Project Management</div> <div><div>\$3,000</div><div>Duration: 0h</div><div>This is the service to manage, oversee and insure the proper execution of the design of the space based on size and scope of the project.</div></div>	<div>✓</div>	<div>\$4,500</div> <div>Duration: 0h</div> <div>This is the service to manage, oversee and insure the proper execution of the design of the space based on size and scope of the project.</div>	<div>\$6,000</div> <div>Duration: 0h</div> <div>This is the service to manage, oversee and insure the proper execution of the design of the space based on size and scope of the project.</div>	<div>\$3,000</div>
			ADD SUBSECTION +			
	ADD SECTION +					

