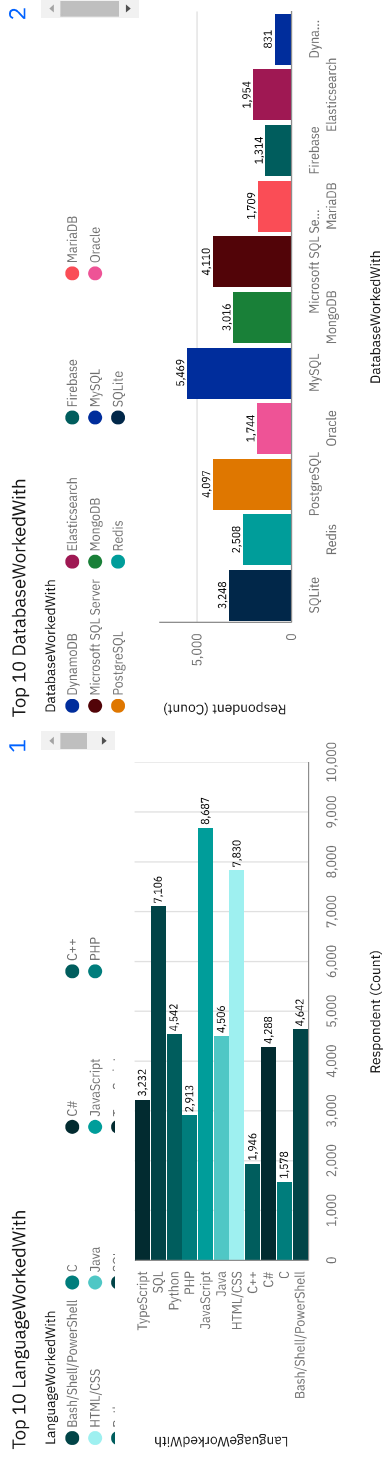
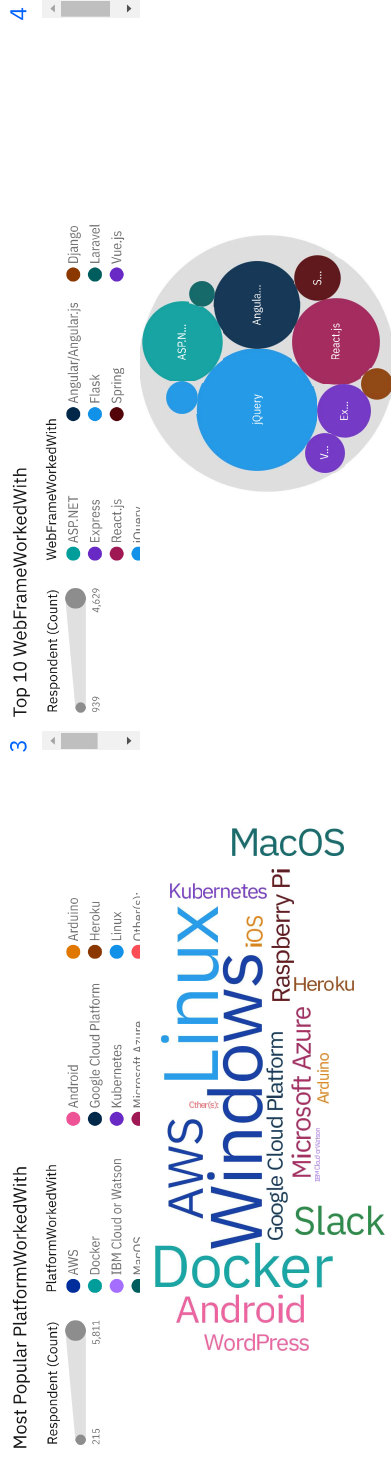


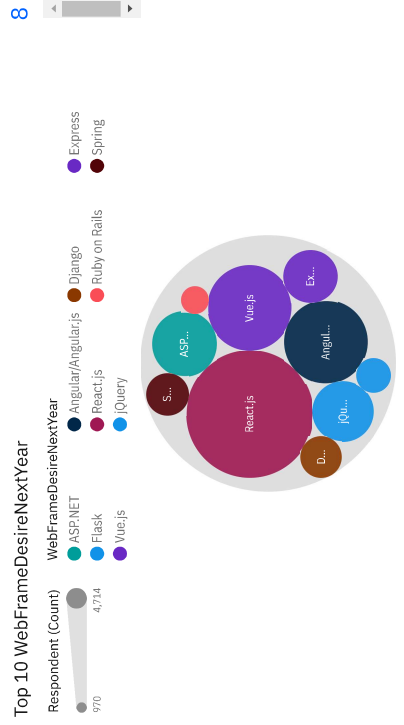
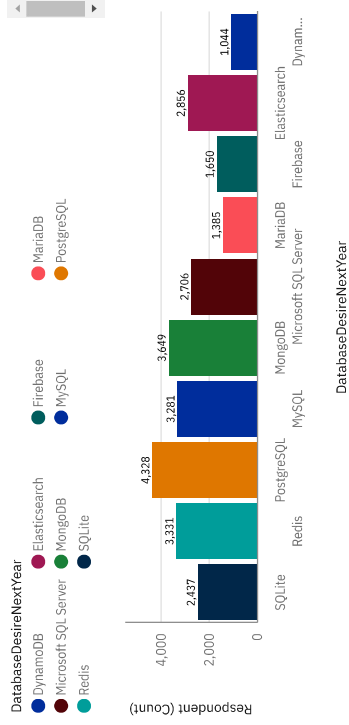
## Top 10 LanguageWorkedWith



## Most Popular Platform Worked With

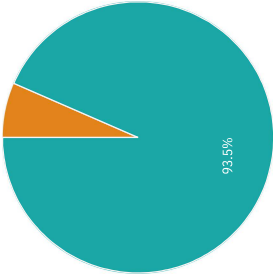


## 6



Demographics

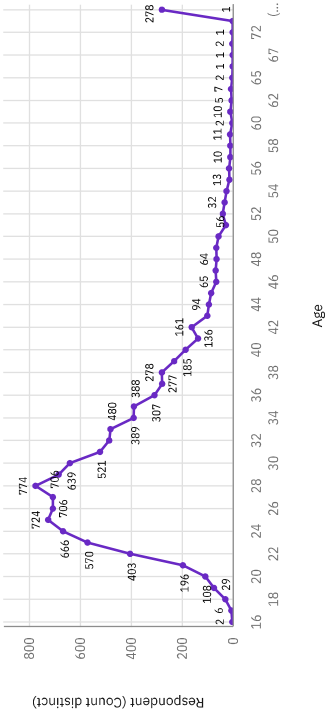
Respondent by Gender



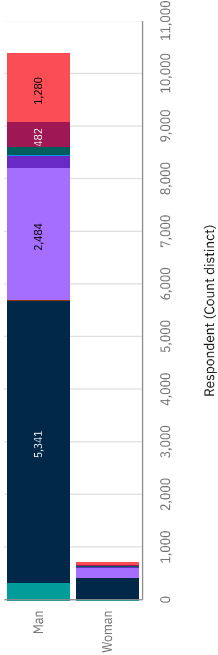
Respondent for Country regions



Respondent by Age



Respondent by Gender classified by EdLevel



Filter(s) applied to the visualization(s):

Widget 1

LanguageWorkedWith Excludes: (no value), (no value)  
LanguageWorkedWith Top 11 by Respondent  
Respondent Top 11

Widget 2

DatabaseWorkedWith Excludes: (no value), (no value)  
DatabaseWorkedWith Top 11 by Respondent

Widget 3

PlatformWorkedWith Excludes: (no value), (no value)

Widget 4

WebFrameWorkedWith Excludes: (no value), (no value)  
WebFrameWorkedWith Top 10 by Respondent

Widget 5

LanguageDesireNextYear Excludes: (no value)  
LanguageDesireNextYear Top 10 by Respondent

Widget 6

DatabaseDesireNextYear Excludes: (no value)  
DatabaseDesireNextYear Top 10 by Respondent

Widget 7

PlatformDesireNextYear Excludes: (no value)

Widget 8

WebFrameDesireNextYear Excludes: (no value)  
WebFrameDesireNextYear Top 10 by Respondent

Widget 9

Gender Includes: Man, Woman

Widget 10

Gender Includes: Man, Woman

Widget 11

Gender Includes: Man, Woman

Widget 12

EdLevel Excludes: (no value)  
Gender Includes: Man, Woman