

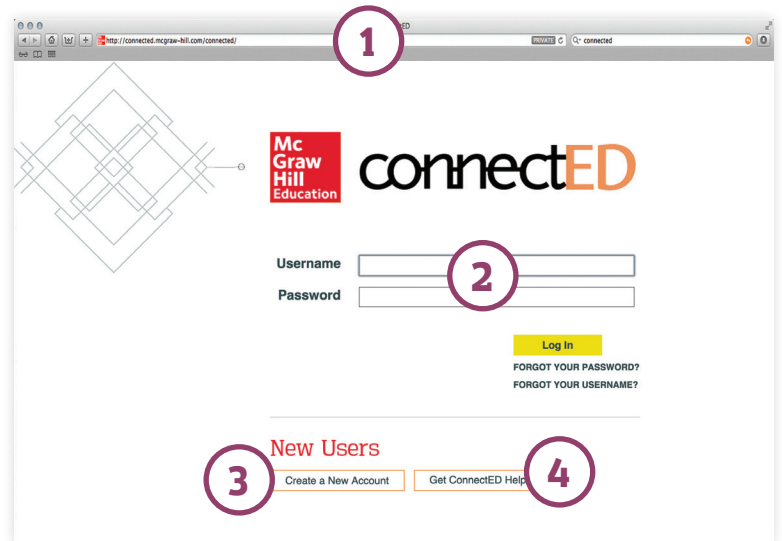
Quick Start Guide

Glencoe Biology | Teacher Center



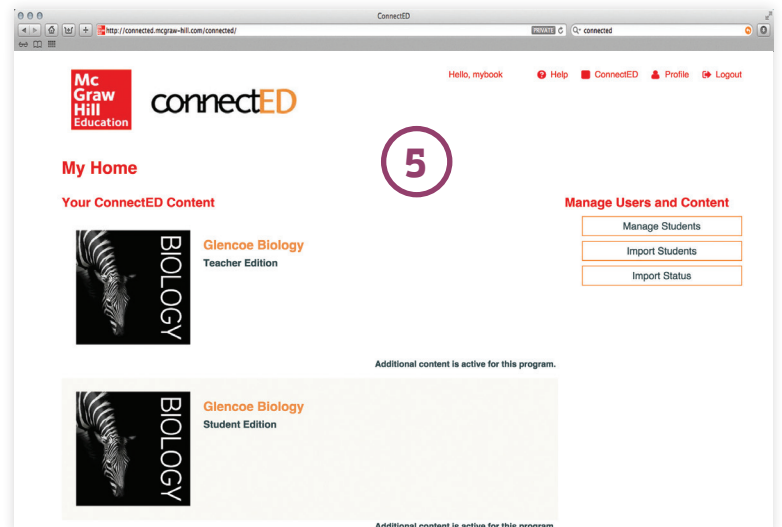
Login information

- 1 Go to **connected.mcgraw-hill.com**
- 2 Enter your registered Username and Password.
- 3 For **new users** click here to create a new account
- 4 Get **ConnectED Help** for creating accounts, verifying master codes, set up classes and more.



Your ConnectED Center

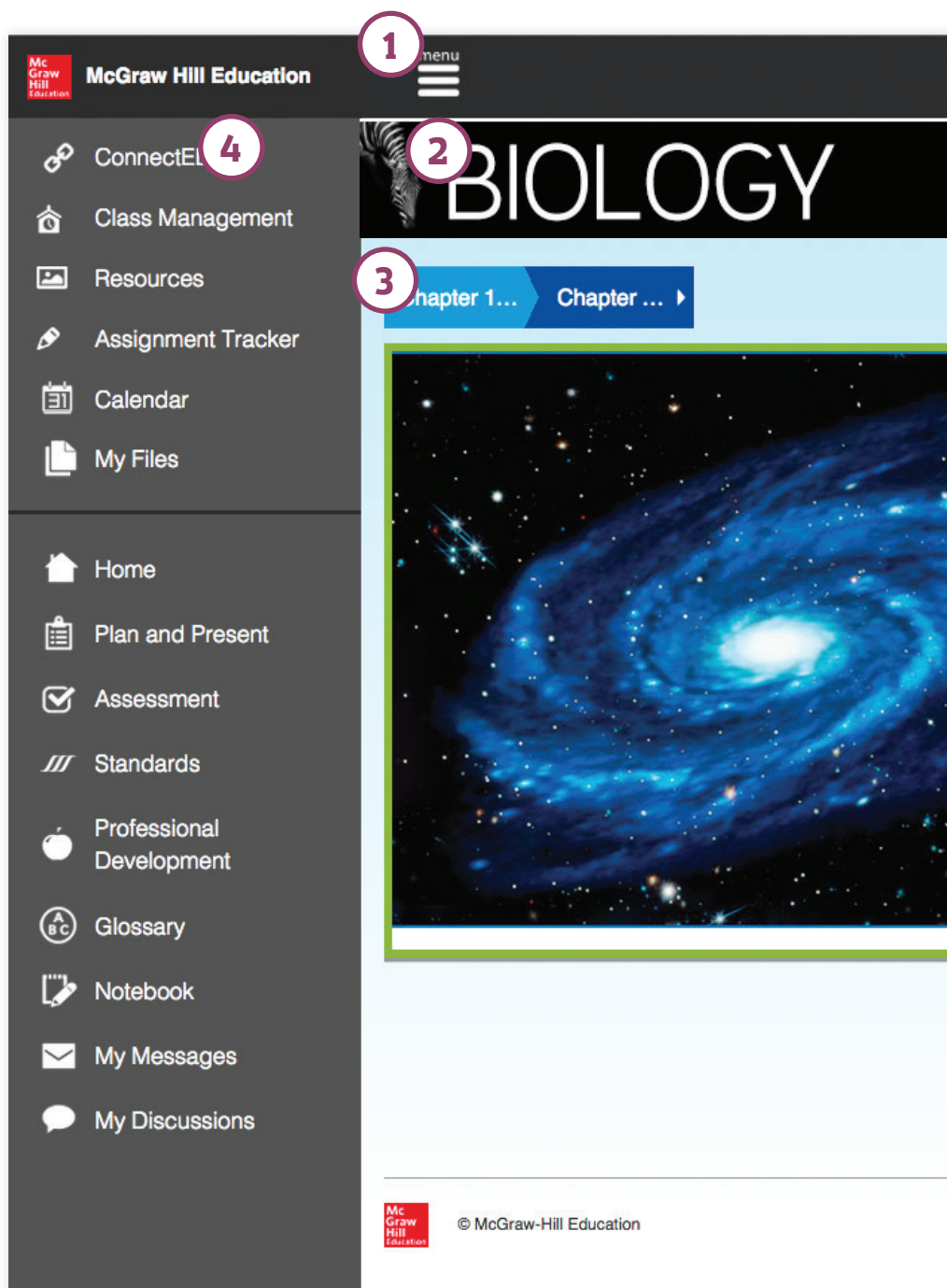
- 5 Scroll down to find the program from which you would like to work.



Quick Start Guide

Glencoe Biology | Teacher Center

- 1 The Menu allows you to easily jump to anywhere you need to be.
- 2 Click the **program icon** at the top left to **return to the main page** from any screen.
- 3 **Select a Chapter and Lesson**
Use the drop down boxes to quickly jump to any lesson in any chapter.
- 4 Return to your **My Home** page for all your **ConnectED** content.
- 5 The **Help** icon will guide you to online help. It will also allow for a quick logout.
- 6 **Search Bar** allows you to search content by topic or standard.
- 7 **Access the eBook**
Use the **Teacher Edition** to see content and suggested answers.



The screenshot shows the Teacher Center interface. At the top, a dark navigation bar contains a user profile icon (5) and a search icon (6). Below this, the 'TEACHER CENTER' title is displayed. A green 'eBook' button is visible (7). The main content area features a 'Lesson Resources' section (8) with icons for a checkmark, a document, and a presentation. Below this, a date selector shows 'Thursday, Sep 03, 2015' (9). Underneath the date, there are sections for 'Scheduled Lesson Plans', 'Assignments Due', and 'Other Events', each with a message indicating no items are scheduled for that date. A large image of a nebula is on the left side. At the bottom, a footer contains links for 'Legal', 'Privacy and Cookie Notice', 'Technical Support', 'Minimum Requirements', and 'Help'.

8 Quickly access helpful links to **multiple resources**, such as:



LearnSmart



Enrichment, Reading Essentials, Applying Practices, WebQuest, Study Guide



Animations, Videos, Interactive tables



Self-check, quizzes, tests



Project-Based Learning activities



Lab manuals, safety videos, virtual labs & other tools



Vocabulary, Multilingual eGlossary, Vocab eGames, Vocab eFlashcard



Personal Tutors



Classroom Presentation Toolkit with Powerpoints



Science Notebook



Science and Engineering Practices Handbook

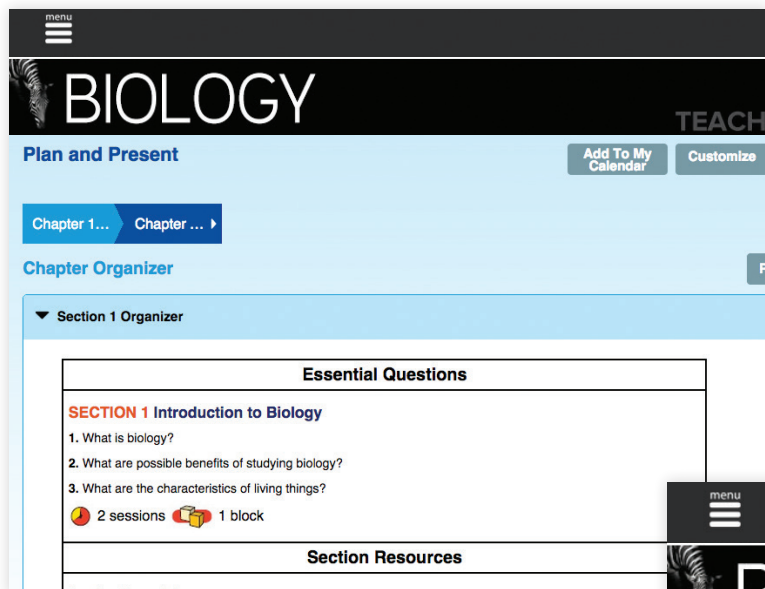


Professional Development

9 **Daily Spotlight** is your preview of that day's lesson plans and assignments for each class.

Quick Start Guide

Glencoe Biology | Teacher Center

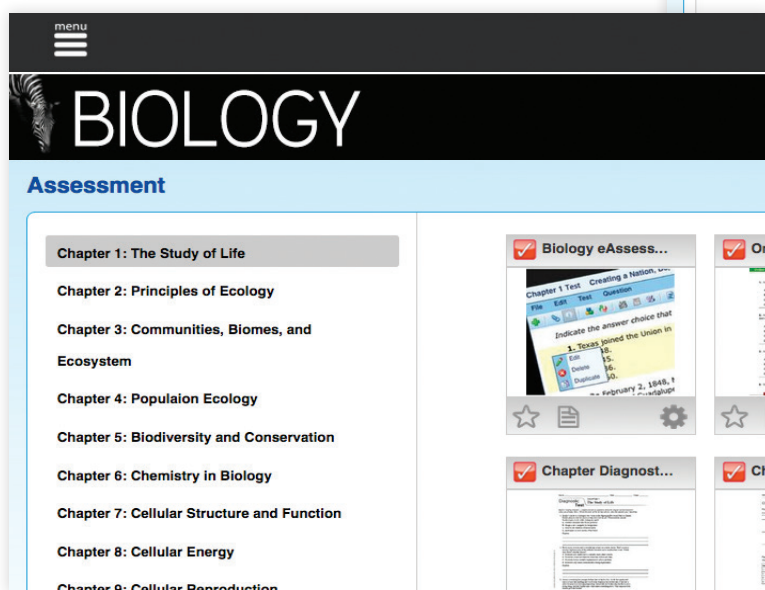
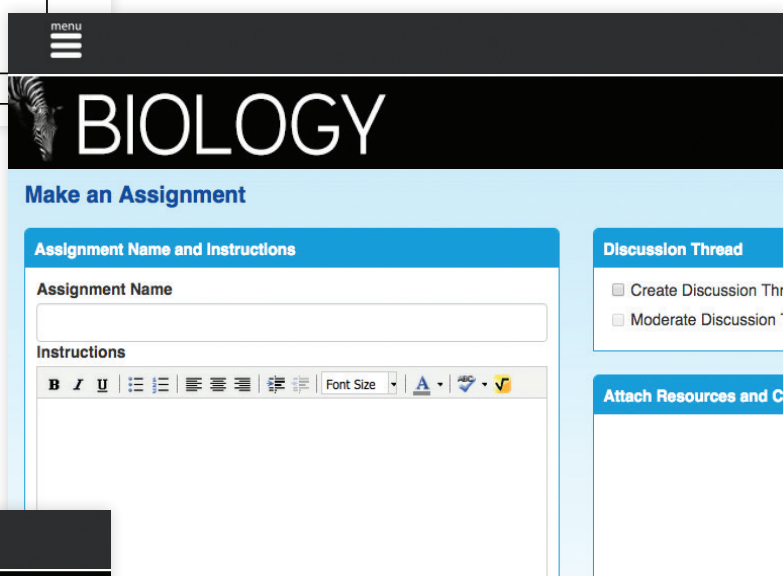


Use Plan and Present to:

- Review teacher instructional content
- Access ready-to-use lessons
- Customize pre-built lessons with your own resources

Use Assignment Tracker to:

- View recently created assignments
- Assign homework and activities
- Send and reply to student messages



Use Assessment to:

- Access test banks to tailor assessments
- Create customized worksheets to assign online or print and distribute
- Prepare students for assessments with online testing