

L01LinearEquations

May 23, 2017

1 Linear Equations

Traditionally, algebra was the art of solving equations and systems of equations. The word *algebra* comes from the Arabic *al-jabr* which means *restoration* (of broken parts). The term was first used in a mathematical sense by Mohammed al-Khowarizmi (c. 780-850) who worked at the House of Wisdom, an academy established by Caliph al Ma'mun in Baghdad. Linear algebra, then, is the art of solving systems of linear equations.

Linear Algebra with Applications, Bretscher

Al-Khowarizmi gave his name to the *algorithm*. The central problem of linear algebra is the solution of linear equations.

The yield of one bundle of inferior rice, two bundles of medium grade rice, and three bundles of superior rice is 39 *dou* of grain. The yield of one bundle of inferior rice, three bundles of medium grade rice, and two bundles of superior rice is 34 *dou*. The yield of three bundles of inferior rice, two bundles of medium grain rice, and one bundle of superior rice is 26 *dou*. What is the yield of one bundle of each grade of rice?

Nine Chapters on the Mathematical Art, c 200 BCE, China

九章算術細草圖說卷一

魏

劉

徽

注

唐朝議大夫行太史令上輕車都尉臣李淳風等奉 敕注釋

鍾祥李 潢雲門譔

方田

以御田
疇界域

今有田廣十五步從十六步問爲田幾何

答曰一畝

又有田廣十二步從十四步問爲田幾何

答曰一百六十八步

圖從十四
廣十二

潢按據注所云則舊有圖而今亡矣補之

方田

Let's denote the unknown quantities as x_1 , x_2 , and x_3 . These are the yields of one bundle of inferior, medium grade, and superior rice, respectively. We can then write the problem as:

$$x_1 + 2x_2 + 3x_3 = 39$$

$$x_1 + 3x_2 + 2x_3 = 34$$

$$3x_1 + 2x_2 + x_3 = 26$$

The problem then is to determine the values of x_1 , x_2 , and x_3 .

These are *linear* equations. No term has power other than 1.
 For example, there are no terms involving x_1^2 , or x_1x_2 , or $\sqrt{x_3}$.

1.1 Basic Definitions

- A *linear equation* in the variables x_1, \dots, x_n is an equation that can be written in the form

$$a_1x_1 + a_2x_2 + \dots + a_nx_n = b$$

where b and the coefficients a_1, \dots, a_n are real or complex numbers that are usually known in advance.

- A *system of linear equations* (or *linear system*) is a collection of one or more linear equations involving the same variables - say x_1, \dots, x_n .
- A *solution* of the system is a list of numbers (s_1, s_2, \dots, s_n) that makes each equation a true statement when the values s_1, s_2, \dots, s_n are substituted for x_1, x_2, \dots, x_n , respectively.
- The set of all possible solutions is called the *solution set* of the linear system.
- Two linear systems are called *equivalent* if they have the same solution set.
- A system of linear equations has
 1. no solution, or
 2. exactly one solution, or
 3. infinitely many solutions.
- A system of linear equations is said to be *consistent* if it has either one solution or infinitely many solutions.
- A system of linear equations is said to be *inconsistent* if it has no solution.

1.2 The Geometry of Linear Equations

Any list of numbers (s_1, s_2, \dots, s_n) can be thought of as a point in n -dimensional space, called a *vector space*. We call that vector space \mathbb{R}^n .

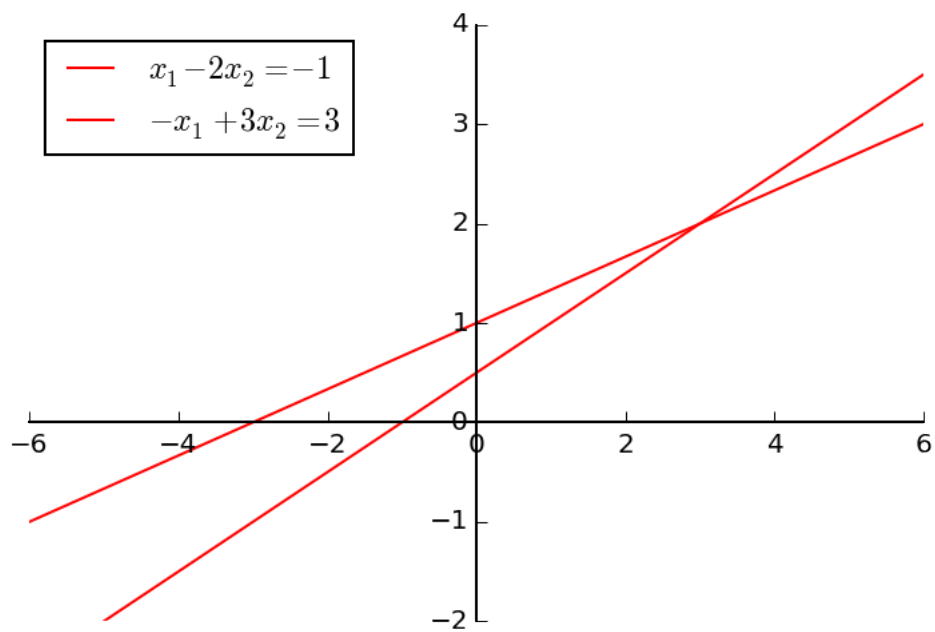
So if we are considering linear equations with n unknowns, the solutions are points in \mathbb{R}^n .

Now, any linear equation defines a point set with dimension one less than the space. For example:

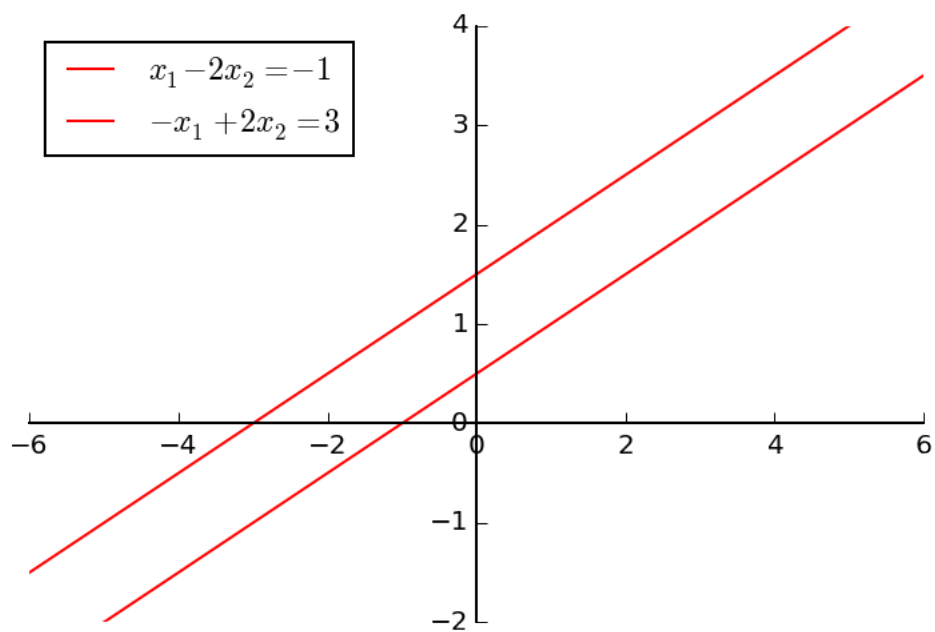
- if we are in 2-space (2 unknowns), a linear equation defines a line.
- if we are in 3-space (3 unknowns), a linear equation defines a plane.
- in higher dimensions, we refer to all such sets as *hyperplanes*.

Question: why does a linear equation define a point-set of dimension one less than the space?

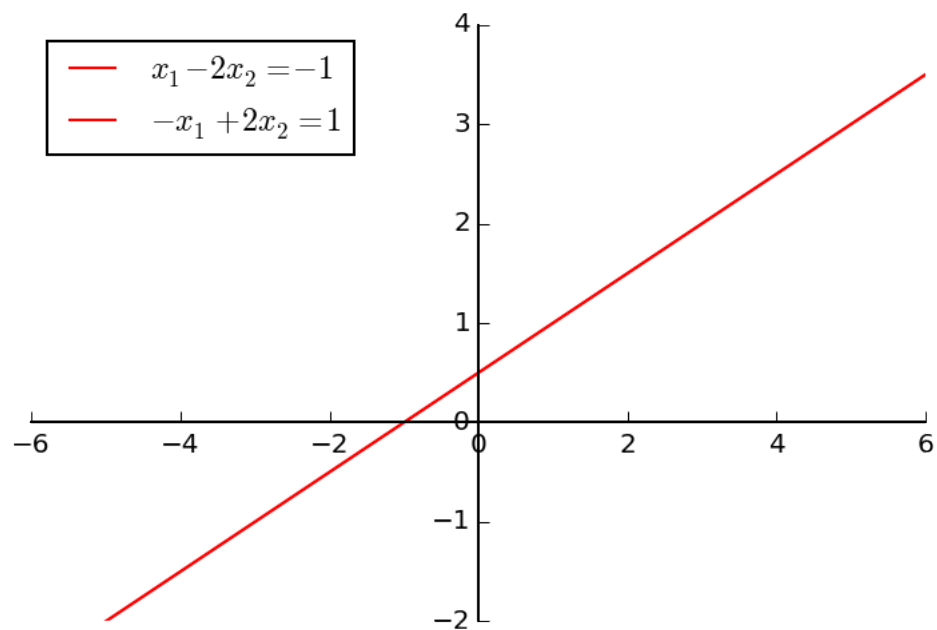
1.3 Some Examples in \mathbb{R}^2



This system of two equations has **exactly one** solution.

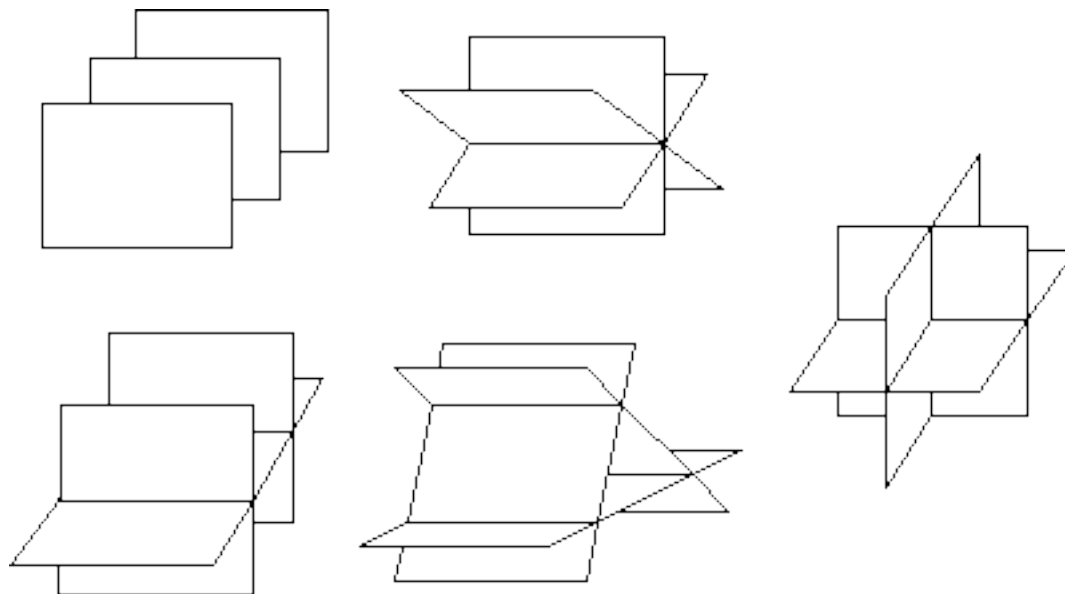


This system of two equations has **no** solutions.



This system of equations has **infinitely many** solutions.

1.4 Some Examples in \mathbb{R}^3



How many solutions are there in each of these cases?

1.5 The Matrices of a System

The essential information of a linear system can be recorded compactly in a rectangular array called a **matrix**. For the following system of equations,

$$\begin{array}{rcl} x_1 - 2x_2 + x_3 & = & 5 \\ 2x_2 - 8x_3 & = & -4 \\ 6x_1 + 5x_2 + 9x_3 & = & -4 \end{array}$$

the matrix

$$\begin{bmatrix} 1 & -2 & 1 \\ 0 & 2 & -8 \\ 6 & 5 & 9 \end{bmatrix}$$

is called the *coefficient matrix* of the system.

An **augmented matrix** of a system consists of the coefficient matrix with an added column containing the constants from the right sides of the equations.

For the same system of equations,

$$\begin{array}{rcl} x_1 - 2x_2 + x_3 & = & 5 \\ 2x_2 - 8x_3 & = & -4 \\ 6x_1 + 5x_2 + 9x_3 & = & -4 \end{array}$$

the matrix

$$\begin{bmatrix} 1 & -2 & 1 & 5 \\ 0 & 2 & -8 & -4 \\ 6 & 5 & 9 & -4 \end{bmatrix}$$

is called the *augmented matrix* of the system.

A matrix with m rows and n columns is referred to as “an $m \times n$ matrix” and is an element of the set $\mathbb{R}^{m \times n}$.

(Note that we always list the number of rows first, then the number of columns.)

1.6 Solving Linear Systems

To solve a linear system, we transform it into a *new* system which is equivalent to the old system, meaning it has the same solution set. However the new system is easier to solve.

We can make these transformations because of three facts.

Fact Number 1: Given a set of linear equations, we can **add one equation to another** without changing the solution set.

By definition, any solution of the old system makes each old equation true; therefore any solution of the old system makes each new equation true.

Example:

$$\begin{array}{rcl} 3x_1 + 2x_2 & = & -3 \\ -x_1 + 4x_2 & = & 2 \end{array}$$

has the same solution set as:

$$\begin{array}{rcl} 3x_1 + 2x_2 & = & -3 \\ 2x_1 + 6x_2 & = & -1 \end{array}$$

Fact Number 2: Another, more obvious fact is that we can **multiply any equation by a constant** without changing its meaning (and therefore the solution set).

Example:

$$3x = 2$$

has the same solution set as:

$$9x = 6$$

Fact Number 3: And an even more obvious fact is that we can **change the order** of the equations without changing anything.

Together, these three rules form a set of tools we can use to solve linear systems. Here is an example.

1.6.1 Step 1: Elimination

The process we'll describe consists of two steps: *Elimination* and *Backsubstitution*.

The goal of elimination is to eliminate terms to create a *triangular* matrix (or system). The basic operation we will repeatedly apply is to **add a multiple of one equation (row) to another**. We'll do this with the equations and the matrix side-by-side.

Here is the original system:

$$\begin{array}{rcl} x_1 - 2x_2 + x_3 & = & 5 \\ 2x_2 - 8x_3 & = & -4 \\ 6x_1 + 5x_2 + 9x_3 & = & -4 \end{array} \quad \begin{bmatrix} 1 & -2 & 1 & 5 \\ 0 & 2 & -8 & -4 \\ 6 & 5 & 9 & -4 \end{bmatrix}$$

The first stage of the process is called *elimination*. To begin: we add -6 times the first equation to the third equation:

$$\begin{array}{rcl} 6x_1 & +5x_2 & +9x_3 & = & -4 \\ + & -6x_1 & +12x_2 & -6x_3 & = & -30 \\ \hline & & 17x_2 & +3x_3 & = & -34 \end{array}$$

This gives us a new system.

$$\begin{array}{rcl} x_1 - 2x_2 + x_3 & = & 5 \\ 2x_2 - 8x_3 & = & -4 \\ 17x_2 + 3x_3 & = & -34 \end{array} \quad \begin{bmatrix} 1 & -2 & 1 & 5 \\ 0 & 2 & -8 & -4 \\ 0 & 17 & 3 & -34 \end{bmatrix}$$

Note that this is not the *same* system of equations, but it is *equivalent* – it has the same solution set.

Next, we multiply the second equation by 1/2 to get its leading coefficient to be 1:

$$\begin{array}{rcl} x_1 - 2x_2 + x_3 & = & 5 \\ x_2 - 4x_3 & = & -2 \\ 17x_2 + 3x_3 & = & -34 \end{array} \quad \begin{bmatrix} 1 & -2 & 1 & 5 \\ 0 & 1 & -4 & -2 \\ 0 & 17 & 3 & -34 \end{bmatrix}$$

Next, we multiply the second equation by -17 and add it to the third equation:

$$\begin{array}{rcl} x_1 - 2x_2 + x_3 & = & 5 \\ x_2 - 4x_3 & = & -2 \\ 72x_3 & = & 0 \end{array} \quad \begin{bmatrix} 1 & -2 & 1 & 5 \\ 0 & 1 & -4 & -2 \\ 0 & 0 & 72 & 0 \end{bmatrix}$$

And next we can divide the third equation by 72 to get its leading coefficient equal to 1:

$$\begin{array}{rcl} x_1 - 2x_2 + x_3 & = & 5 \\ x_2 - 4x_3 & = & -2 \\ x_3 & = & 0 \end{array} \quad \begin{bmatrix} 1 & -2 & 1 & 5 \\ 0 & 1 & -4 & -2 \\ 0 & 0 & 1 & 0 \end{bmatrix}$$

We have now put the system and matrix into *triangular* form. In a triangular matrix, all values below the diagonal are zero.

1.6.2 Step 2: Backsubstitution

At this point, the process shifts to *backsubstitution*. We now have the value for one variable, and we will substitute it into other equations to simplify them and get values for the other variables.

Although we think of it as a somewhat different stage, in reality it still comes down to applying the three rules.

First, we substitute the value of x_3 into the equations above it. This is actually multiplying equation 3 by the proper value and adding it to equations above it.

$$\begin{array}{rcl} x_1 - 2x_2 & = & 5 \\ x_2 & = & -2 \\ x_3 & = & 0 \end{array} \quad \begin{bmatrix} 1 & -2 & 0 & 5 \\ 0 & 1 & 0 & -2 \\ 0 & 0 & 1 & 0 \end{bmatrix}$$

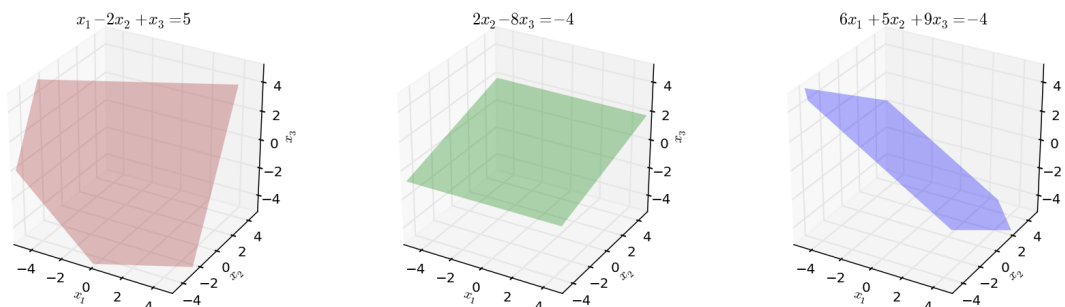
Next, we do the same thing with equation 2, substituting it into equation 1 above it:

$$\begin{array}{rcl} x_1 & = & 1 \\ x_2 & = & -2 \\ x_3 & = & 0 \end{array} \quad \begin{bmatrix} 1 & 0 & 0 & 1 \\ 0 & 1 & 0 & -2 \\ 0 & 0 & 1 & 0 \end{bmatrix}$$

Now we can **read off the solution**: it is $x_1 = 1$, $x_2 = -2$, $x_3 = 0$. Notice the particular form of the resulting matrix: ones on the diagonal, zeros above and below each 1.

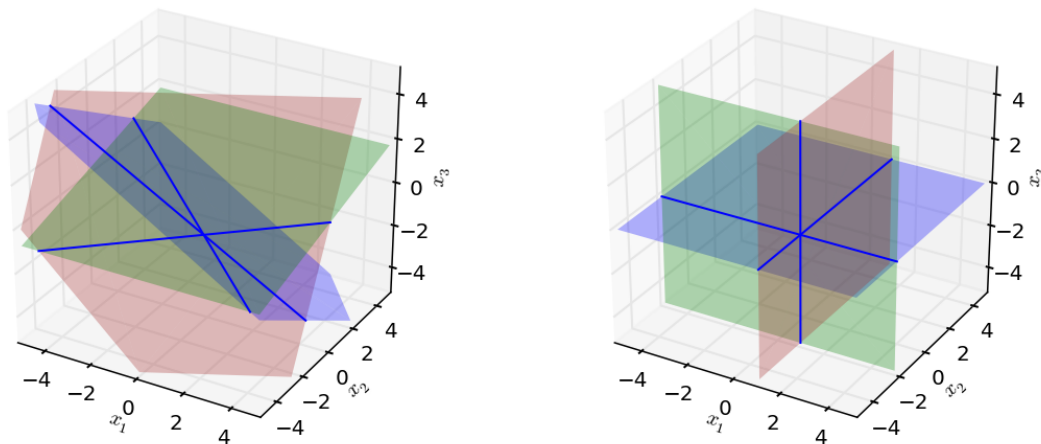
Let's get a sense of this process geometrically.

Here are the three starting equations:



Now let's compare the starting point and the finishing point:

$$\begin{array}{rcl} x_1 - 2x_2 + x_3 & = & 5 \\ 2x_2 - 8x_3 & = & -4 \\ 6x_1 + 5x_2 + 9x_3 & = & -4 \end{array} \quad \rightarrow \quad \begin{array}{rcl} x_1 & = & 1 \\ x_2 & = & -2 \\ x_3 & = & 0 \end{array}$$



$$\begin{bmatrix} 1 & -2 & 1 & 5 \\ 0 & 2 & -8 & -4 \\ 6 & 5 & 9 & -4 \end{bmatrix} \quad \rightarrow \quad \begin{bmatrix} 1 & 0 & 0 & 1 \\ 0 & 1 & 0 & -2 \\ 0 & 0 & 1 & 0 \end{bmatrix}$$

Notice how all the planes have shifted, but **they still intersect in the same point**. This is the *geometric* interpretation of **equivalent** systems.

1.7 Verifying the Solution

- It's important that, once you have solved a system, you *verify* the solution
- i.e., go back and confirm that what you have computed, in fact meets the original requirements.

So, in our case here is the original system and its solution:

$$\begin{array}{rcl} x_1 - 2x_2 + x_3 & = & 5 \\ 2x_2 - 8x_3 & = & -4 \\ 6x_1 + 5x_2 + 9x_3 & = & -4 \end{array} \quad \rightarrow \quad \begin{array}{rcl} x_1 & = & 1 \\ x_2 & = & -2 \\ x_3 & = & 0 \end{array}$$

We can verify by substitution:

$$\begin{array}{rcl} 1 - 2(-2) + 0 & = & 5 \\ 2(-2) - 8(0) & = & -4 \\ 6(1) + 5(-2) + 9(0) & = & -4 \end{array}$$

The solution $(1, -2, 0)$ makes each equation true. **Confirmed!**

1.8 Row Equivalence

OK, let's step back and formalize what we have done.

Elementary Row Operations are the following: 1. (Replacement) Replace one row by the sum of itself and a multiple of another row. 2. (Interchange) Interchange two rows. 3. (Scaling) Multiply all entries in a row by a nonzero constant.

Two matrices are called **row equivalent** if there is a sequence of elementary row operations that transforms one matrix into the other.

If the augmented matrices of two linear systems are row equivalent, then the two systems **have the same solution set**.

1.9 Fundamental Questions

When presented with a linear system, we always need to ask two fundamental questions:

1. Is the system *consistent*; that is, does at least one solution exist?
2. If a solution exists, is there only one; that is, is the solution *unique*?

These really are fundamental; we will see that the answers to these questions have far-reaching implications.

1.10 Recognizing an Inconsistent System

Consider the following system:

$$\begin{array}{rcl} x_2 - 4x_3 & = & 8 \\ 2x_2 - 3x_3 & = & 1 \\ 5x_1 - 8x_2 + 7x_3 & = & -20 \end{array}$$

whose augmented matrix is:

$$\left[\begin{array}{ccc|c} 0 & 1 & -4 & 8 \\ 2 & -3 & 2 & 1 \\ 5 & -8 & 2 & -20 \end{array} \right]$$

Let's apply our row reduction procedure to this matrix.

First, we'll interchange rows 1 and 2:

$$\begin{bmatrix} 2 & -3 & 2 & 1 \\ 0 & 1 & -4 & 8 \\ 5 & -8 & 2 & -20 \end{bmatrix}$$

Next, we'll eliminate the $5x_1$ term in the third equation by adding $-5/2$ times row 1 to row 3:

$$\begin{bmatrix} 2 & -3 & 2 & 1 \\ 0 & 1 & -4 & 8 \\ 0 & -1/2 & 2 & -45/2 \end{bmatrix}$$

Next, we use the x_2 term in the second equation to eliminate the $-(1/2)x_2$ term from the third equation (that is, add $1/2$ times row 2 to row 3).

$$\begin{bmatrix} 2 & -3 & 2 & 1 \\ 0 & 1 & -4 & 8 \\ 0 & 0 & 0 & -37/2 \end{bmatrix}$$

This matrix is now in triangular form:

$$\begin{bmatrix} 2 & -3 & 2 & 1 \\ 0 & 1 & -4 & 8 \\ 0 & 0 & 0 & -37/2 \end{bmatrix}$$

What does it mean? In particular, what does the last row say?

The last row stands for the equation:

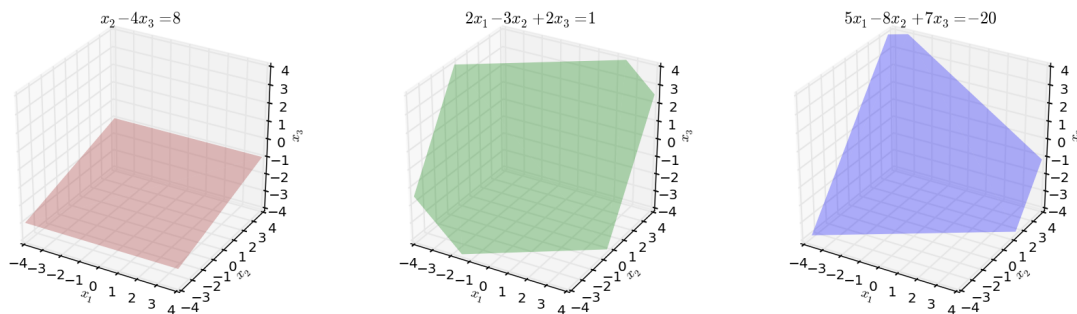
$$0x_1 + 0x_2 + 0x_3 = -37/2.$$

Clearly, this equation has *no* solution. Now, we know that row reductions never change the solution set of a system. So, the original set of equations also has *no* solution. It is **inconsistent**.

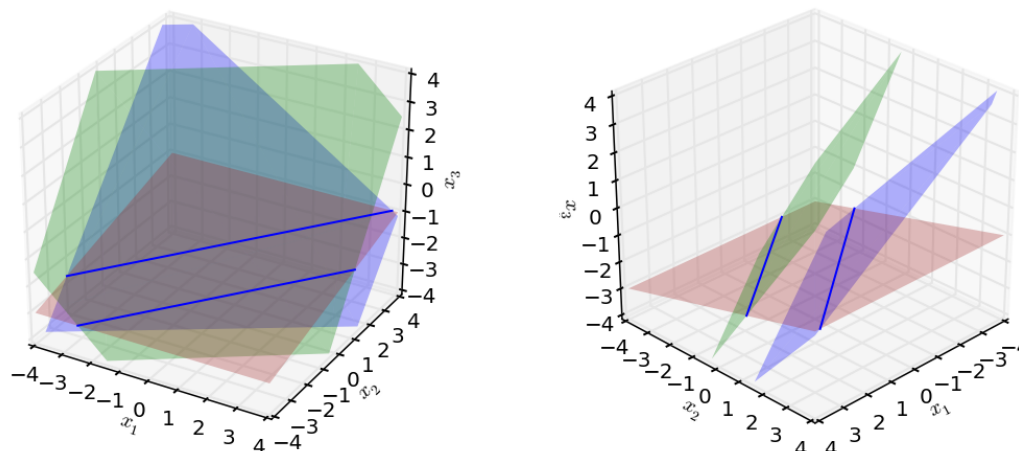
We can conclude that an inconsistent system will lead, by row reductions, to a system containing the equation $0 = k$ for some nonzero k .

1.11 Geometric Interpretation of Inconsistency

Here are our original equations, as hyperplanes:



Here are two views of all the hyperplanes. The right hand view is rotated 90 degrees to the left.



These plots illustrate that the two intersection lines are parallel. So there is *no point that lies in all the hyperplanes*. That is the geometric interpretation of inconsistency.

1.12 Summary

Our entry into linear algebra has been through the solution of systems of linear equations.

- We used a tabular representation called a matrix to represent the linear system
- The solution method uses matrix row reductions: exchanging rows, scaling rows, or adding rows.
- The solution method has two stages: elimination and backsubstitution.

We observed some basic properties of linear systems:

- They can be consistent or inconsistent.
- If consistent, they can have a single solution or an infinite number of solutions.

We thought geometrically about linear systems and their solutions:

- A linear equation defines a hyperplane
- In a consistent system, all hyperplanes intersect in one or more points
- In an inconsistent system, all hyperplanes do not intersect in any single point
- The solution method we used creates hyperplanes that intersect in the same point set as the original hyperplanes