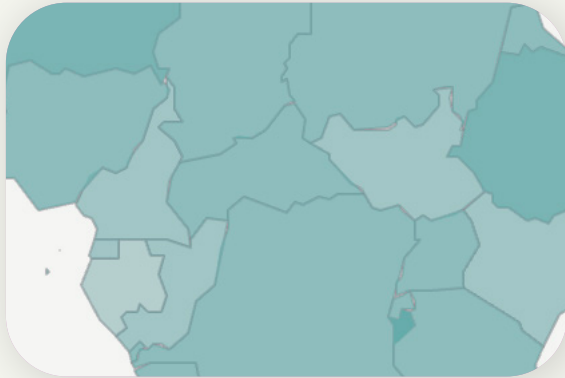


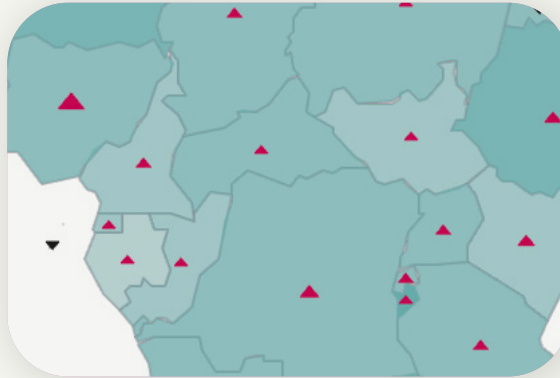
Nutrition and Food Security around the world

DESIGN SUMMARY



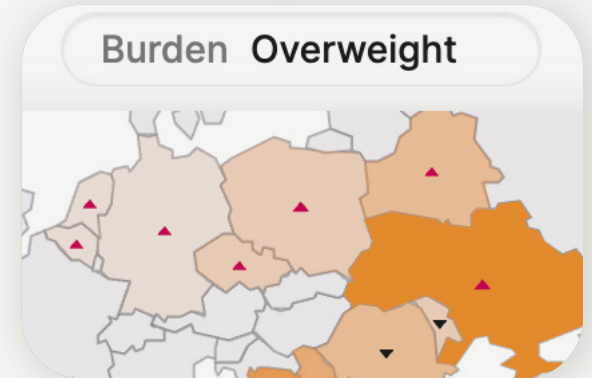
Choropleth

Prevalence between countries



Proportional Symbol

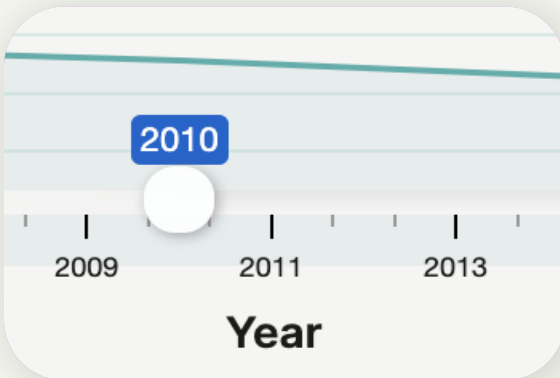
Yearly change between countries



Burden Overweight

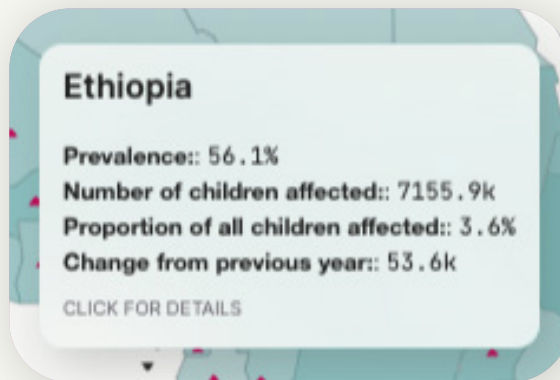
Multi-contextual

Contrasting hue between contexts



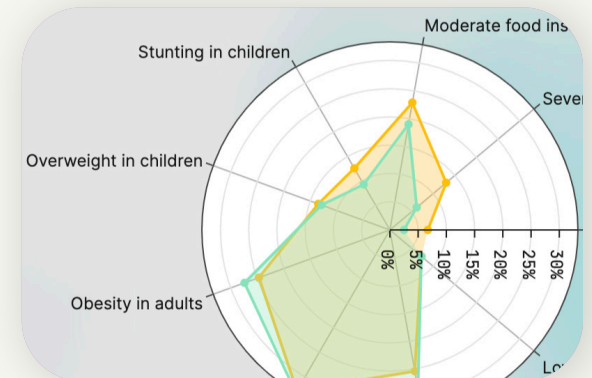
Temporal slider

Step through differences across years



Tooltip

Detailed statistics on mouse hover



Polar Scatter (Radar)

Multi-attribute detail per country

Nutrition and Food Security around the world

DATA SOURCES



UNICEF Malnutrition Dataset

UNICEF DATAWAREHOUSE

Provides year on year Stunting and Overweight data used on the Map View.

<https://data.unicef.org/topic/nutrition/malnutrition/>



The State of Food Security and Nutrition in the World Report 2022

FAO, UNICEF

Provides multi-attribute data for each country in the Detailed View. Extracted from Annex 1A of the report.

<https://data.unicef.org/topic/nutrition/malnutrition/>