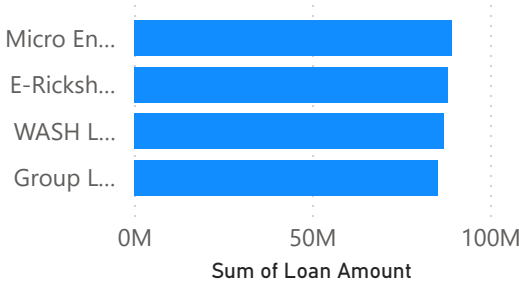
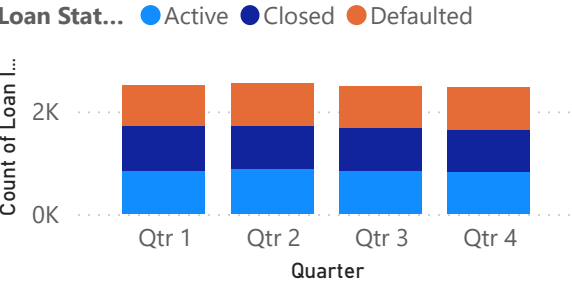


EFFECTIVENESS PERFORMANCE ANALYSIS

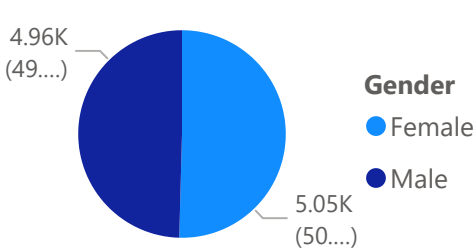
"Loan Type vs Total Disbursed Amount



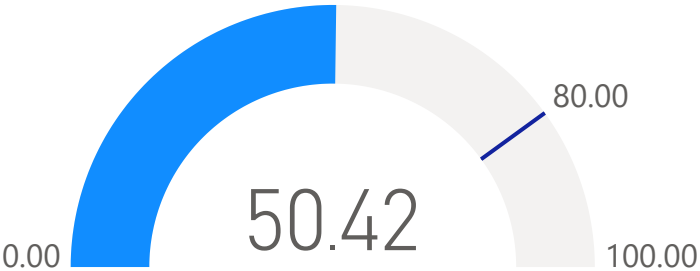
Count of Loan ID by Quarter and Loan Status



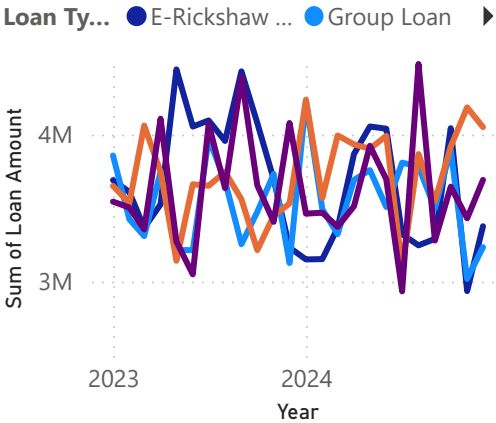
Count of Gender by Gender



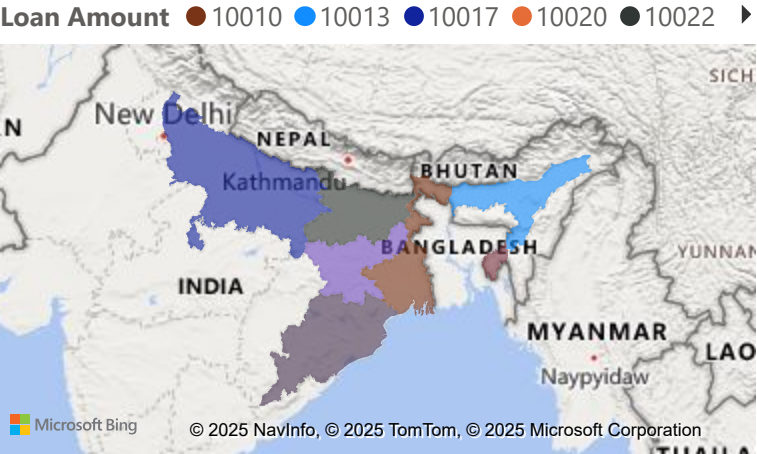
Average of Customer Loyalty Score



Sum of Loan Amount by Year, Month and Loan Type



state and Loan Amount



Full Name	f EMI Amount	Sum of Days Overdue	First Loan Status	Earliest Latest Pay
Kanur Das	92,520.47	305	Active	06 August 2023
Priya Yadav	84,924.60	358	Active	31 July 2023
Priya Verma	1,07,308.83	377	Active	08 October 2023
Priya Singh	77,714.81	290	Active	24 July 2023
Priya Sharma	66,223.99	268	Active	09 July 2023
Priya Roy	85,946.17	412	Active	26 May 2023
Priya Mondal	96,016.93	344	Active	13 May 2023
Priya Mandal	98,391.36	242	Active	10 May 2023
Priya Kumar	88,210.53	337	Active	18 June 2023
Priya Jha	67,892.46	350	Active	28 April 2023
Priva Das	1,24,730.42	348	Active	11 May 2023
Total	81,59,611.18	70475	Active	08 January 2023

349M

Total Loan Amount

10K

Total Customers

699.75

Average CIBIL

699.75

Average CIBIL

0.47

Overdue %

175.46M

Sum of Total Outstanding Amount

Apply all slicers

Apply all slicers

Loan Officer ID
All

Loan Type
All

Branch ID
All

Month
All

state
All

City
All