


Start Screen

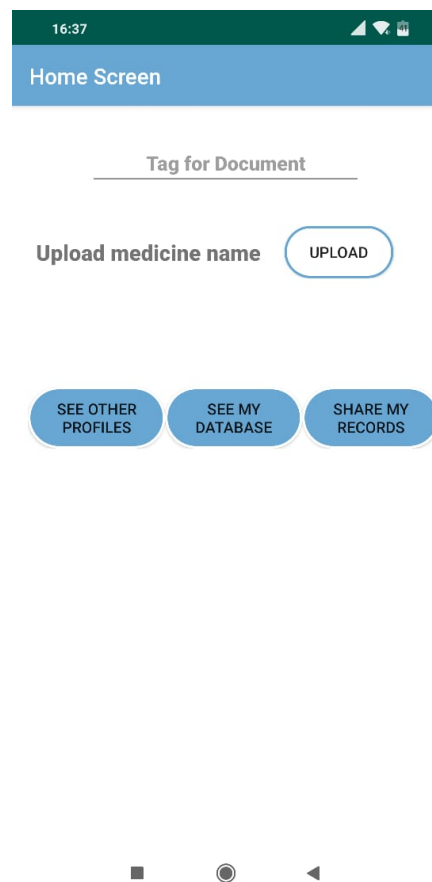
Shaurya Singh



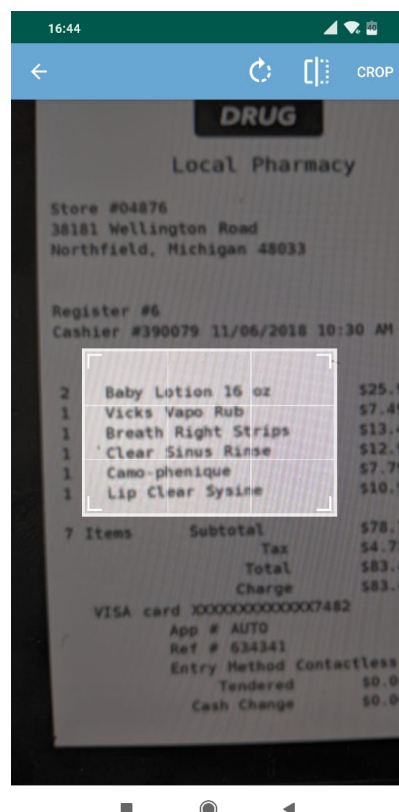
Enter Login Information

An email input field with a rounded rectangular border. It contains a small envelope icon on the left and the placeholder text 'Email'.A password input field with a rounded rectangular border. It contains a small lock icon on the left and the placeholder text 'Password'.A blue button with rounded corners and a subtle drop shadow. The word 'LOGIN' is centered in white, uppercase letters.A blue button with rounded corners and a subtle drop shadow. The word 'REGISTER' is centered in white, uppercase letters.

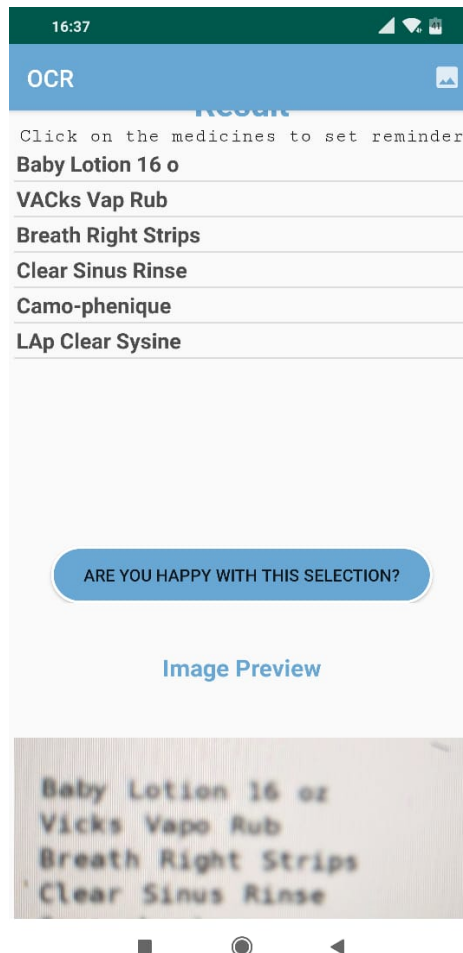
Home Page, Various Functionalities



Upload your pharmacy receipt. Crop the area for medicines



List of medicines in the receipt is automatically detected and retrieved.



View all your past medical records with the tags assigned.



Share your medical record history with family members or other doctors for better diagnosis.

