

POWER BI DASH BOARD

Year Filter

All

Country Filter

All

Month Filter

Multiple selections

SegmentFilter

All



9.52M

Sum of Profit

660.10K

Sum of Units Sold

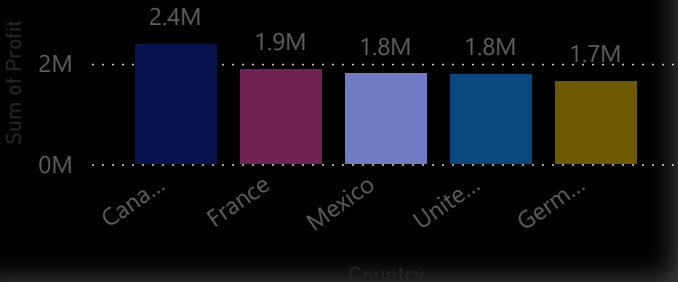
71.07M

Sum of Sales

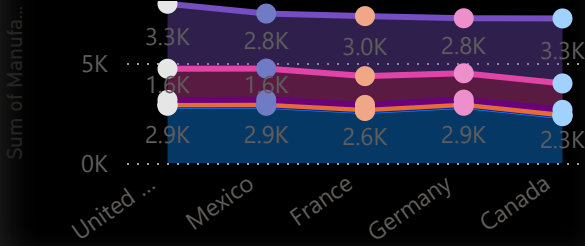
46K

Sum of Sale Price

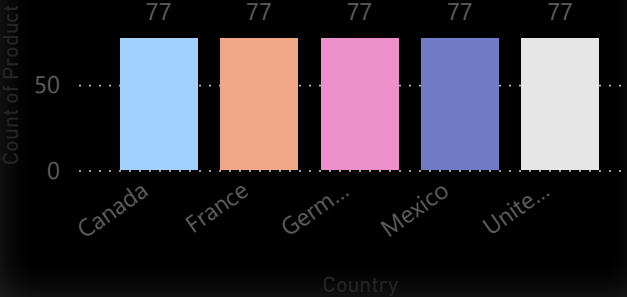
Sum of Profit by Country



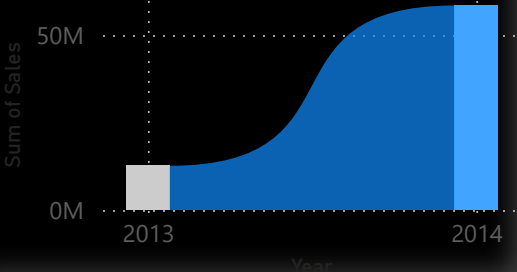
Sum of Manufacturing Price by Country and Product



Count of Product by Country



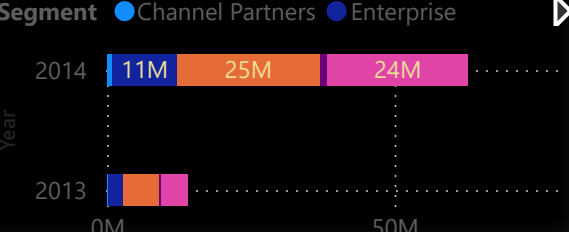
Sum of Sales by Year



Sum of Sale Price by Year



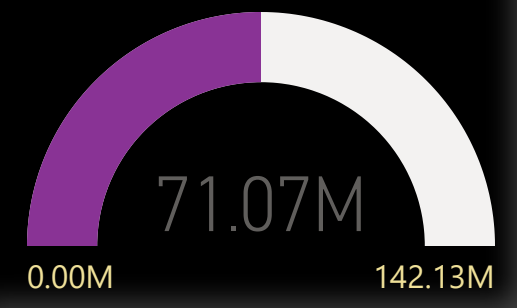
Sum of Gross Sales by Year and Segment



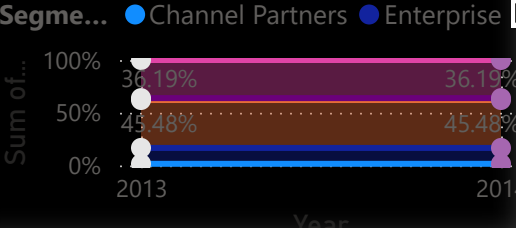
Sum of Gross Sales by Year



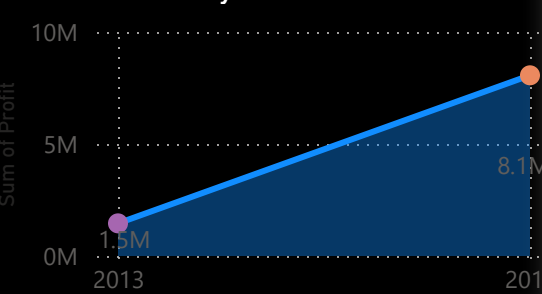
Sum of Sales



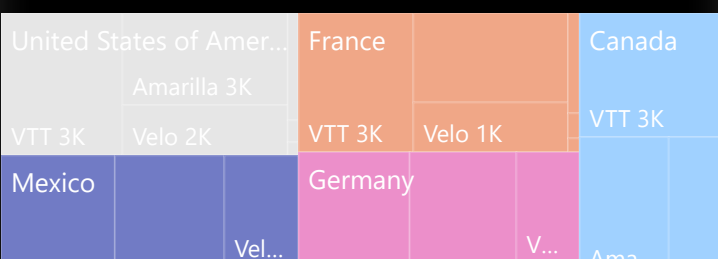
Sum of Sale Price by Year and Segment



Sum of Profit by Year



Sum of Manufacturing Price by Country and Product



SALES ANALYSIS DASH BOARD

Country Filter

All

Month Filter

Multiple selections

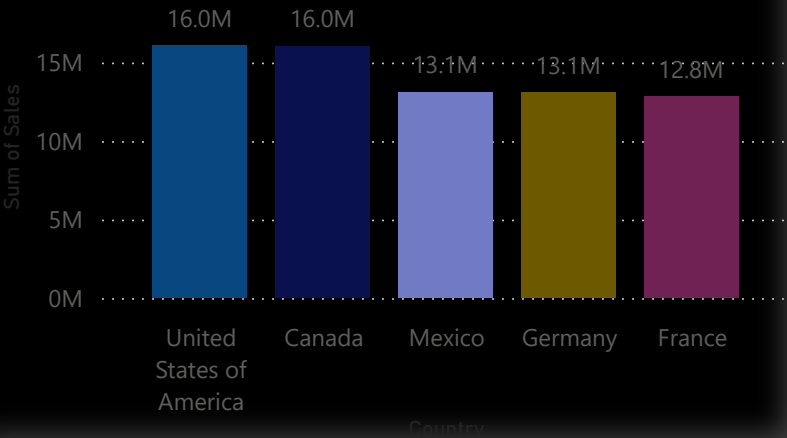
SegmentFilter

All

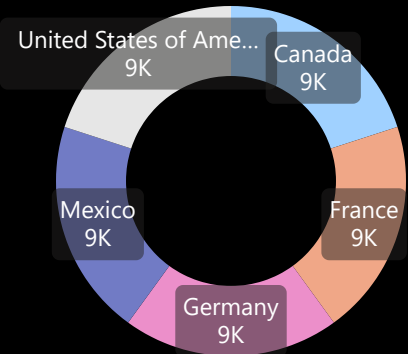
Year Filter

All

Sum of Sales by Country



Sum of Sale Price by Country



71.07M

Sum of Sales

660.10K

Sum of Units Sold

5.75M

Sum of Discounts

46K

Sum of Sale Price

Sales Analysis

Country

Canada

Segment

Government

Year

2014

Month Name

July

Product

Sum of Sales
7,10,66,468.28

United States of Am...
1,60,48,865.55

Canada
1,60,27,167.41

Mexico
1,31,02,000.83

Small Business
64,97,289.00

Government
64,49,122.01

Enterprise
25,04,402.50

2014
51,36,723.38

2013
13,12,398.63

February
7,14,582.72

July
6,75,482.28

April
4,05,924.30

Paseo
6,55,551.75

VTT
14,713.50

Carretera
5,217.03

Country Filter

All

Month Filter

Multiple selections

SegmentFilter

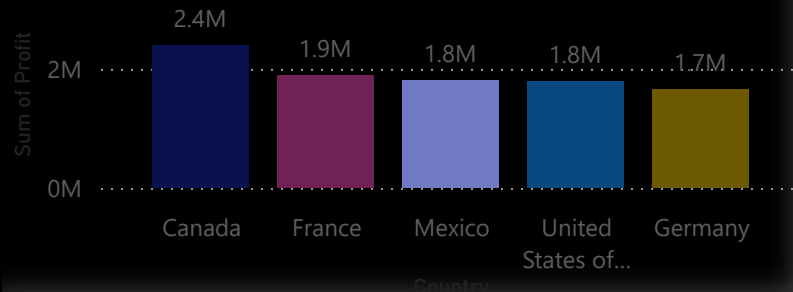
All

Year Filter

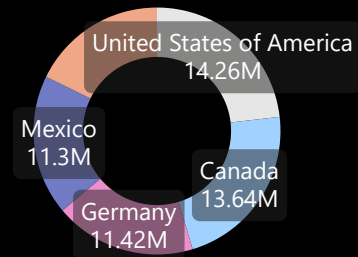
All

PROFIT ANALYSIS DASH BOARD

Sum of Profit by Country



Sum of COGS by Country



9.52M

Sum of Profit

660.10K

Sum of Units Sold

5.75M

Sum of Discounts

46K

Sum of Sale Price

Profit Analysis

Country

France

Segment

Channel Partners

Year

2014

Month Name

January

Product

VTT

