

1/2/2018

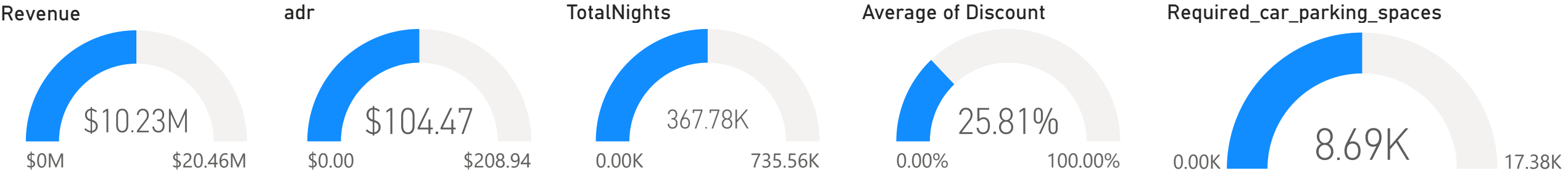
9/14/2020

hotel

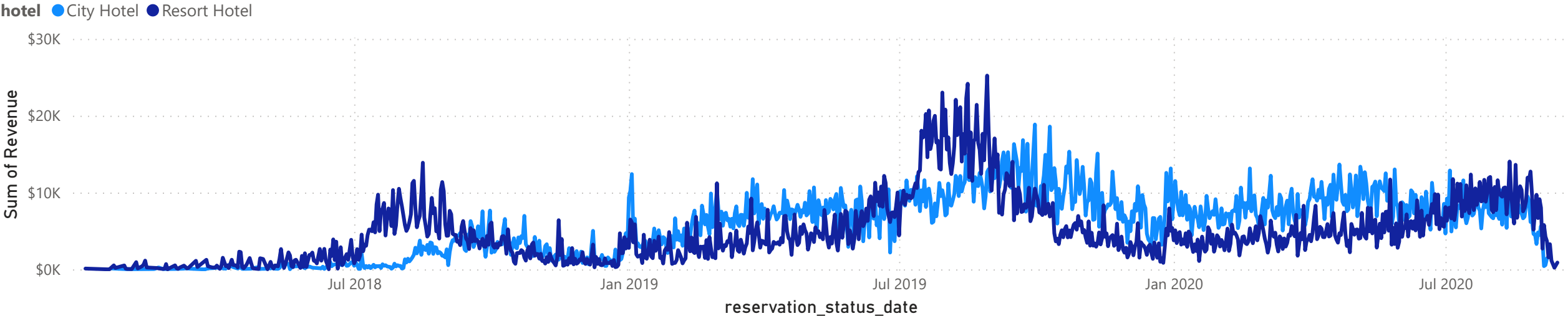
All

country

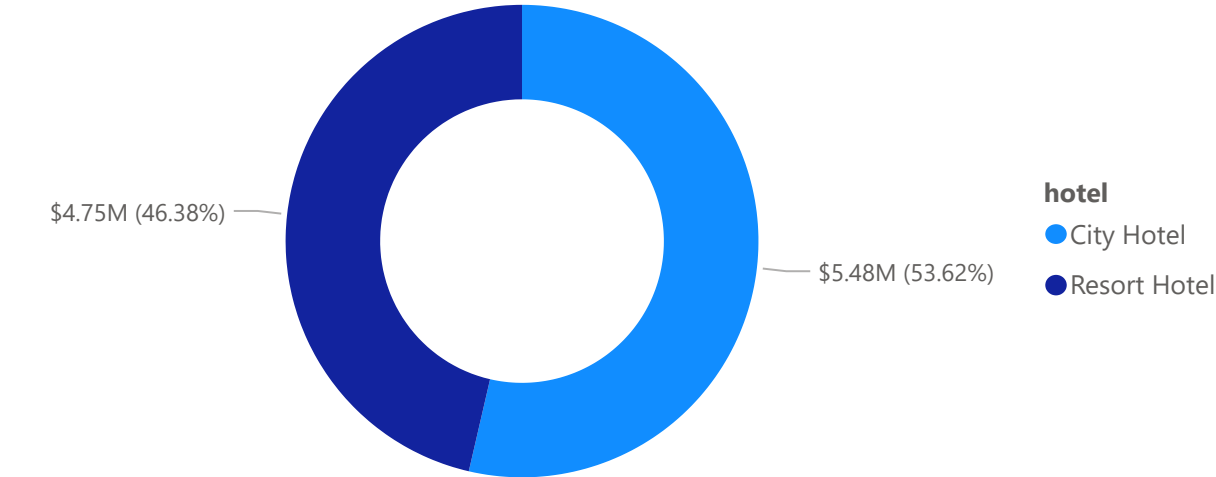
All



Sum of Revenue by reservation_status_date and hotel



Sum of Revenue by hotel



Year	Sum of Revenue	Sum of required_car_parking_spaces	Parking Percentage
<div>2018</div>	\$1,227,653.511500011	1,283.00	2.49%
City Hotel	\$425,283.0549999982	185.00	0.95%
Resort Hotel	\$802,370.4564999996	1,098.00	3.43%
<div>2019</div>	\$5,490,161.455499928	5,161.00	2.50%
City Hotel	\$3,035,949.013499984	1,384.00	1.29%
Resort Hotel	\$2,454,212.441999988	3,777.00	3.80%
<div>2020</div>	\$3,512,222.125499906	2,248.00	2.05%
City Hotel	\$2,023,758.283499971	532.00	0.88%
Resort Hotel	\$1,488,463.84200001	1,716.00	3.51%
Total	\$10,230,037.09249984	8,692.00	2.36%