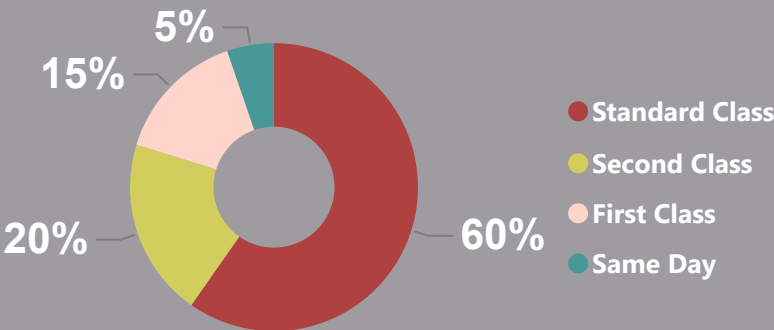


GLOBAL SALES PERFORMANCE

Shipping Mode Distribution



25K
TRANSACTION



9.48M
TOTAL SALE

Select all

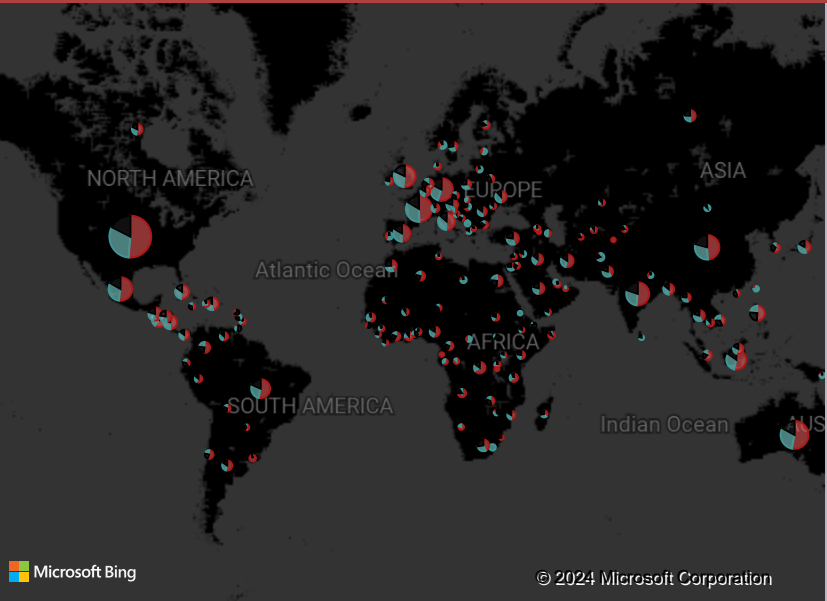
2011

2012

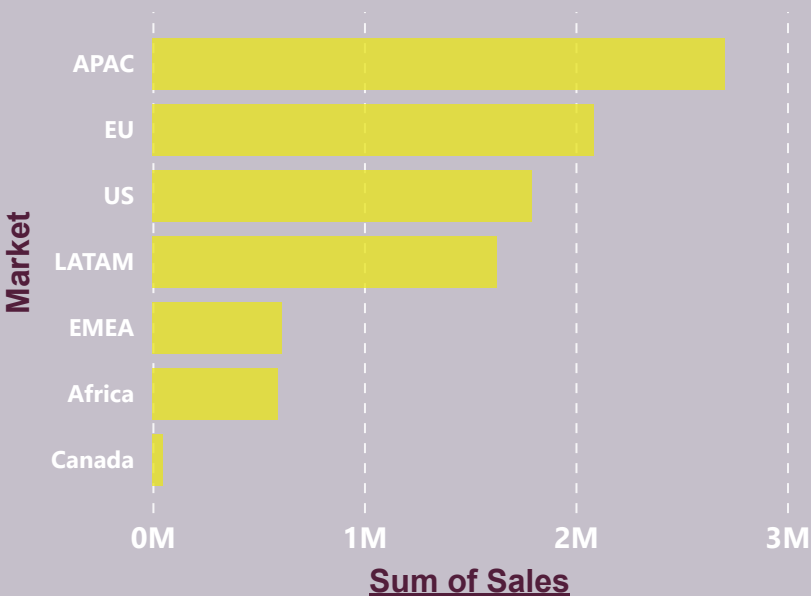
2013

2014

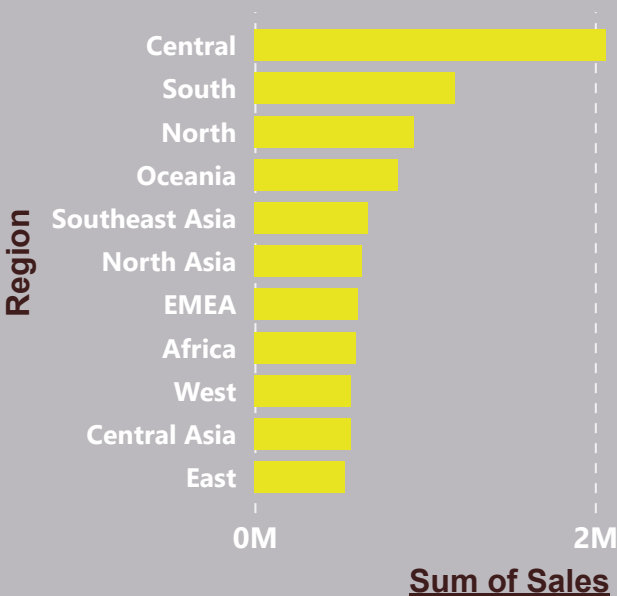
Country by Sales



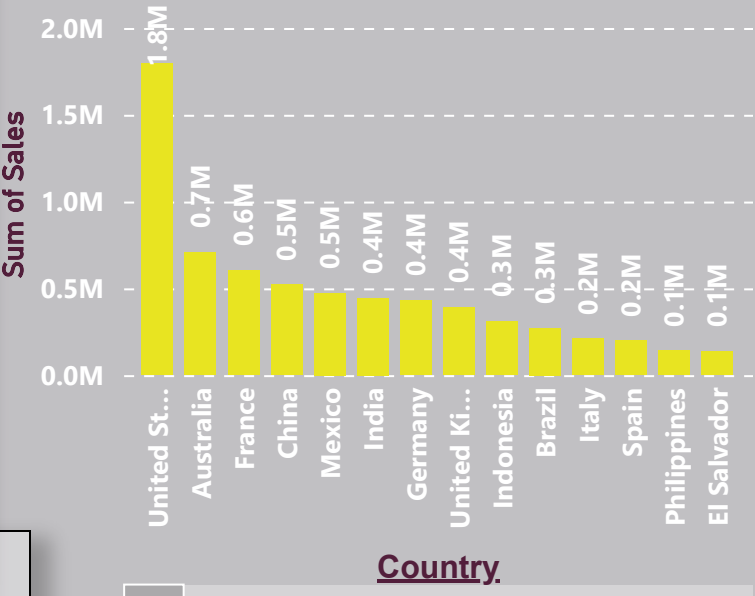
Market by Sales



Region by Sales



Country by Sales





1.09M
TOTAL PROFIT

GLOBAL SALES PERFORMANCE

Select all

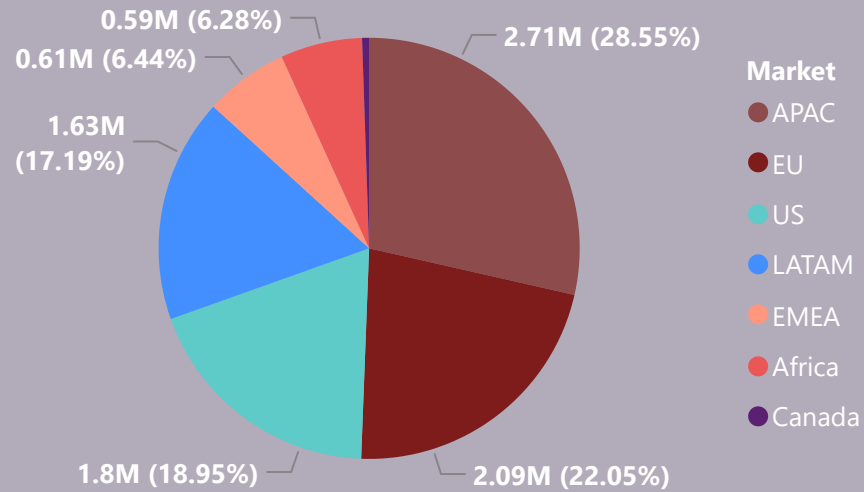
2011

2012

2013

2014

Region by Sales



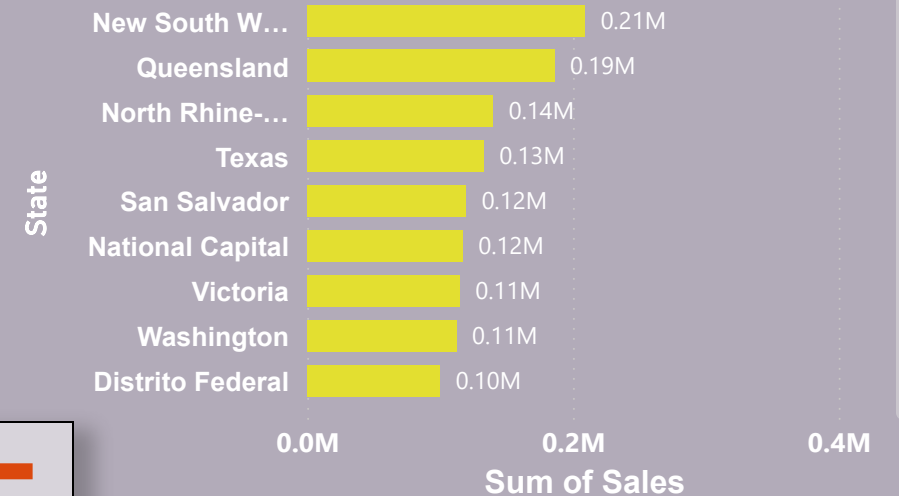
Market by Sales



City by Sales



State by Sales



Tables for all the Visualizations

Market by sales		Ship Mode		Region by sales		market by sales	
Market	Sum of Sales	Market	SHIP MODE COUNT	Region	Sum of Sales	Country	Sum of Sales
Africa	594,860.22			Africa	594,860.22	Afghanistan	17,643.18
APAC	2,705,846.46	Africa	2232	Canada	50,902.44	Albania	3,494.46
Canada	50,902.44	APAC	5437	Caribbean	237,372.95	Algeria	28,143.48
EMEA	610,008.36	Canada	201	Central	2,066,692.21	Angola	19,702.92
EU	2,089,399.67	EMEA	2462	Central Asia	568,653.75	Argentina	43,197.99
LATAM	1,629,409.26	EU	4593	East	529,490.71	Armenia	114.69
US	1,795,852.79	LATAM	5119	EMEA	610,008.36	Australia	708,193.37
Total	9,476,279.20	US	4991	Total	9,476,279.20	Austria	67,743.36
		Total	25035			Azerbaijan	4,746.03

Market by sales		city by sales		State by sales	
Market	Sum of Sales	City	Sum of Sales	State	Sum of Sales
Africa	594,860.22	Aachen	3,282.56	Abia	692.42
APAC	2,705,846.46	Aalen	979.70	Abruzzi	5,738.43
Canada	50,902.44	Aalst	138.69	Abuja Capital Territory	38.02
EMEA	610,008.36	Aba	692.42	Aceh	272.98
EU	2,089,399.67	Abadan	1,209.09	Acre	638.62
LATAM	1,629,409.26	Abakaliki	21.98	Ad Dawhah	3,364.23
US	1,795,852.79	Abbeville	85.80	Adamaoua	730.50
Total	9,476,279.20	Abbotsford	106.80	Adamawa	154.85
		Total	9,476,279.20	Total	9,476,279.20

market by sales	
Country	Sum of Sales
Afghanistan	17,643.18
Albania	3,494.46
Algeria	28,143.48
Angola	19,702.92
Argentina	43,197.99
Armenia	114.69
Australia	708,193.37
Austria	67,743.36
Azerbaijan	4,746.03
Bahrain	625.02
Bangladesh	55,685.19
Barbados	5,410.54
Belarus	9,768.09
Belgium	36,769.02
Benin	5,373.90
Bolivia	8,426.80
Bosnia and Herzegovina	2,006.43
Brazil	271,810.29
Total	9,476,279.20