

Year-To-Date Sales Dashboard

Delish


Jucies

Yummies

\$9M

Total Amount

YTD Trend



\$4M

Total Cost



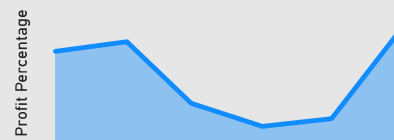
\$5M

Total Profit

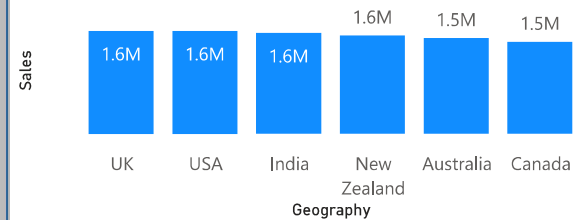


54.2%

Profit Percentage



Sales by Country



Our People

Sales person	Picture	Total Profit	Profit Percentage	Target Met?
Wilone O'Kielt		\$2,60,321	53.9%	👍
Rafaelita Blaksland		\$2,77,668	57.5%	👍
Oby Sorrel		\$2,39,422	52.6%	👍
Marney O'Breen		\$2,02,019	48.8%	👎
Madelene Upcott		\$2,50,529	53.8%	👍
Kelci Walkden		\$2,64,787	52.4%	👍
Total		\$50,70,240	54.2%	👍

Our Products

Product	Amount	Target Met?
50% Dark Bites	375228	👍
70% Dark Bites	421134	👍
85% Dark Bars	435939	👎
99% Dark & Pure	439628	👍
After Nines	435197	👎
Almond Choco	388668	👍
Baker's Choco Chips	395612	👎
Caramel Stuffed Bars	428183	👍
Choco Coated Almonds	431606	👍
Drinking Coco	453572	👎
Eclairs	389767	👎
Fruit & Nut Bars	433713	👍
Manuka Honey Choco	431655	👍
Milk Bars	412720	👍
Mint Chip Choco	431935	👍
Orange Choco	459263	👍
Organic Choco Syrup	456967	👎
Peanut Butter Cubes	417760	👍
Raspberry	380142	👍
Total	9354282	👍