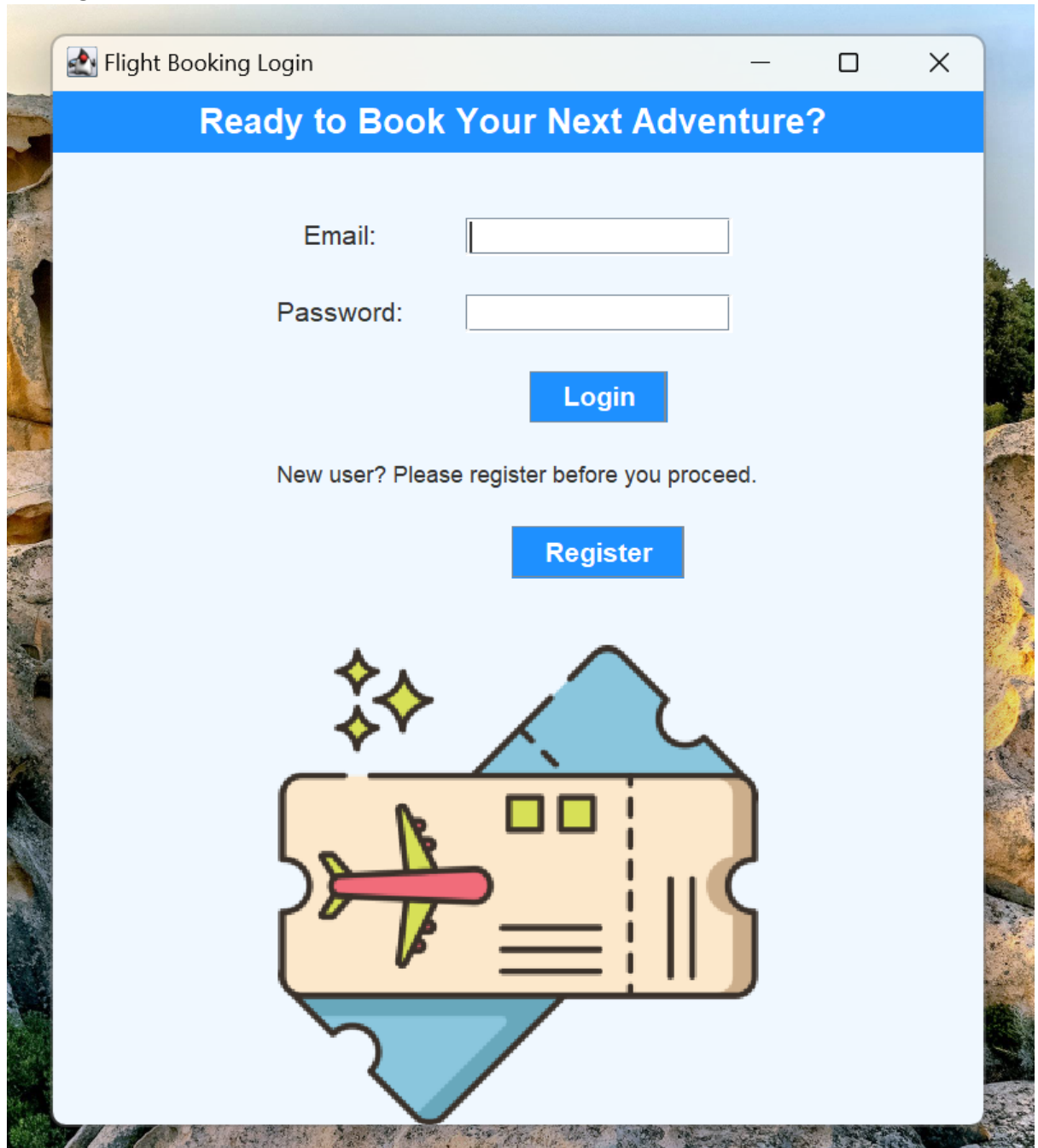


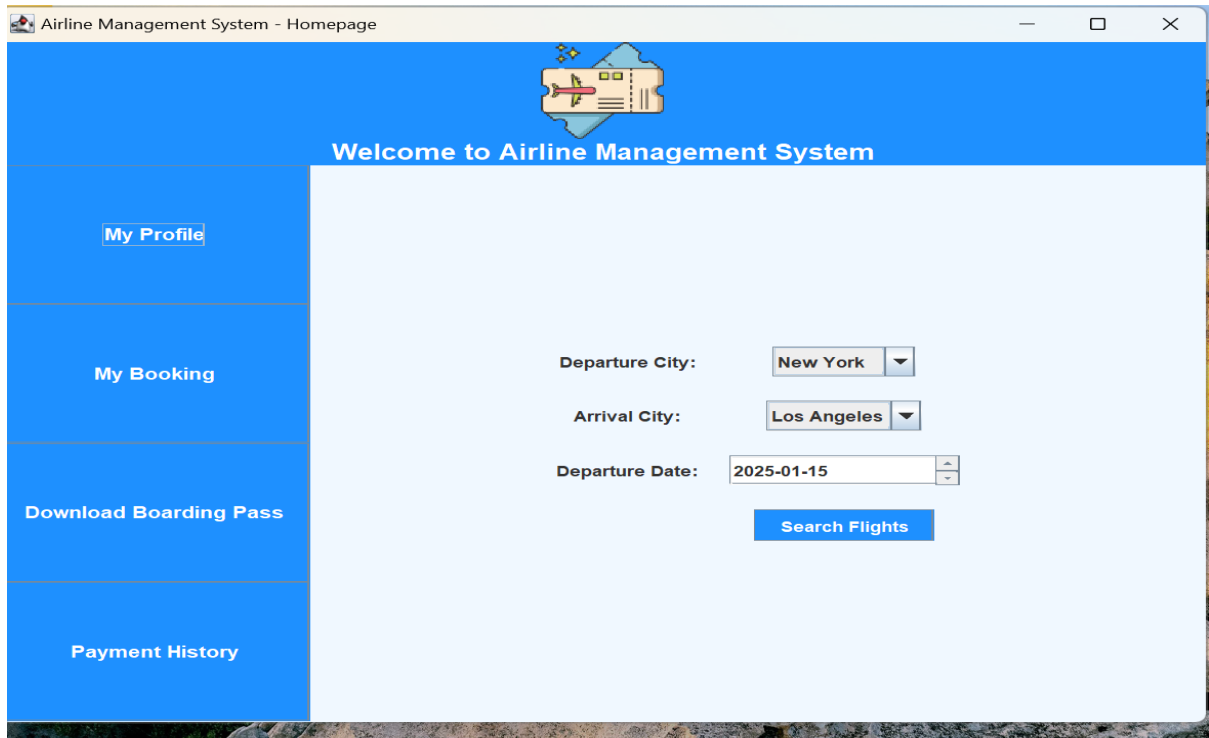
# Airplane Management System

## Steps to run the application with Screenshots

### 1. Run Login Class



## 2. Homepage for Users



A screenshot of a web browser window titled "Airline Management System - Homepage". The page has a blue header with a ticket icon and the text "Welcome to Airline Management System". On the left is a blue sidebar with four buttons: "My Profile", "My Booking", "Download Boarding Pass", and "Payment History". The main content area is light blue and contains a flight search form with dropdowns for "Departure City" (New York) and "Arrival City" (Los Angeles), a date picker for "Departure Date" (2025-01-15), and a "Search Flights" button.

Airline Management System - Homepage

Welcome to Airline Management System

My Profile

My Booking

Download Boarding Pass

Payment History

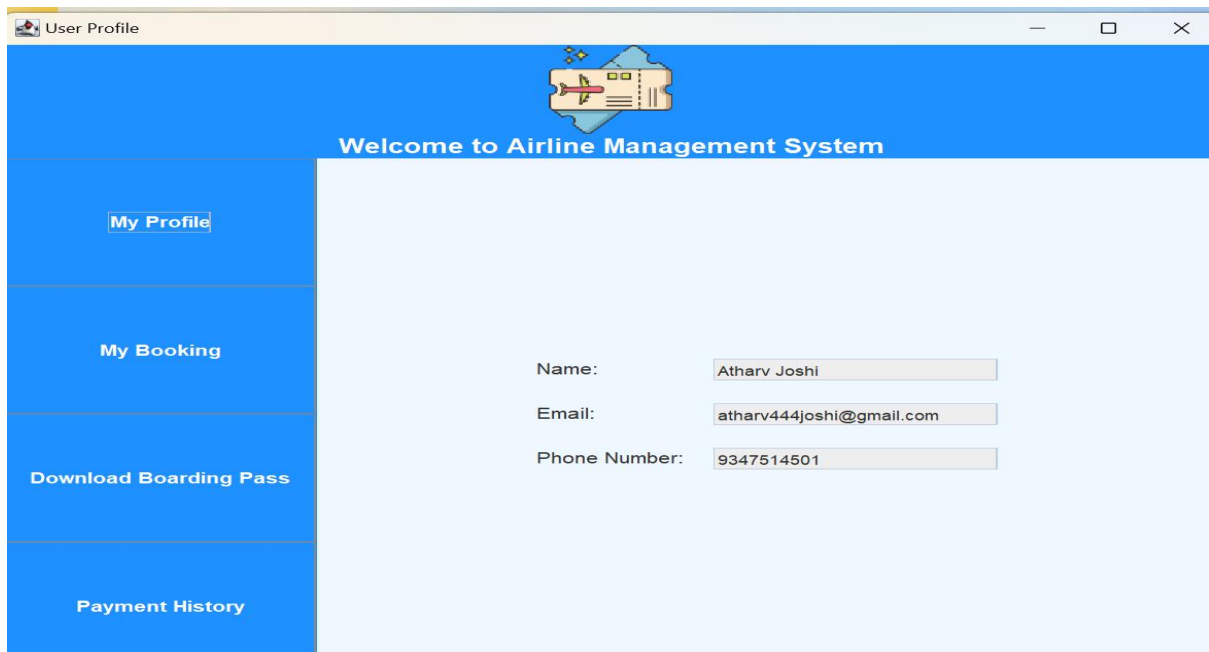
Departure City: New York

Arrival City: Los Angeles

Departure Date: 2025-01-15

Search Flights

## 3. My Profile



A screenshot of a web browser window titled "User Profile". The page layout is identical to the homepage, but the "My Profile" button in the sidebar is highlighted. The main content area displays the user's profile information: Name (Atharv Joshi), Email (atharv444joshi@gmail.com), and Phone Number (9347514501).

User Profile

Welcome to Airline Management System

My Profile

My Booking

Download Boarding Pass

Payment History

Name: Atharv Joshi

Email: atharv444joshi@gmail.com

Phone Number: 9347514501

#### 4. My Booking and Cancellation Request to be sent to Admin

My Bookings							
Flight ID	Flight Number	Origin	Destination	Departure Time	Arrival Time	Price	
1	AA101	New York	Los Angeles	2025-01-15 08:00:00	2025-01-15 11:00:00	300.0	
1	AA101	New York	Los Angeles	2025-01-15 08:00:00	2025-01-15 11:00:00	300.0	
2	BA202	London	Paris	2025-01-15 09:30:00	2025-01-15 10:30:00	120.5	
3	CX303	Hong Kong	Tokyo	2025-01-15 14:00:00	2025-01-15 18:30:00	450.75	

Back

Request Cancellation

#### 5. Boarding Pass generated for the Booking ID

Create Boarding Pass

Select Booking ID: 5 

Generate Boarding Pass

Back

#### Boarding Pass

Flight Number: BA202

Origin: London

Destination: Paris

Departure Time: 2025-01-15 09:30:00

Arrival Time: 2025-01-15 10:30:00

Seat Number: B2

Booking Status: confirmed

Price: \$120.5

6. Payment History

Payment History

Payment History

Booking ID	Payment Date	Payment Method	Amount	Status
4	2025-01-14 16:30:00	Credit Card	300.0	success
5	2025-01-15 07:30:00	Debit Card	120.5	success
6	2025-01-15 13:30:00	PayPal	450.75	success
7	2025-01-15 08:22:35	Credit Card	300.0	success

Back

Booking ID:

Payment Date:

2025-01-14 16:30:00

Amount:

300.0

Payment Method:

Credit Card

Status:

success

7. Make Payment

Payment Page

Flight ID:

2

Amount:

120.5

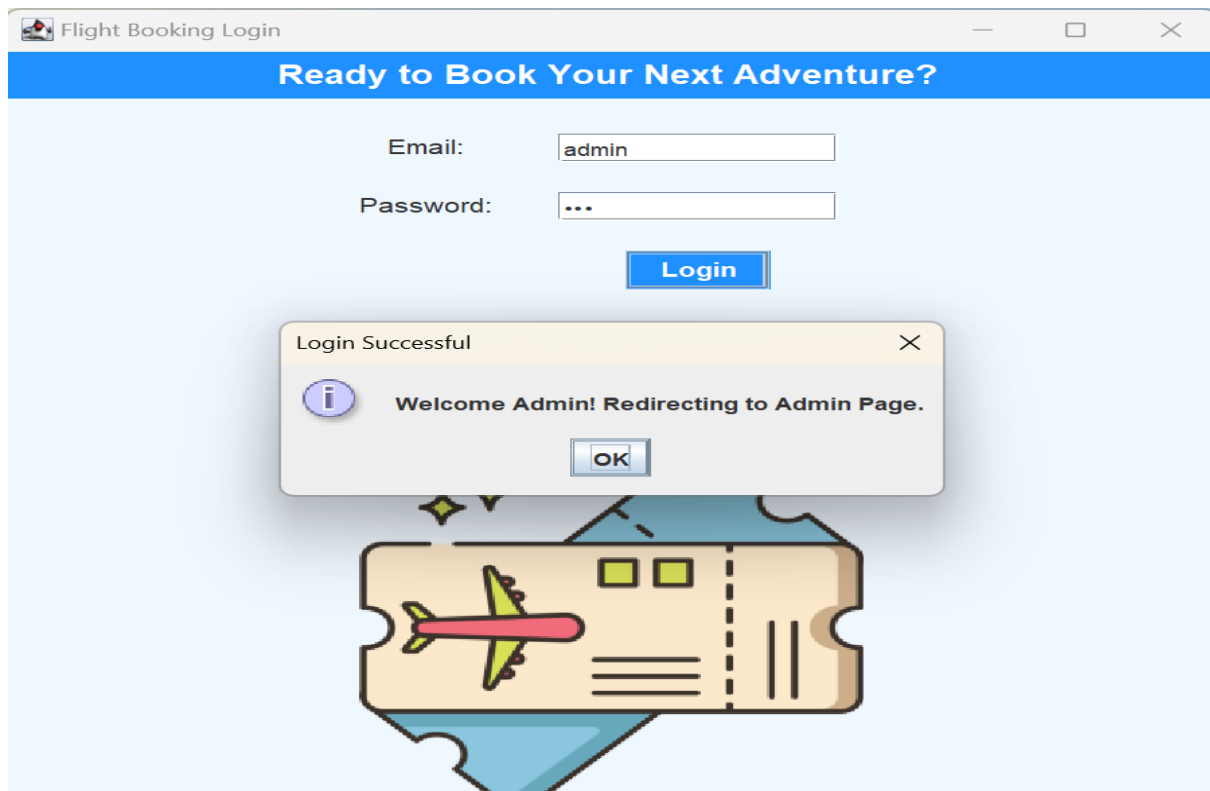
Payment Method:

Credit Card

Confirm Payment

Back

## 8. Admin Login



## 9. All Request Dashboard

Admin Dashboard						
Requests Statistics						
Request ID	User ID	Flight Number	Seat Number	Status	Request Type	Request Date
1	1	AA101	A1	confirmed	Cancellation Request	2025-01-15 08:30:...

## 10. Visualization

