

Revenue and Customer Insights

Order Day

All

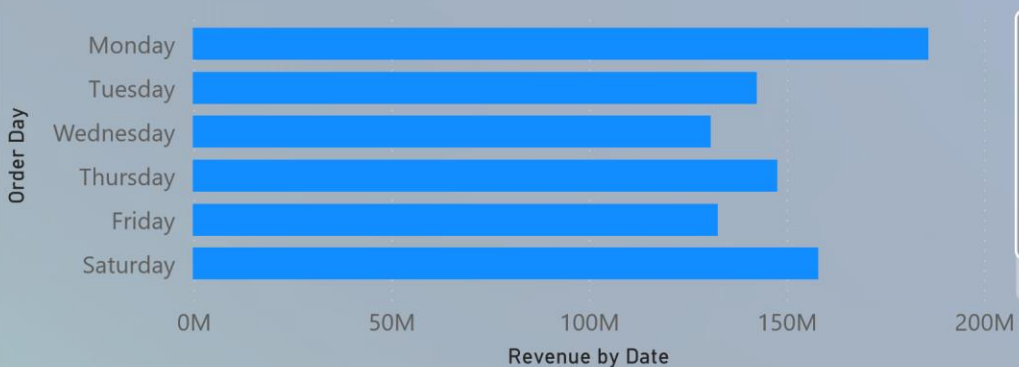
Total Revenue

1bn

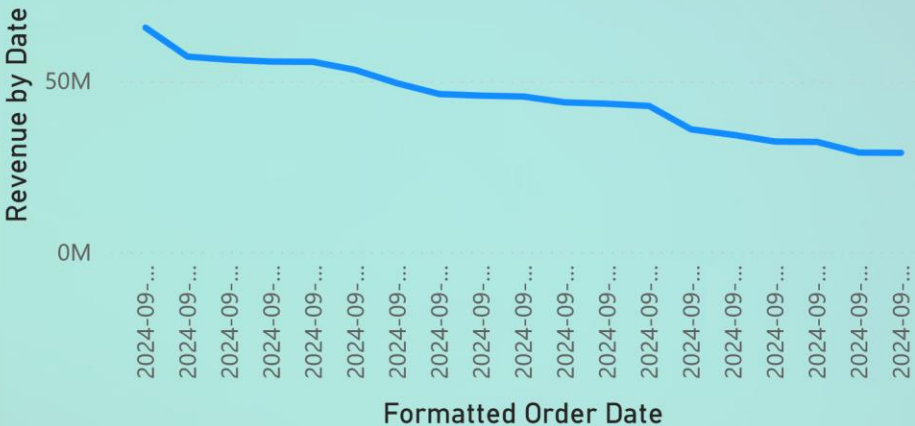
Total Quantity Sold

47K

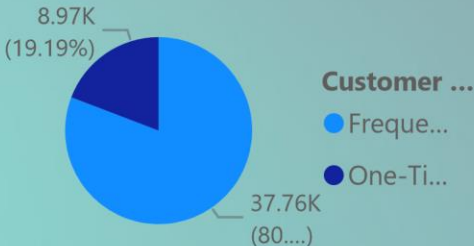
Weekly Revenue Analysis



Revenue Growth Over Time



Customer Type Breakdown



Top 5 Customers by Revenue

CUS-ID	Total Revenue	Total Quantity	Total Transactions
MOBKT-05059	11926200	104	104
MOBKT-16939	12665640	178	178
MOBKT-17123	22935000	200	200
MOBKT-16987	24638245	257	257
MOBKT-15774	31082865	291	291
Total	103247950	1030	1030