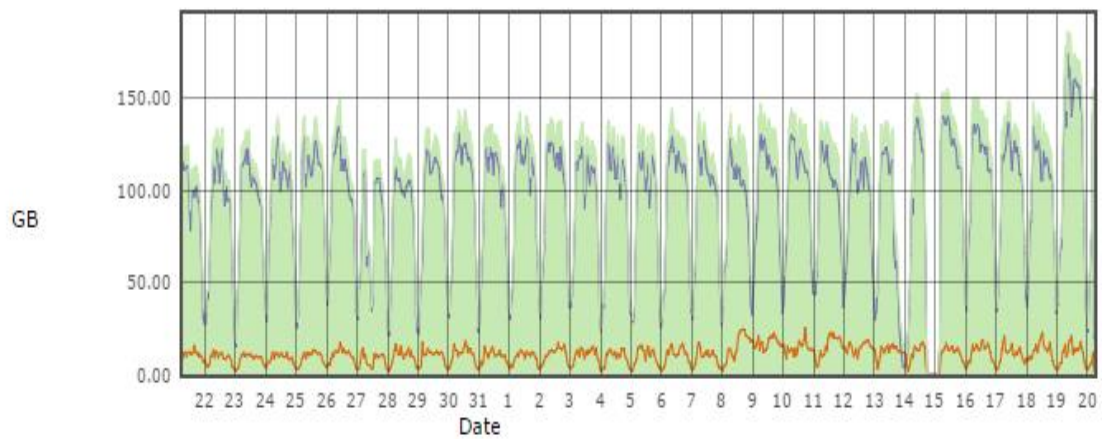


Date (mm/dd/yyyy)	Upload Data Transfer (GB)	Download Data Transfer (GB)	Total Data Transfer (GB)
08/21/2016	150.34	1331.35	1481.70
08/22/2016	218.41	2040.34	2258.75
08/23/2016	194.27	2114.05	2308.32
08/24/2016	211.92	2259.89	2471.81
08/25/2016	214.26	2318.16	2532.41
08/26/2016	243.77	2424.25	2668.02
08/27/2016	177.52	1830.91	2008.42
08/28/2016	230.74	2042.40	2273.14
08/29/2016	236.76	2148.02	2384.78
08/30/2016	254.27	2354.59	2608.86
08/31/2016	227.22	2257.26	2484.49
09/01/2016	219.89	2312.66	2532.55
09/02/2016	248.95	2361.31	2610.27
09/03/2016	248.72	2253.83	2502.55
09/04/2016	228.83	2236.84	2465.68
09/05/2016	232.42	2158.25	2390.68
09/06/2016	237.26	2262.19	2499.44
09/07/2016	232.14	2268.28	2500.42
09/08/2016	294.40	2187.16	2481.56
09/09/2016	423.48	2348.04	2771.52
09/10/2016	358.90	2392.95	2751.86
09/11/2016	342.23	2307.53	2649.76

09/12/2016	358.57	2298.92	2657.49
09/13/2016	313.70	2080.12	2393.82
09/14/2016	249.24	1573.81	1823.05
09/15/2016	204.46	1952.00	2156.46
09/16/2016	281.59	2564.33	2845.92
09/17/2016	255.73	2467.68	2723.41
09/18/2016	302.00	2418.57	2720.57
09/19/2016	264.11	2871.27	3135.39
09/20/2016	72.95	778.89	851.84
Total	7729.09	67215.85	74944.94

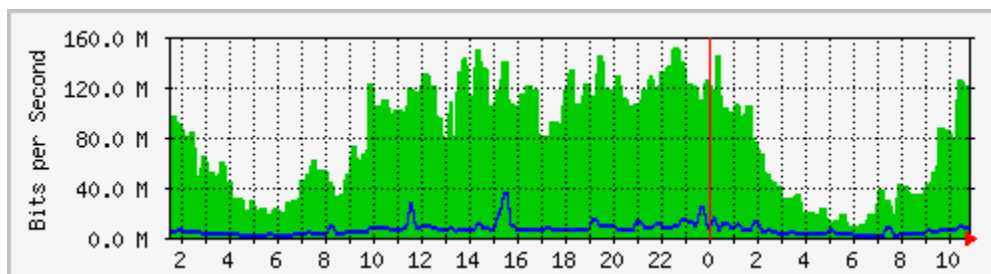


Traffic Analysis for BIRLA INSTITUTE OF TECHNOLOGY & SCIENCE.

Max Speed: 158720 Kbps

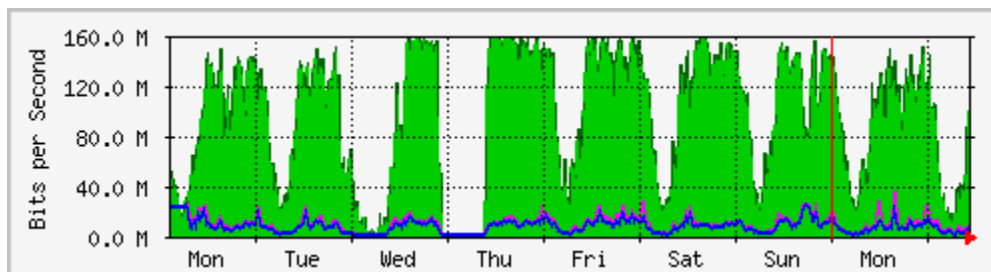
Port@Router/Switch: \TenGigE0/10/0/0.320:@HYD-ISP-COR-RTR-134

`Daily' Graph (5 Minute Average)



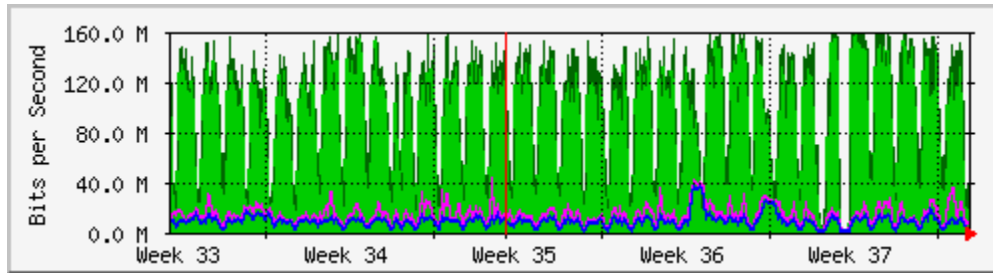
	Max	Average	Current
In	150.5 Mb/s (94.8%)	78.1 Mb/s (49.2%)	126.0 Mb/s (79.4%)
Out	34.8 Mb/s (21.9%)	5834.7 kb/s (3.7%)	8367.9 kb/s (5.3%)

`Weekly' Graph (30 Minute Average)



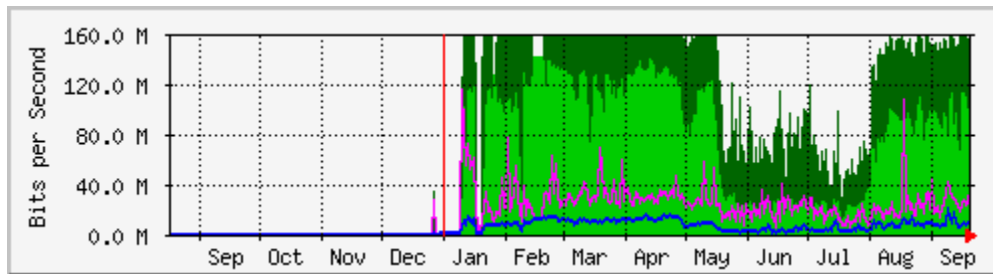
	Max	Average	Current
In	158.7 Mb/s (100.0%)	93.0 Mb/s (58.6%)	100.5 Mb/s (63.3%)
Out	34.8 Mb/s (21.9%)	7489.2 kb/s (4.7%)	6851.8 kb/s (4.3%)

Monthly' Graph (2 Hour Average)



	Max	Average	Current
In	158.7 Mb/s (100.0%)	93.1 Mb/s (58.6%)	37.7 Mb/s (23.7%)
Out	42.6 Mb/s (26.8%)	8519.3 kb/s (5.4%)	2792.3 kb/s (1.8%)

'Yearly' Graph (1 Day Average)



	Max	Average	Current
In	158.7 Mb/s (100.0%)	77.1 Mb/s (48.6%)	89.6 Mb/s (56.4%)
Out	114.2 Mb/s (71.9%)	7002.1 kb/s (4.4%)	6924.9 kb/s (4.4%)

GREEN ### Incoming Traffic in Bits per Second
BLUE ### Outgoing Traffic in Bits per Second
DARK GREEN ### Maximal 5 Minute Incoming Traffic
MAGENTA ### Maximal 5 Minute Outgoing Traffic

Traffic Analysis for BIRLA INSTITUTE OF TECHNOLOGY & SCIENCE.

Max Speed:

92160 Kbps

Port@Router/Switch:

\xe-1/1/1.966:@HYD-ISP-ACC-RTR-230

18-09-2016 10:02:11	80.49	5.28
18-09-2016 10:06:58	87.35	5.02
18-09-2016 10:12:04	92	6.23
18-09-2016 10:17:03	92.02	8.19
18-09-2016 10:22:02	91.34	7.75
18-09-2016 10:27:02	92.52	7.61
18-09-2016 10:32:05	92.28	7.36
18-09-2016 10:36:59	92.18	7.08
18-09-2016 10:42:01	91.37	8.03
18-09-2016 10:47:20	90.37	7.26
18-09-2016 10:51:58	87.85	9.86
18-09-2016 10:57:00	91.94	5.95
18-09-2016 11:01:59	92.72	6.92
18-09-2016 11:07:06	92.47	7.3
18-09-2016 11:12:06	92.56	9.11
18-09-2016 11:17:07	90.56	8.35
18-09-2016 11:22:03	94.24	6.91
18-09-2016 11:36:56	88.72	6.49
18-09-2016 11:41:55	87.28	7.38
18-09-2016 11:46:54	90.39	7.34
18-09-2016 11:51:52	86.06	8.71
18-09-2016 11:56:56	90.06	9.64
18-09-2016 12:01:54	85.54	9.26
18-09-2016 12:06:54	91.79	9.18
18-09-2016 12:11:57	90.99	9.02
18-09-2016 12:16:52	91.72	10.14
18-09-2016 12:21:59	87.7	9.66
18-09-2016 12:26:56	84.87	7.85
18-09-2016 12:31:54	73.3	14.24
18-09-2016 12:36:56	75.81	18.51

18-09-2016 12:41:56	81.16	15.57
18-09-2016 12:47:12	74.26	16.8
18-09-2016 12:51:54	72.63	17.91
18-09-2016 12:56:57	79.62	14.43
18-09-2016 13:01:56	88.86	7.88
18-09-2016 13:06:54	85.58	7.54
18-09-2016 13:11:59	90.04	9.98
18-09-2016 13:16:52	85.19	7.21
18-09-2016 13:21:54	91.25	5.19
18-09-2016 13:27:01	85.6	4.76
18-09-2016 13:31:49	90.17	5.18
18-09-2016 13:36:53	78.68	8.52
18-09-2016 13:41:50	88.54	6.33
18-09-2016 13:46:53	82.98	4.98
18-09-2016 13:51:51	85.58	5.93
18-09-2016 13:56:53	85.45	6.41
18-09-2016 14:02:02	88.61	5.57
18-09-2016 14:06:54	83.85	5.74
18-09-2016 14:11:53	90.44	7
18-09-2016 14:16:52	92.55	6.93
18-09-2016 14:21:56	89.09	7.78
18-09-2016 14:26:54	87.74	10.1
18-09-2016 14:31:58	92.86	11.62
18-09-2016 14:36:59	92.12	9.3
18-09-2016 14:41:59	92.88	10
18-09-2016 14:46:57	92.61	8.41
18-09-2016 14:51:58	91	8.72
18-09-2016 14:56:56	91.87	9.87
18-09-2016 15:01:50	90.81	8.99
18-09-2016 15:06:52	87.8	19.76
18-09-2016 15:11:55	84.84	21.02
18-09-2016 15:16:55	82.06	23.16
18-09-2016 15:21:56	82.17	20.33
18-09-2016 15:26:52	74.92	16.19
18-09-2016 15:31:54	79.12	16.71
18-09-2016 15:36:55	86.29	9.89
18-09-2016 15:41:54	91.91	10.31
18-09-2016 15:46:54	92.7	10.89
18-09-2016 15:51:56	91.87	12.19
18-09-2016 15:56:57	92.53	11.2
18-09-2016 16:01:52	86.34	7.44

18-09-2016 16:06:55	59.78	23.26
18-09-2016 16:11:50	90.5	11.17
18-09-2016 16:16:54	86.98	20.82
18-09-2016 16:21:55	77.43	20.2
18-09-2016 16:26:54	66.72	22.7
18-09-2016 16:31:57	88.03	10.08
18-09-2016 16:36:51	92.27	8.58
18-09-2016 16:41:55	92.5	9.27
18-09-2016 16:46:54	90.94	13.15
18-09-2016 16:51:57	92.6	19.45
18-09-2016 16:56:53	90.84	19.13
18-09-2016 17:02:00	0	0
18-09-2016 17:06:52	90.97	10.33
18-09-2016 17:11:55	82.75	9.93
18-09-2016 17:16:55	91.44	9.22
18-09-2016 17:21:56	90.12	5.62
18-09-2016 17:26:54	78.94	5.04
18-09-2016 17:31:52	86.61	7.51
18-09-2016 17:36:53	77.14	10.38
18-09-2016 17:41:57	80.7	5.05
18-09-2016 17:46:55	79.09	14.49
18-09-2016 17:51:53	83.98	5.51
18-09-2016 17:56:54	88.73	10.02
18-09-2016 18:01:52	92.9	14.43
18-09-2016 18:06:52	89.83	7.83
18-09-2016 18:11:52	92.33	6.08
18-09-2016 18:16:51	88.93	7.75
18-09-2016 18:21:51	95.55	7.97
18-09-2016 18:26:53	91.37	14.59
18-09-2016 18:31:55	92.35	20.28
18-09-2016 18:36:52	91.81	10.17
18-09-2016 18:41:57	88.88	8.47
18-09-2016 18:46:55	92.49	7.88
18-09-2016 18:51:54	91.72	7.72
18-09-2016 18:56:53	92.7	9.29
18-09-2016 19:01:55	84.73	9.98
18-09-2016 19:06:54	89.16	17.79
18-09-2016 19:11:53	87.33	17.09
18-09-2016 19:16:52	81.58	14.99
18-09-2016 19:21:51	87.1	9.03
18-09-2016 19:26:59	87.42	13.95

18-09-2016 19:31:55	83.35	12.02
18-09-2016 19:37:06	89.53	9.41
18-09-2016 19:41:58	84.29	7.26
18-09-2016 19:47:01	91.84	10.3
18-09-2016 19:51:56	92.4	5.99
18-09-2016 19:56:55	92.09	5.85
18-09-2016 20:01:56	92.07	5.9
18-09-2016 20:06:55	90.68	8.55
18-09-2016 20:11:52	86.78	9.83
18-09-2016 20:16:53	83.1	6.05
18-09-2016 20:21:55	86.15	5.33
18-09-2016 20:27:02	91.03	5.42
18-09-2016 20:31:57	83.25	4.75
18-09-2016 20:36:55	87.93	8.7
18-09-2016 20:41:53	85.05	7.73
18-09-2016 20:46:54	80.59	6.79
18-09-2016 20:51:54	86.03	8.41
18-09-2016 20:56:55	92.05	6.34
18-09-2016 21:01:54	91.89	6.77
18-09-2016 21:06:57	88.31	7.1
18-09-2016 21:11:55	89.41	5.99
18-09-2016 21:16:54	93.78	6.21
18-09-2016 21:21:55	87.65	8.29
18-09-2016 21:26:54	80.36	9.84
18-09-2016 21:31:56	87.08	8.29
18-09-2016 21:36:55	90.33	8.5
18-09-2016 21:41:55	81.15	6.24
18-09-2016 21:46:52	78.36	8.02
18-09-2016 21:52:00	81.17	7.35
18-09-2016 21:56:53	86.95	8.71
18-09-2016 22:01:54	79.65	7.4
18-09-2016 22:06:52	82.6	14.99
18-09-2016 22:11:55	90.65	9.88
18-09-2016 22:16:55	86.86	8.16
18-09-2016 22:21:56	76.67	7.16
18-09-2016 22:26:52	81.36	8.76
18-09-2016 22:31:54	81.4	7.67
18-09-2016 22:36:55	79.32	9.92
18-09-2016 22:41:53	78.49	11.34
18-09-2016 22:46:54	78.35	12.16
18-09-2016 22:51:53	80.61	12.29

18-09-2016 22:56:52	80.94	11.35
18-09-2016 23:01:54	75.55	11.5
18-09-2016 23:06:55	79.75	9.05
18-09-2016 23:11:53	77.41	7.13
18-09-2016 23:17:03	87.1	6.34
18-09-2016 23:21:58	79.76	7.2
18-09-2016 23:26:55	78.27	8.56
18-09-2016 23:31:57	56.8	15.87
18-09-2016 23:36:57	81.55	11.89
18-09-2016 23:41:57	88.88	9.84
18-09-2016 23:46:54	78.95	14.87
18-09-2016 23:51:58	90.77	10.54
18-09-2016 23:57:02	84.37	15.71
19-09-2016 00:02:03	75.51	10.4
19-09-2016 00:06:57	76.15	8.59
19-09-2016 00:12:05	71.77	12.77
19-09-2016 00:17:06	57.11	17.87
19-09-2016 00:22:04	61.82	17.08
19-09-2016 00:27:01	62.02	17.02
19-09-2016 00:31:58	65.49	17.29
19-09-2016 00:36:59	67.37	17.81
19-09-2016 00:42:00	65.55	16.89
19-09-2016 00:46:55	74.97	12.05
19-09-2016 00:51:57	87.64	8.78
19-09-2016 00:56:59	84.74	9.74
19-09-2016 01:02:00	86.11	7.75
19-09-2016 01:06:59	87.41	10.85
19-09-2016 01:11:56	91.55	6.99
19-09-2016 01:17:03	87.3	8.34
19-09-2016 01:22:00	83.37	9.2
19-09-2016 01:27:04	95.02	10.31
19-09-2016 01:32:01	83.59	10.99
19-09-2016 01:37:01	76.39	13.18
19-09-2016 01:41:59	77.19	11.15
19-09-2016 01:46:58	58.75	17.04
19-09-2016 01:52:00	68.84	5.07
19-09-2016 01:56:55	72.48	3.97
19-09-2016 02:02:00	70.31	4.23
19-09-2016 02:06:57	64.22	3.79
19-09-2016 02:11:53	76.49	4.38
19-09-2016 02:16:56	81.6	4.54

19-09-2016 02:21:52	84.83	4.9
19-09-2016 02:26:57	84.52	4.56
19-09-2016 02:31:56	84.39	5.77
19-09-2016 02:36:54	76.25	5.17
19-09-2016 02:41:57	56.69	3.82
19-09-2016 02:46:58	40.63	3.8
19-09-2016 02:51:56	55.34	3.06
19-09-2016 02:57:01	61.73	3.87
19-09-2016 03:02:06	87.82	3.73
19-09-2016 03:07:03	64.91	3
19-09-2016 03:12:00	45.98	2.75
19-09-2016 03:17:02	38.27	2.4
19-09-2016 03:22:09	44.48	2.42
19-09-2016 03:26:59	45.76	2.28
19-09-2016 03:32:00	39.68	2.24
19-09-2016 03:37:02	37.01	2.19
19-09-2016 03:41:58	30.61	2.28
19-09-2016 03:46:59	32.09	2.44
19-09-2016 03:51:58	38.64	2.13
19-09-2016 03:56:57	39.07	1.92
19-09-2016 04:01:55	39.16	2.11
19-09-2016 04:06:57	29.04	3.38
19-09-2016 04:12:01	25.03	1.74
19-09-2016 04:16:56	29.78	2.04
19-09-2016 04:22:03	28.72	1.74
19-09-2016 04:26:54	23.07	3.63
19-09-2016 04:31:56	20.59	1.78
19-09-2016 04:36:54	25.33	1.47
19-09-2016 04:41:58	21.43	1.33
19-09-2016 04:47:00	17.32	1.19
19-09-2016 04:51:59	15.83	1.5
19-09-2016 04:57:00	18.86	1.23
19-09-2016 05:02:00	15.37	1.77
19-09-2016 05:07:01	15.41	1.84
19-09-2016 05:12:01	8.83	2.12
19-09-2016 05:17:02	16.28	1.06
19-09-2016 05:21:55	28.04	1.64
19-09-2016 05:26:56	25.94	2.59
19-09-2016 05:31:57	20.96	1.39
19-09-2016 05:36:54	15.24	1.06
19-09-2016 05:41:56	23.89	1.84

19-09-2016 05:46:59	17.33	2.77
19-09-2016 05:51:56	26.12	1.33
19-09-2016 05:56:58	32.34	1.47
19-09-2016 06:01:58	47.94	1.85
19-09-2016 06:07:00	19.56	0.87
19-09-2016 06:11:59	14.5	0.9
19-09-2016 06:16:57	16.83	1.01
19-09-2016 06:21:58	25.94	1.26
19-09-2016 06:27:00	24.17	1.41
19-09-2016 06:31:55	34.21	1.7
19-09-2016 06:36:58	36.71	2.17
19-09-2016 06:41:55	21.3	1.18
19-09-2016 06:46:59	20.76	1.31
19-09-2016 06:51:58	31.53	1.65
19-09-2016 06:57:02	36.77	2.04
19-09-2016 07:01:59	40.76	3.01
19-09-2016 07:06:55	47.49	3.95
19-09-2016 07:12:01	40.96	3.92
19-09-2016 07:16:56	31.32	5.03
19-09-2016 07:21:57	43.88	4.18
19-09-2016 07:26:58	42.25	3.75
19-09-2016 07:31:59	33.48	3.8
19-09-2016 07:36:58	23.3	3.66
19-09-2016 07:41:59	32.23	5.41
19-09-2016 07:46:56	34.2	3.56
19-09-2016 07:51:58	42.34	3.72
19-09-2016 07:56:59	50.62	4.38
19-09-2016 08:01:58	53.15	4.3
19-09-2016 08:06:57	48.65	3.69
19-09-2016 08:12:02	48.15	4.37
19-09-2016 08:16:59	43.96	3.55
19-09-2016 08:22:02	61.06	3.67
19-09-2016 08:27:02	67.38	2.69
19-09-2016 08:31:59	69.72	4.55
19-09-2016 08:36:57	50.55	2.83
19-09-2016 08:42:01	36.39	2.09
19-09-2016 08:46:57	31.15	1.88
19-09-2016 08:52:04	26.86	2.46
19-09-2016 08:57:02	33.6	4.66
19-09-2016 09:02:01	37.69	4.16
19-09-2016 09:06:57	29.47	4.18

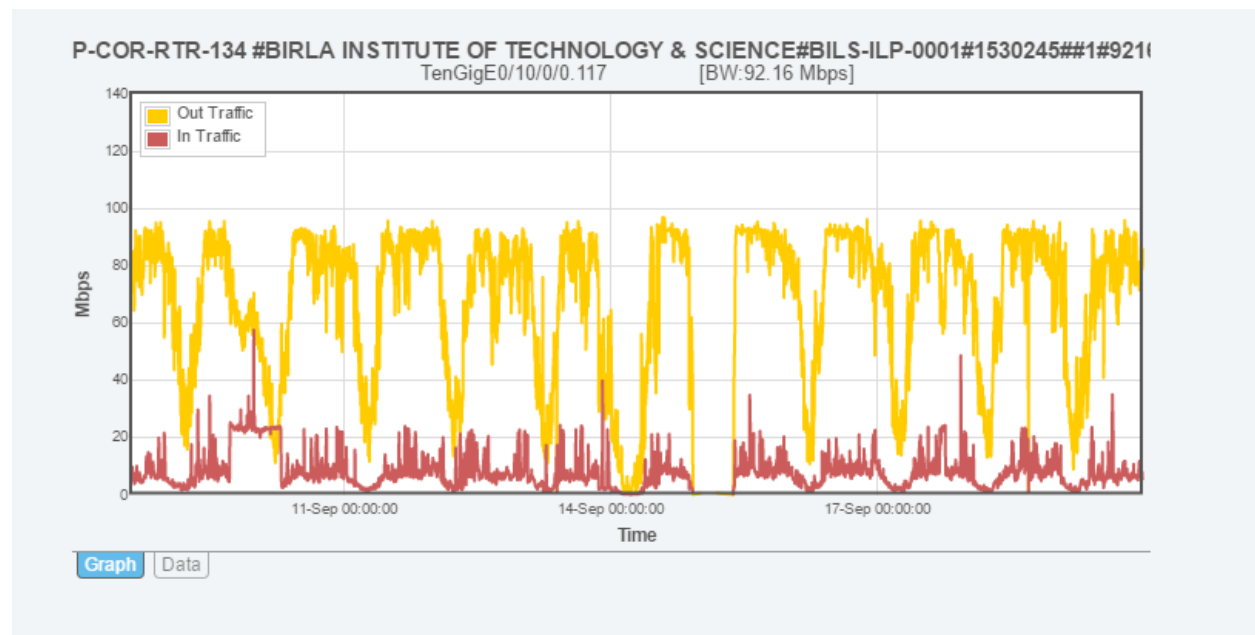
19-09-2016 09:11:58	44.26	3.32
19-09-2016 09:17:02	46.11	4.45
19-09-2016 09:21:58	39.62	3.43
19-09-2016 09:26:58	47.97	4.39
19-09-2016 09:32:01	51.65	12.06
19-09-2016 09:37:00	62.15	7.27
19-09-2016 09:41:59	53.11	11.36
19-09-2016 09:47:00	61.42	7.17
19-09-2016 09:52:11	70.07	7.34
19-09-2016 09:57:12	66.16	8.03
19-09-2016 10:02:09	57.68	12.93
19-09-2016 10:07:02	77.76	22.42
19-09-2016 10:12:03	78.81	23.49
19-09-2016 10:17:02	74.66	6.28
19-09-2016 10:22:03	92.75	10.65
19-09-2016 10:27:06	87.24	8.79
19-09-2016 10:31:59	73.83	5.04
19-09-2016 10:37:05	76.46	18.55
19-09-2016 10:42:03	90.66	6.47
19-09-2016 10:47:02	88.91	6.9
19-09-2016 10:52:05	73.52	4.79
19-09-2016 10:57:02	54.21	3.54
19-09-2016 11:02:05	69.76	4.8
19-09-2016 11:07:02	67.74	4.83
19-09-2016 11:12:07	59.93	5.66
19-09-2016 11:17:07	66.76	5.65
19-09-2016 11:22:00	73.58	6.29
19-09-2016 11:27:05	76.52	5.27
19-09-2016 11:32:02	69.02	5.15
19-09-2016 11:37:06	72.24	5.15
19-09-2016 11:42:04	81.98	7.56
19-09-2016 11:46:58	77.72	5.37
19-09-2016 11:52:05	66.57	9.48
19-09-2016 11:57:11	77.46	7.33
19-09-2016 12:02:06	78.23	10.43
19-09-2016 12:07:06	65.2	7.81
19-09-2016 12:12:02	74.49	8.44
19-09-2016 12:17:07	78.89	7.61
19-09-2016 12:22:06	76.06	6.72
19-09-2016 12:27:09	69.5	5.17
19-09-2016 12:32:05	82.98	5.27

19-09-2016 12:37:06	68.9	5.76
19-09-2016 12:42:18	70.46	5.72
19-09-2016 12:47:14	72.96	8.66
19-09-2016 12:52:01	73.45	5.12
19-09-2016 12:57:06	74.98	5.5
19-09-2016 13:02:02	74.79	14.75
19-09-2016 13:07:03	74.9	6.11
19-09-2016 13:12:18	83.59	4.76
19-09-2016 13:17:19	74.07	4.53
19-09-2016 13:22:02	40.86	2.36
19-09-2016 13:27:02	49.24	2.84
19-09-2016 13:32:04	81.27	4.23
19-09-2016 13:37:06	79.19	6.43
19-09-2016 13:42:01	73.28	4.26
19-09-2016 13:47:02	84.7	4.45
19-09-2016 13:52:04	90.72	4.94
19-09-2016 13:57:06	92	5.21
19-09-2016 14:02:05	88.28	5.77
19-09-2016 14:07:07	89.17	5.84
19-09-2016 14:12:09	87.11	7.48
19-09-2016 14:17:03	89.55	7.91
19-09-2016 14:22:08	89.34	5.49
19-09-2016 14:27:11	87.99	6.38
19-09-2016 14:32:05	80.92	6.1
19-09-2016 14:37:04	86.55	18.36
19-09-2016 14:49:11	86.05	5.85
19-09-2016 14:54:09	90.37	6.3
19-09-2016 14:59:11	88.06	6.46
19-09-2016 15:04:12	82.92	6.25
19-09-2016 15:09:16	71.2	5.97
19-09-2016 15:14:18	77.5	6.68
19-09-2016 15:19:36	83.32	5.88
19-09-2016 15:24:23	85.18	7.15
19-09-2016 15:29:17	92.43	10.96
19-09-2016 15:34:04	89.43	12.89
19-09-2016 15:39:19	88.58	18.62
19-09-2016 15:44:15	87.01	34.92
19-09-2016 15:49:14	83.71	28.58
19-09-2016 15:54:19	86.12	24.86
19-09-2016 15:59:09	91.72	5.26
19-09-2016 16:04:04	70.78	5.57

19-09-2016 16:09:12	73.15	4.47
19-09-2016 16:14:04	77.29	6.47
19-09-2016 16:19:08	80.28	6.47
19-09-2016 16:24:02	80.05	5.04
19-09-2016 16:29:21	81.75	7.09
19-09-2016 16:34:05	82.2	4.76
19-09-2016 16:39:32	85.22	5.14
19-09-2016 16:44:14	85.48	5.09
19-09-2016 16:49:15	65.95	5.35
19-09-2016 16:54:14	63.35	3.82
19-09-2016 16:59:16	63.85	5.23
19-09-2016 17:04:13	65.43	4.37
19-09-2016 17:09:08	59.73	3.31
19-09-2016 17:14:05	62.28	5.56
19-09-2016 17:19:10	59.55	5.22
19-09-2016 17:24:04	69.14	8.88
19-09-2016 17:29:15	66.85	7.77
19-09-2016 17:34:14	77.27	8.71
19-09-2016 17:39:15	79.95	6.71
19-09-2016 17:44:13	89.15	7.2
19-09-2016 17:49:15	88.24	5.56
19-09-2016 17:54:13	90.69	5.98
19-09-2016 17:59:10	90.28	6.17
19-09-2016 18:04:19	90.27	5.4
19-09-2016 18:09:18	73.51	5.2
19-09-2016 18:14:05	88.34	6.65
19-09-2016 18:19:38	79.89	6.46
19-09-2016 18:24:40	84.55	7.06
19-09-2016 18:29:10	75.43	7.11
19-09-2016 18:34:13	87.82	8.54
19-09-2016 18:39:10	85.64	11.22
19-09-2016 18:44:13	90.34	9.29
19-09-2016 18:49:16	82.59	10.73
19-09-2016 18:54:06	86.77	11.55
19-09-2016 18:59:27	86.47	6.49
19-09-2016 19:04:04	95.78	8.23
19-09-2016 19:09:07	86.54	11.67
19-09-2016 19:14:12	81.96	8.4
19-09-2016 19:19:35	82.69	7.34
19-09-2016 19:24:12	80.95	7.79
19-09-2016 19:29:08	84.14	6.5

19-09-2016 19:34:10	80.33	8.6
19-09-2016 19:39:18	83.38	8.86
19-09-2016 19:44:08	89.08	8.83
19-09-2016 19:49:09	91.35	5.81
19-09-2016 19:54:04	92.86	5.84
19-09-2016 19:59:09	92.52	5.86
19-09-2016 20:04:03	90.7	5.56
19-09-2016 20:09:13	84.09	5
19-09-2016 20:14:10	88.29	5.31
19-09-2016 20:19:12	90.22	5.45
19-09-2016 20:24:07	82.12	4.7
19-09-2016 20:29:13	71.85	6.6
19-09-2016 20:34:03	70.14	4.96
19-09-2016 20:39:08	77.57	5.36
19-09-2016 20:44:04	78.43	5.55
19-09-2016 20:49:03	82.42	7.36
19-09-2016 20:54:01	74.61	7.06
19-09-2016 20:59:06	82.93	7.56
19-09-2016 21:04:09	74.27	5.64
19-09-2016 21:09:10	83.38	5.73
19-09-2016 21:14:05	83.14	5.88
19-09-2016 21:19:04	89.73	5.84
19-09-2016 21:24:06	76.02	6.37
19-09-2016 21:29:08	77.37	10.58
19-09-2016 21:34:17	84.49	5.99
19-09-2016 21:39:14	91.72	6.27
19-09-2016 21:44:10	81.56	6.74
19-09-2016 21:49:16	83.98	5.95
19-09-2016 21:54:12	73.22	6.22
19-09-2016 21:59:20	83.37	5.85
19-09-2016 22:04:06	87.99	6.17
19-09-2016 22:09:08	91.21	6.76
19-09-2016 22:14:03	80.83	6.2
19-09-2016 22:19:05	81.37	5.84
19-09-2016 22:24:05	74.66	6.31
19-09-2016 22:29:11	73.36	5.63
19-09-2016 22:34:07	76.16	5.16
19-09-2016 22:39:11	74.19	5.07
19-09-2016 22:44:12	77.91	6.72
19-09-2016 22:49:18	73.34	7.17
19-09-2016 22:54:16	81.24	9.07

19-09-2016 22:59:16	80.28	11.18
19-09-2016 23:04:13	71.41	11.64
19-09-2016 23:09:18	72.1	10.7
19-09-2016 23:14:15	72.03	9.91
19-09-2016 23:19:07	74.89	8.29
19-09-2016 23:24:10	81.21	6.13
19-09-2016 23:29:21	86.74	6.9
19-09-2016 23:34:07	79.14	6.89
19-09-2016 23:39:15	80.38	8.16
19-09-2016 23:44:11	80.76	7.72
19-09-2016 23:49:09	78.91	5.55
19-09-2016 23:54:03	85.7	5.51
19-09-2016 23:59:12	76.96	5.39



ge10-u3/2.517 -- HYD-TTSL-CESR2

System: HYD-TTSL-CESR2 in
Maintainer: TATA
Description: ge10-u3/2.517
ifType: Layer 2 Virtual LAN using 802.1Q (135)

`Daily' Graph (5 Minute Average)

	Max	Average	Current
In	63.3 Mb/s (0.6%)	20.3 Mb/s (0.2%)	10.4 Mb/s (0.1%)
Out	116.7 Mb/s (1.2%)	95.9 Mb/s (1.0%)	105.1 Mb/s (1.1%)

`Weekly' Graph (30 Minute Average)

	Max	Average	Current
In	55.7 Mb/s (0.6%)	26.8 Mb/s (0.3%)	10.4 Mb/s (0.1%)
Out	119.9 Mb/s (1.2%)	94.9 Mb/s (0.9%)	105.1 Mb/s (1.1%)

`Monthly' Graph (2 Hour Average)

	Max	Average	Current
In	77.2 Mb/s (0.8%)	19.2 Mb/s (0.2%)	10.4 Mb/s (0.1%)
Out	384.4 Mb/s (3.8%)	92.7 Mb/s (0.9%)	105.1 Mb/s (1.1%)

`Yearly' Graph (1 Day Average)

	Max	Average	Current
In	37.7 Mb/s (0.4%)	13.6 Mb/s (0.1%)	28.9 Mb/s (0.3%)
Out	127.8 Mb/s (1.3%)	72.2 Mb/s (0.7%)	98.5 Mb/s (1.0%)

GREEN ### Incoming Traffic in Bits per Second

BLUE ### Outgoing Traffic in Bits per Second

