



# Northwind Dataset

Transaction & Revenue

Products

Employee & Customer

## Dashboard

Date Filter ▼

Total Transaction  
809

Total Orders  
830

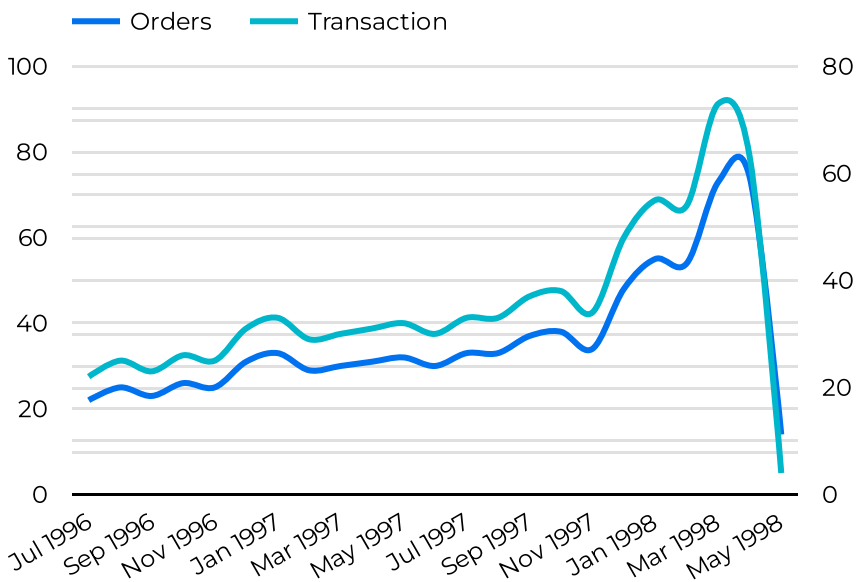
Paid Ratio  
102.60%

Net Revenue  
1.3M

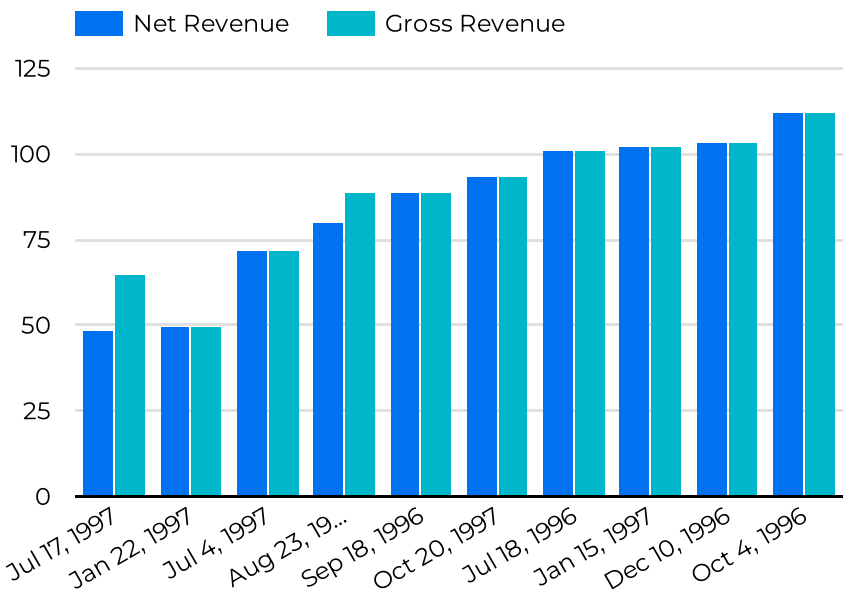
Gross Revenue  
1.4M

Discount Claimed  
121.0

## Transaction



## Revenue





# Northwind Dataset

Transaction &  
Revenue

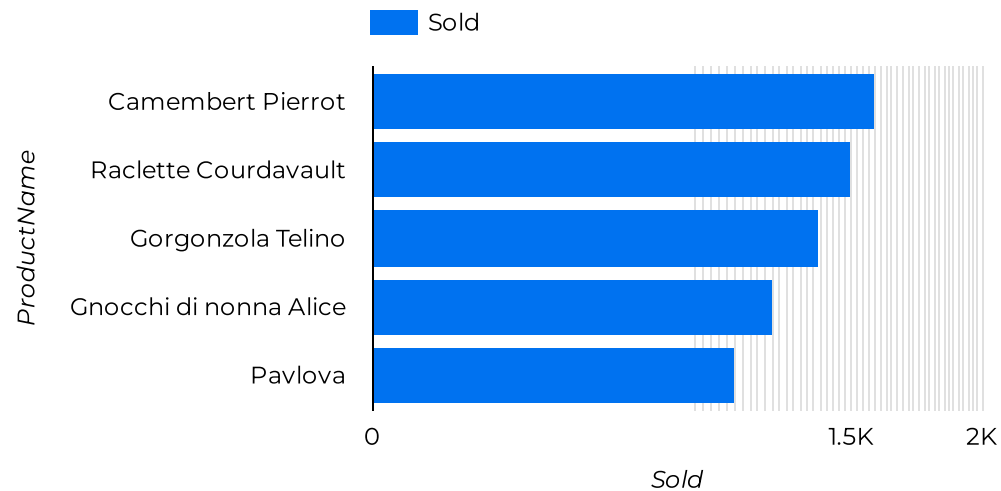
Products

Employee &  
Customer

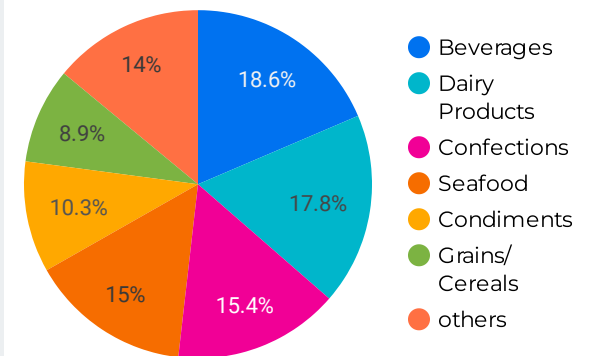
## Dashboard

Date Filter

### Top 5 Best Seller



### Sales by Product Category

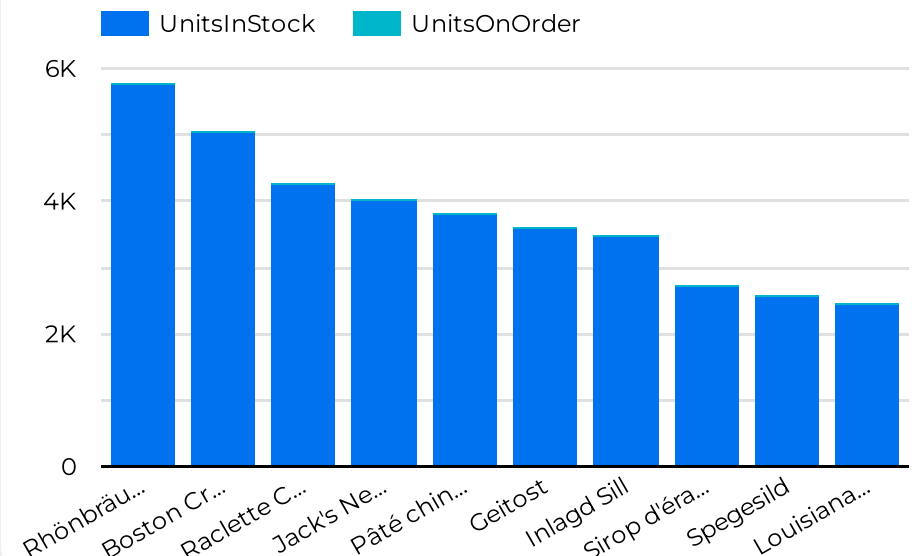


### Sales vs Discount

	Product	Disconti...	Discount ▾	Sales
1.	Chang	FALSE	<div></div>	<div></div>
2.	Camembert Pi...	FALSE	<div></div>	<div></div>
3.	Gorgonzola Tel...	FALSE	<div></div>	<div></div>
4.	Gnocchi di no...	FALSE	<div></div>	<div></div>
5.	Chai	FALSE	<div></div>	<div></div>
6.	Guaraná Fantá...	TRUE	<div></div>	<div></div>
7.	Pavlova	FALSE	<div></div>	<div></div>
8.	Tourtière	FALSE	<div></div>	<div></div>
9.	Tarte au sucre	FALSE	<div></div>	<div></div>

1 - 78 / 78 < >

### Product Stock





# Northwind Dataset

Transaction &  
Revenue

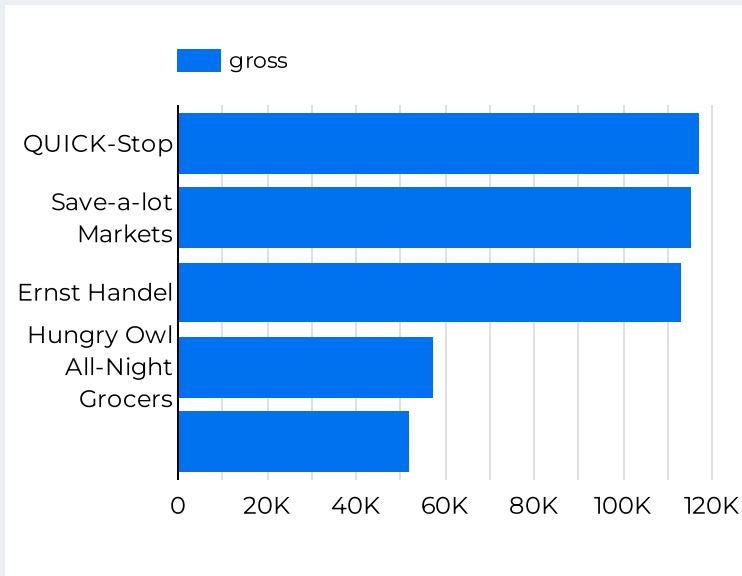
Products

Employee &  
Customer

## Dashboard

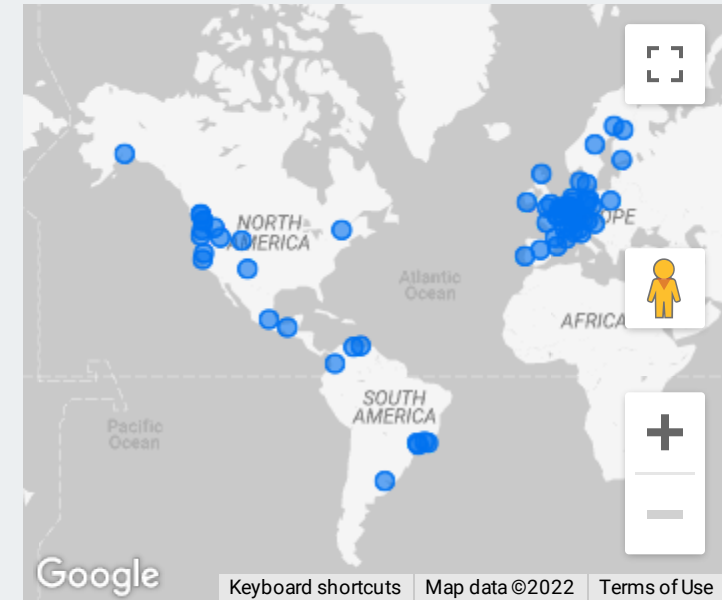
Date Filter

### Top 5 Purchases by Company



Customer Trend  
89

### Customers's City



### Total Sales by Employee

	FirstName	Title	Total Sales ▾
1.	Margaret	Sales Repre...	156
2.	Janet	Sales Repre...	127
3.	Nancy	Sales Repre...	123
4.	Laura	Inside Sales...	104
5.	Andrew	Vice Presid...	96
6.	Robert	Sales Repre...	72
7.	Michael	Sales Repre...	67
8.	Anne	Sales Repre...	43
9.	Steven	Sales Mana...	42

1 - 10 / 10 < >

### Employee Performance by Sales

