

# Sales Profit & Loss Dashboard

Year

2012

2013

2014

2015

Sales

\$12.64M

Quantity

178K

Avg. Delivery Days

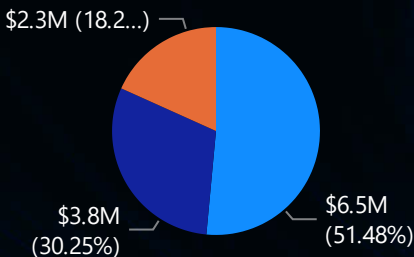
4

Returned Orders

1079

## Sales by Segment

Sales by Segment

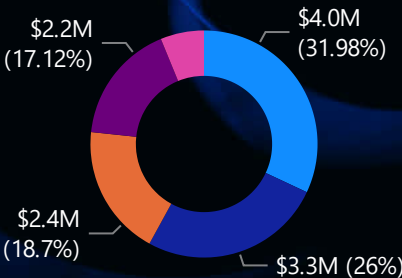


Segment

- Consumer
- Corporate
- Home Office

## Sales by Markets

Sales by Segment



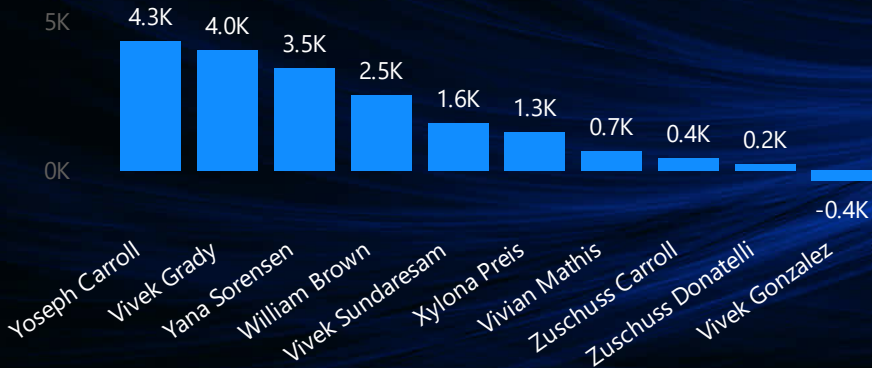
Market

- Asia Pacific
- Europe
- USCA
- LATAM
- Africa

## Sales by Country



## Top 10 Customer Name



## Profit Product Name



## Loss Product Name

