



Overall



Vehicle Type



Revenue



Cancellation



Ratings

Date

01-07-2024



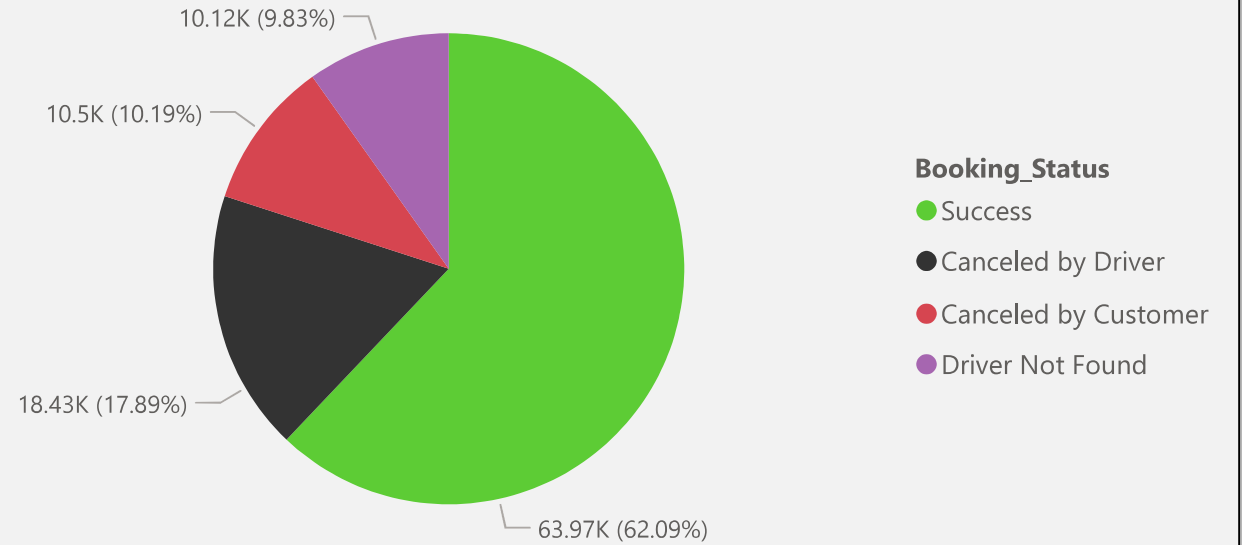
31-07-2024



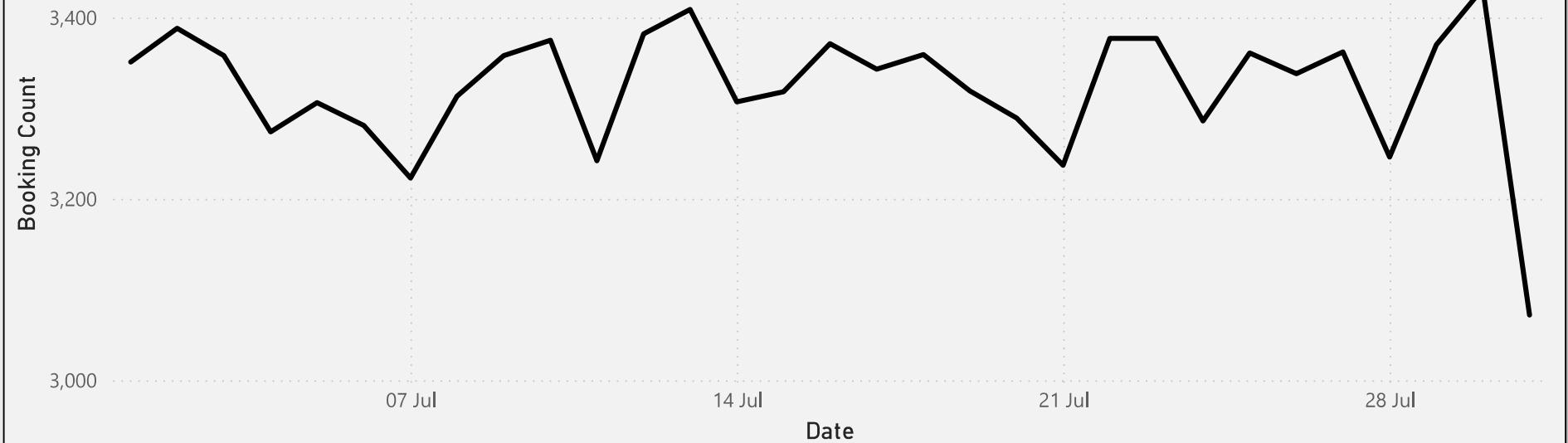
Total Bookings
103024

Total Booking Value
35M

Booking Status Breakdown



Ride Volume Over Time





Overall



Vehicle Type



Revenue



Cancellation



Ratings

Date

01-07-2024



31-07-2024



Vehicle Type	Total Booking Value	Success Booking Value	Avg. Distance Travelled	Total Distance Travelled
 Prime Sedan	8.30M	5.22M	25.01	234.54K
 Prime SUV	7.93M	4.88M	24.88	223.85K
 Prime Plus	8.05M	5.02M	25.03	227.19K
 Mini	7.99M	4.89M	24.98	225.70K
 Auto	8.09M	5.05M	10.04	92.04K
 Bike	7.99M	4.97M	24.93	227.75K
 E-Bike	8.18M	5.05M	25.15	230.84K



Overall



Vehicle Type



Revenue

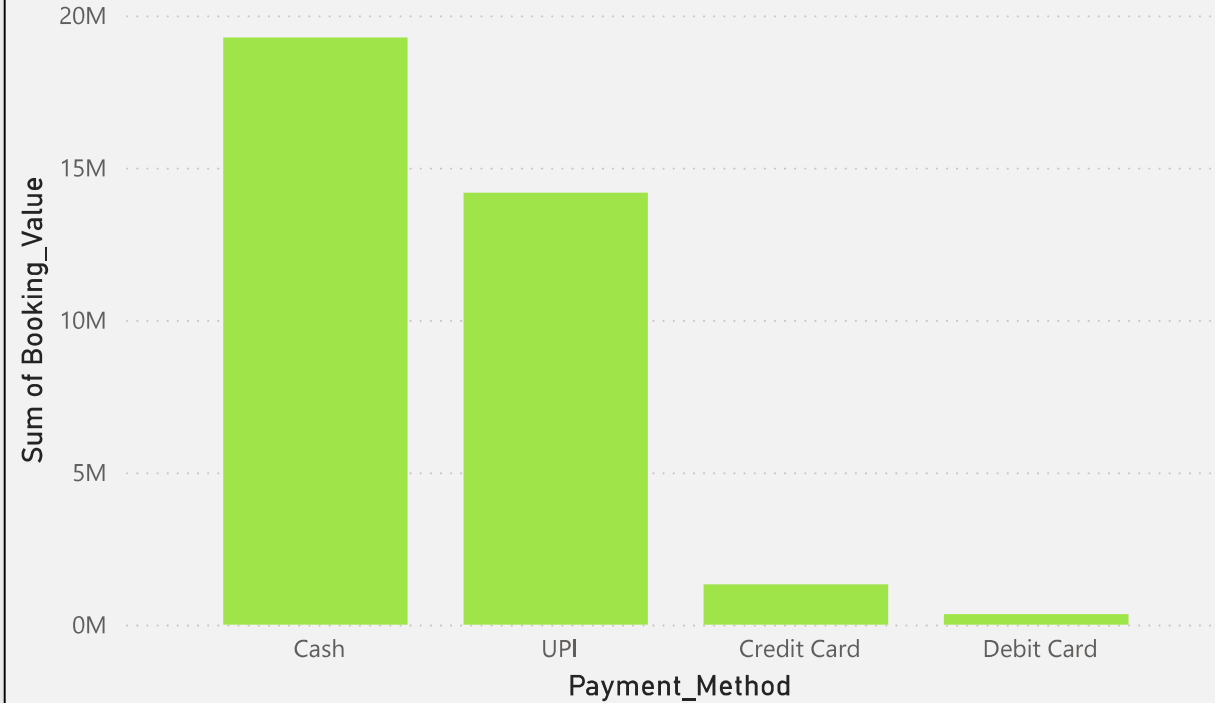


Cancellation



Ratings

Revenue by Payment_Method



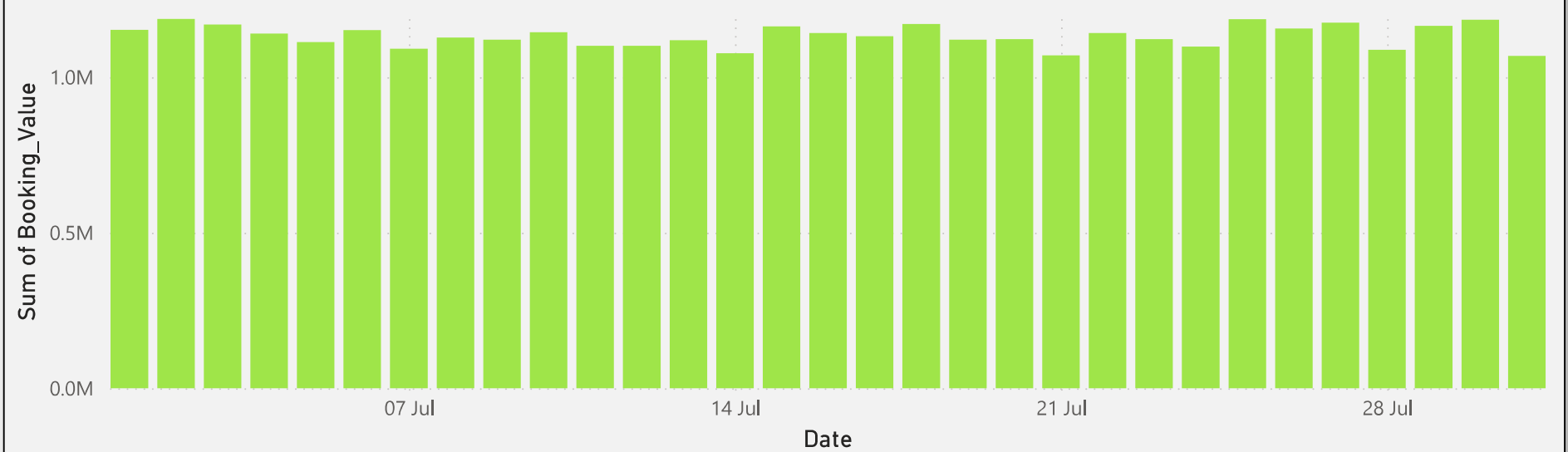
Date

01-07-2024 31-07-2024

Top 5 Customers

Customer_ID	Sum of Booking_Value
CID308763	6281
CID353074	6110
CID734557	6177
CID785112	8025
CID836942	6019
Total	32612

Revenue by Payment_Method





Overall



Vehicle Type



Revenue



Cancellation



Ratings

Date

01-07-2024



31-07-2024



Total Bookings

103024

Succeded Bookings

63967

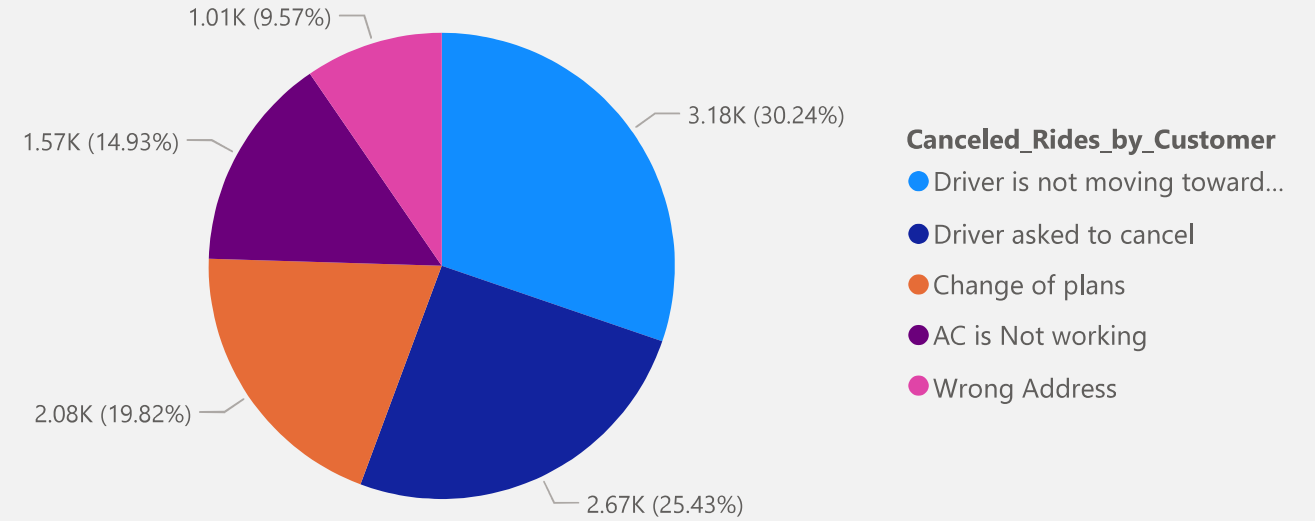
Canceled Bookings

28933

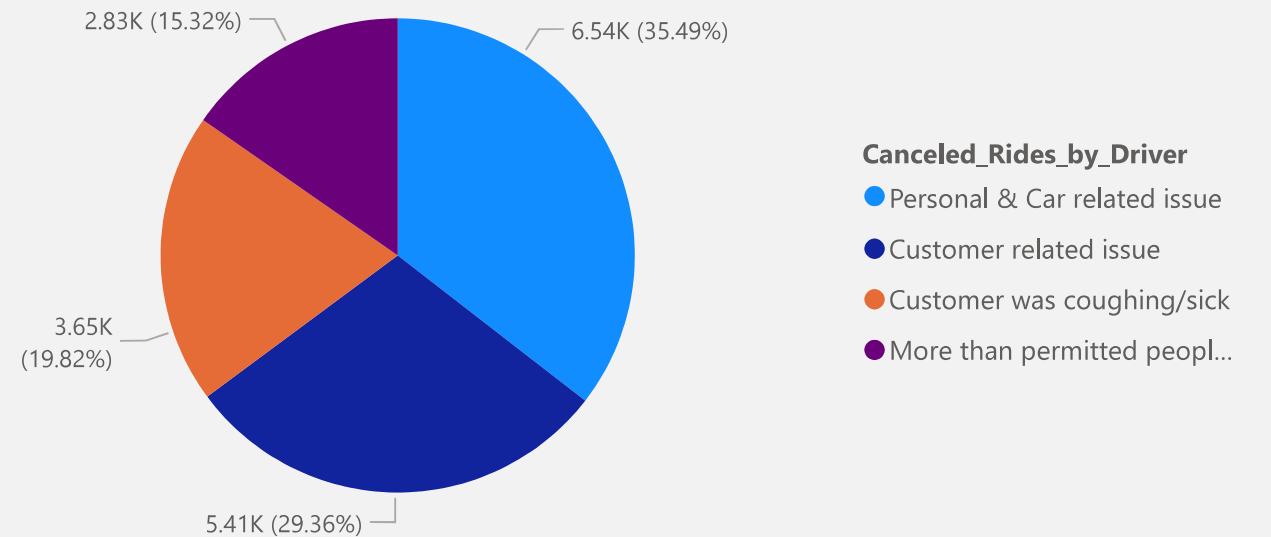
Driver Not Found

10124

Canceled Rides by Customers



Canceled Rides by Drivers





Overall



Vehicle Type



Revenue



Cancellation



Ratings

Customer Ratings

 Prime Sedan	 Prime SUV	 Prime Plus	 Mini	 Auto	 Bike	 E-Bike
4.00	4.00	4.01	4.00	4.00	3.99	3.99

Driver Ratings

 Prime Sedan	 Prime SUV	 Prime Plus	 Mini	 Auto	 Bike	 E-Bike
3.99	4.01	4.00	3.99	4.00	3.98	4.01