

Credit Card Transaction Report

Total
Revenue
55M

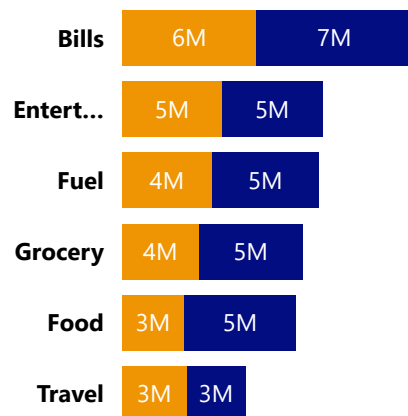
Total Interest
7.84M

Transaction
Amount
45M

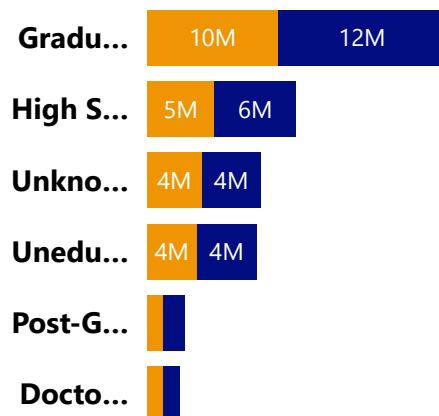
Transaction
Count
656K

Card_Category	Sum of revenue	Sum of Interest_Earned	Sum of Annual_Fees
Blue	46139398	64,95,887.74	2685635
Silver	5586332	8,12,081.28	187505
Gold	2454072	3,73,784.16	56210
Platinum	1135608	1,61,629.05	20665
Total	55315410	78,43,382.23	2950015


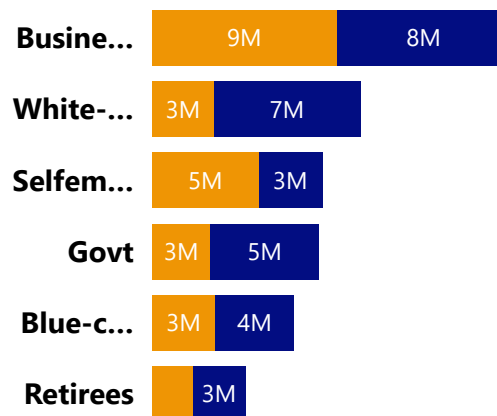
Revenue by Expenditure type



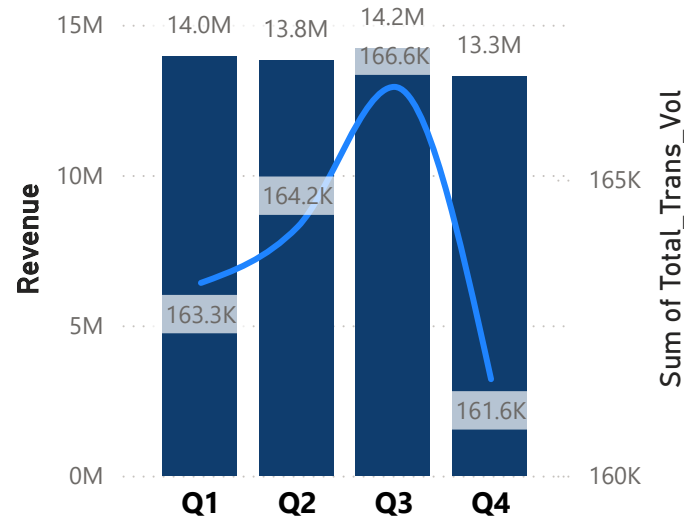
Revenue By Education



Revenue by Customer Job




QTR revenue and Transaction count




Week_Start_Date

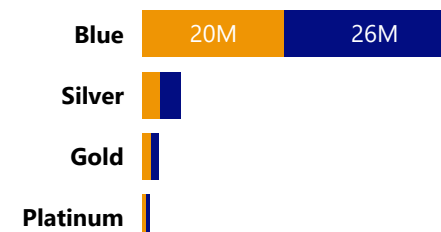
All



Revenue by Use Chip



Sum of revenue by Card_Category and Gender



Credit Card Customer Report

Total Revenue

55M

Total Interest

7.84M

Total Income

576M

CSS

3.19

Q4

Q3

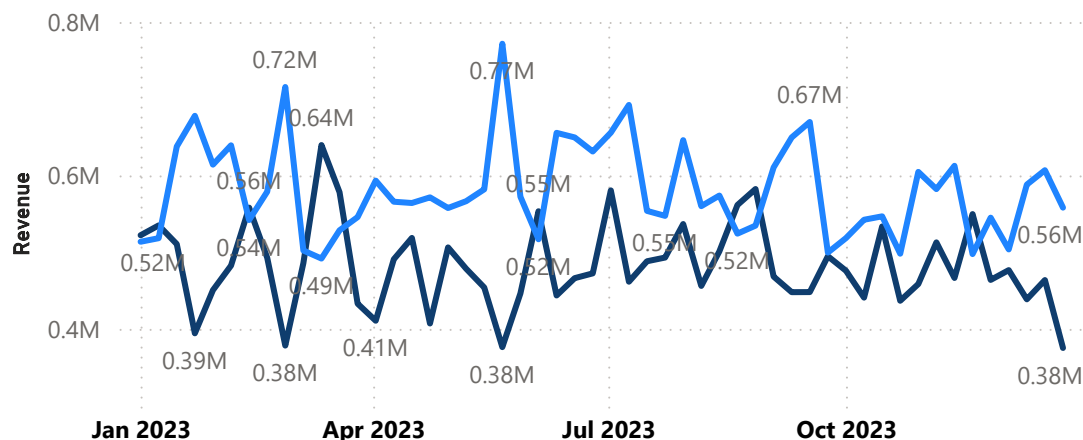
Q2

Q1

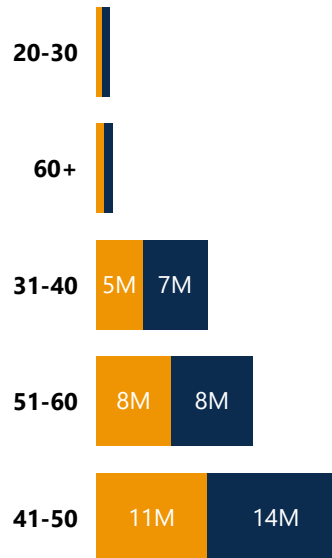
Week Start Date

All

Revenue VS Gender



Age Group



M

F

30M

25M

Medium

Low

High

Silver

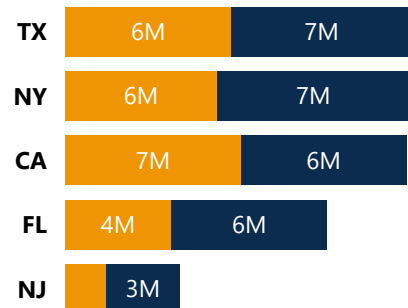
Blue

Gold

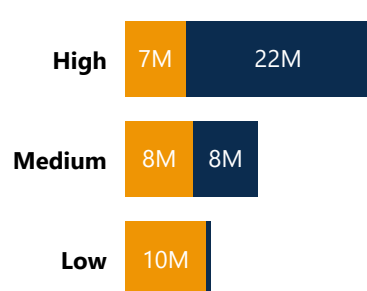
Platinum

Customer_Job	Sum of revenue	Sum of Interest_Earned	Sum of
Blue-collar	6904279	9,52,800.57	72
Businessman	17387832	25,39,390.31	186
Govt	8111701	11,60,016.37	88
Retirees	4535184	6,30,359.24	48
Selfemployed	8261758	11,19,741.81	75
White-collar	10114656	14,41,073.93	103
Total	55315410	78,43,382.23	575

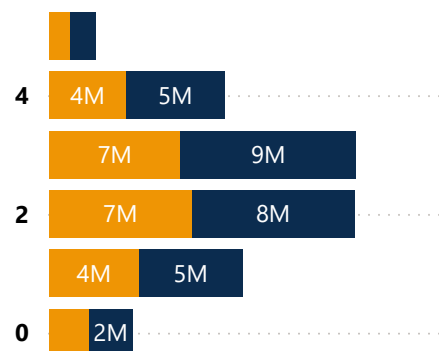
Top 5 States



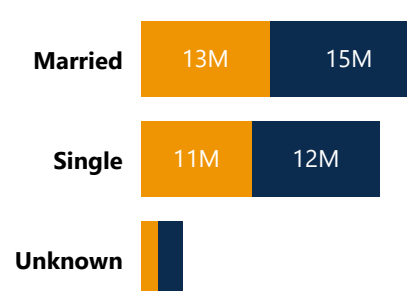
Salary Group



Dependent Count



Marital Status



Education Level

