

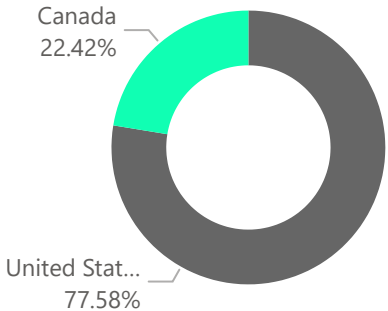
SalesRegion	Revenue	%GT Revenue
Can 02	11252	0.54%
Can01	184339	8.87%
Can02	214462	10.32%
CAN03	55878	2.69%
USA01	345374	16.62%
USA02	490517	23.60%
USA03	20640	0.99%
USA04	36380	1.75%
USA05	62204	2.99%
USA06	190181	9.15%
USA07	467115	22.48%
Total	2078342	100.00%

ProductName	Revenue	%GT Revenue
Capacitor	180334	8.68%
Crosser	278426	13.40%
Encoder	135688	6.53%
Maximizer	209724	10.09%
Minimizer	242661	11.68%
Optimizer	267945	12.89%
Pulse	134217	6.46%
Rise	105488	5.08%
Tilt	139825	6.73%
Warper	249024	11.98%
Wobble	135010	6.50%
Total	2078342	100.00%

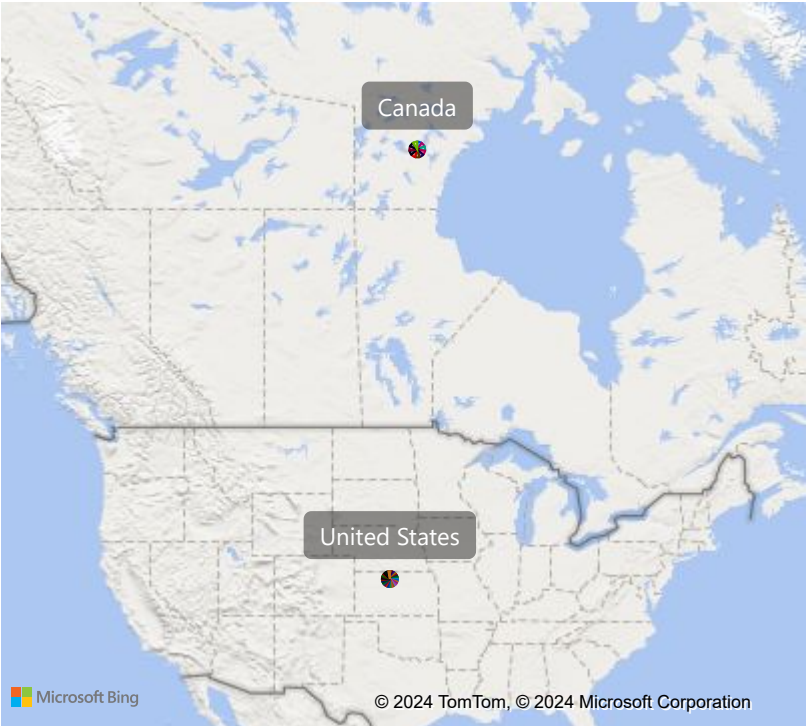
Country	Revenue	%GT Revenue
United States	1612411	77.58%
Canada	465931	22.42%
Total	2078342	100.00%

Revenue by Country

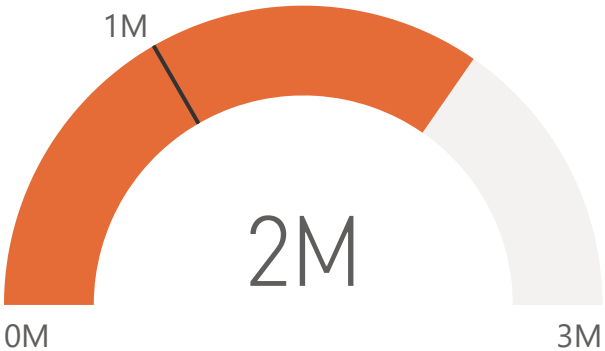
Count... ● United States ● Canada



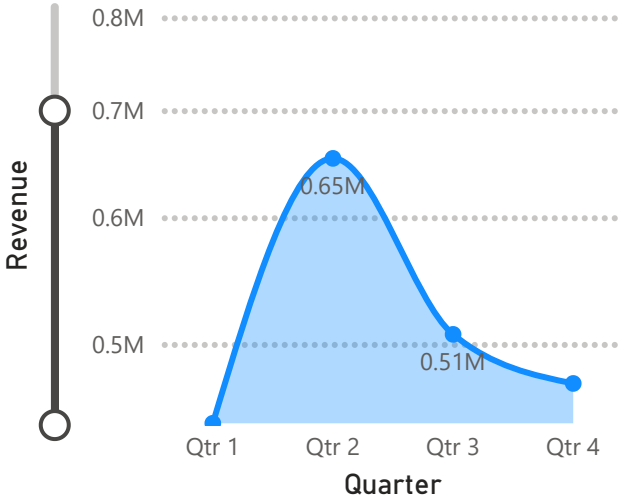
Sales Region



Revenue



Revenue by Quarter



Revenue by City

