



Total Funded Amount

\$2,097,650.00

Total Loan Amount

\$2,358,000.00

Average Loan Amount

\$686.26

LocationName

Region

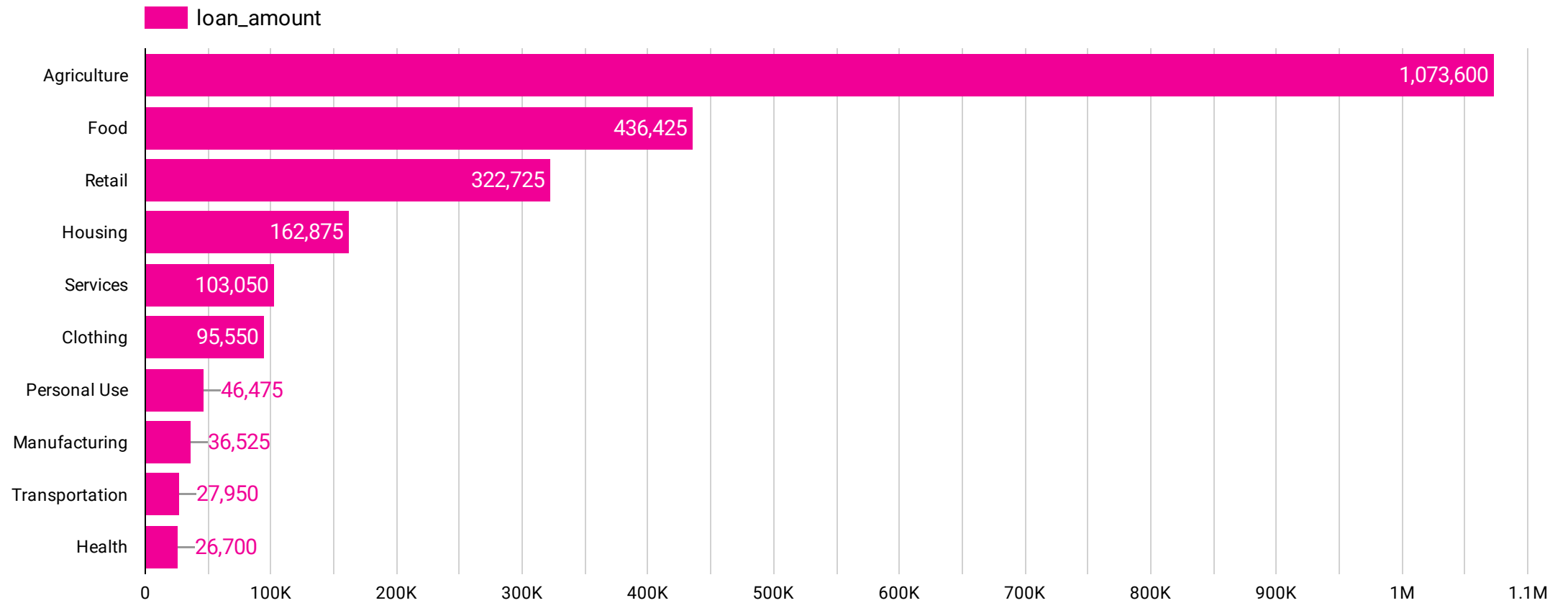
Equals

Enter a value

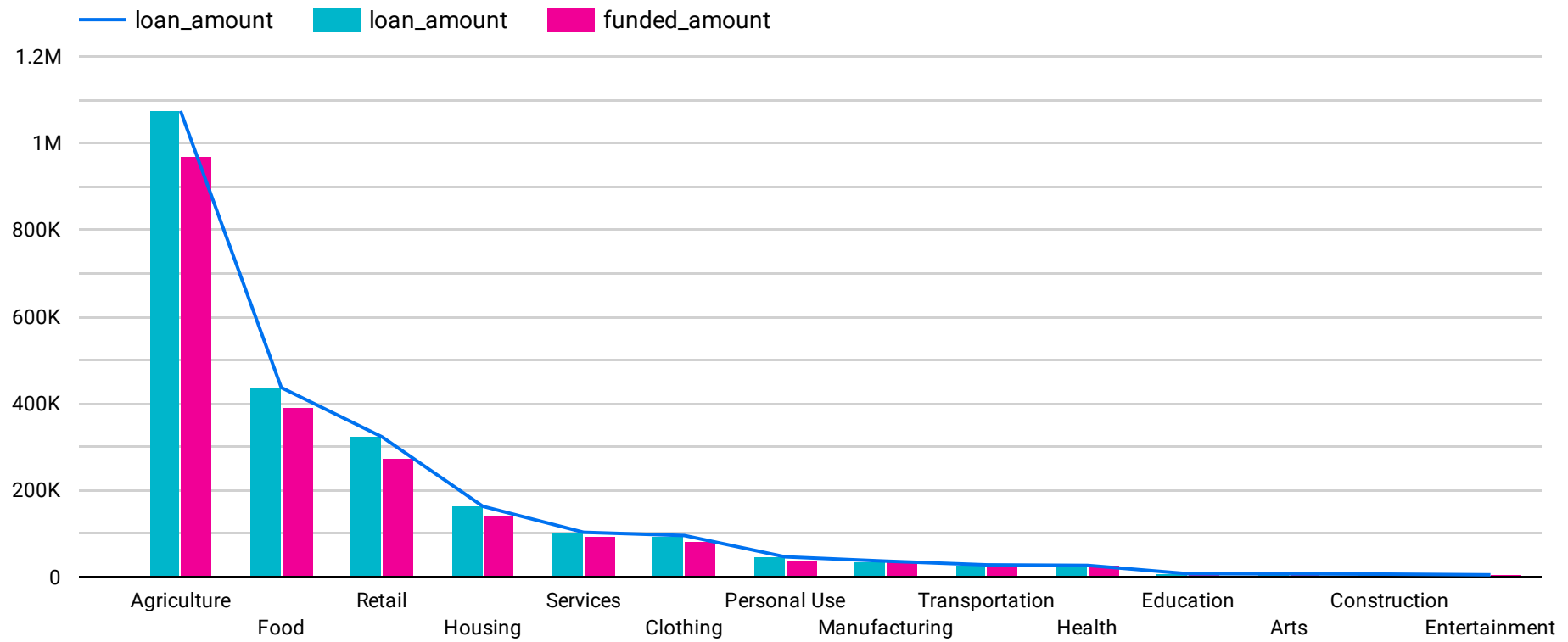
Select date range

	Loan Amount	Funded Amount	Location	Region	Interval	Sector	Date	Term
1.	1000	1000	San Miguel, El Salvador	San Miguel	bullet	Agriculture	13 Feb 2014	14
2.	500	500	San Miguel, El Salvador	San Miguel	monthly	Food	26 Nov 2015	14
3.	500	500	San Vicente, El Salvador	San Vicen...	monthly	Agriculture	15 Jun 2017	14
4.	800	800	San Miguel, El Salvador	San Miguel	bullet	Agriculture	16 Feb 2016	15
5.	300	300	San Miguel, El Salvador	San Miguel	monthly	Agriculture	30 Aug 2016	14
6.	500	500	San Miguel, El Salvador	San Miguel	monthly	Food	2 Dec 2016	14
7.	1000	1000	San Miguel, El Salvador	San Miguel	bullet	Agriculture	22 Apr 2017	14
8.	300	300	San Vicente, El Salvador	San Vicen...	bullet	Agriculture	26 May 2017	13
9.	300	300	San Vicente, El Salvador	San Vicen...	bullet	Agriculture	29 Apr 2017	14
10.	500	500	San Vicente, El Salvador	San Vicen...	bullet	Agriculture	22 May 2017	13
11.	500	500	San Vicente, El Salvador	San Vicen...	bullet	Agriculture	29 Apr 2017	14
12.	350	350	San Vicente, El Salvador	San Vicen...	bullet	Agriculture	28 Apr 2017	14
13.	300	300	San Vicente, El Salvador	San Vicen...	bullet	Agriculture	28 Apr 2017	14
14.	200	200	San Vicente, El Salvador	San Vicen...	bullet	Agriculture	21 Apr 2017	14
15.	500	500	San Vicente, El Salvador	San Vicen...	bullet	Agriculture	21 Apr 2017	14
16.	600	600	San Vicente, El Salvador	San Vicen...	bullet	Agriculture	30 Mar 2017	14
17.	200	200	San Vicente, El Salvador	San Vicen...	monthly	Food	6 Mar 2017	14
18.	400	400	San Vicente, El Salvador	San Vicen...	monthly	Agriculture	24 Feb 2017	17
19.	600	600	San Vicente, El Salvador	San Vicen...	monthly	Retail	13 Feb 2017	14
20.	200	200	San Vicente, El Salvador	San Vicen...	bullet	Agriculture	29 Sep 2016	9
21.	600	600	San Vicente, El Salvador	San Vicen...	monthly	Agriculture	24 Aug 2016	14
22.	500	500	San Vicente, El Salvador	San Vicen...	bullet	Agriculture	25 Jun 2016	12

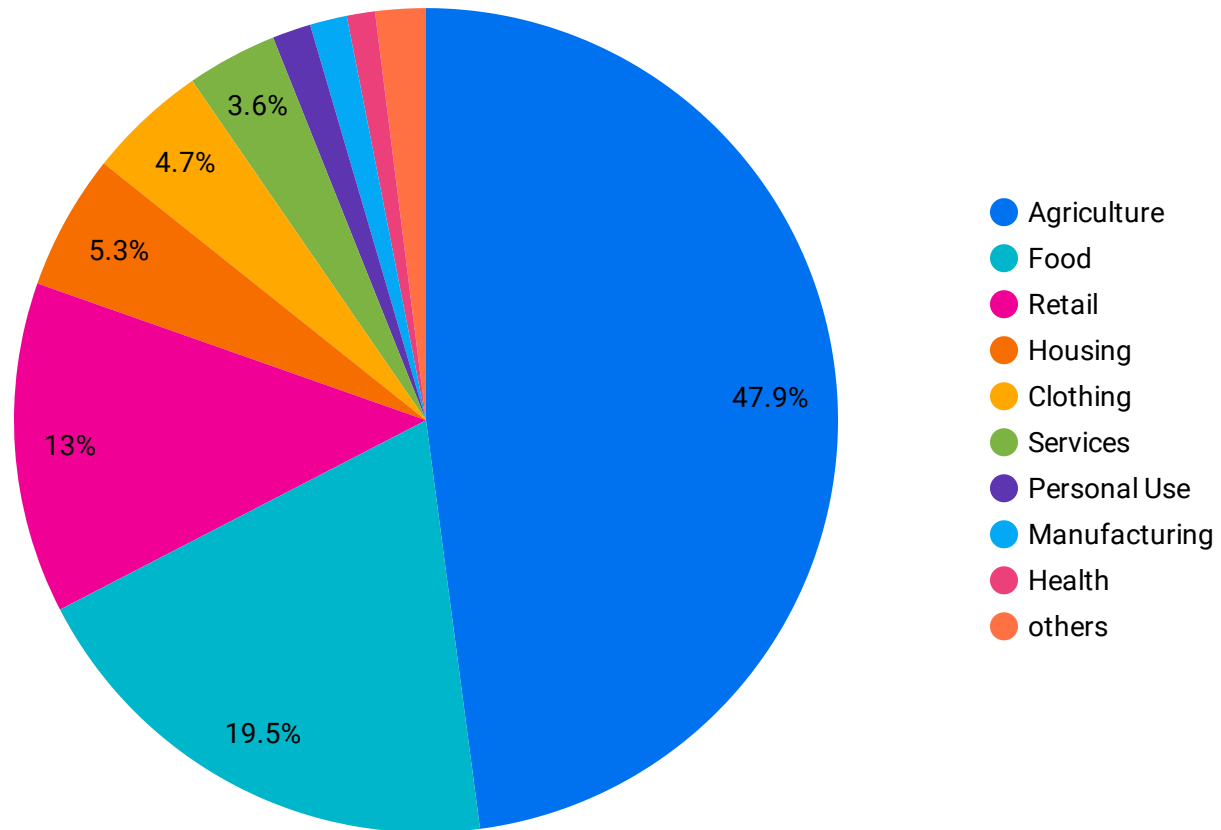
Bar Chart



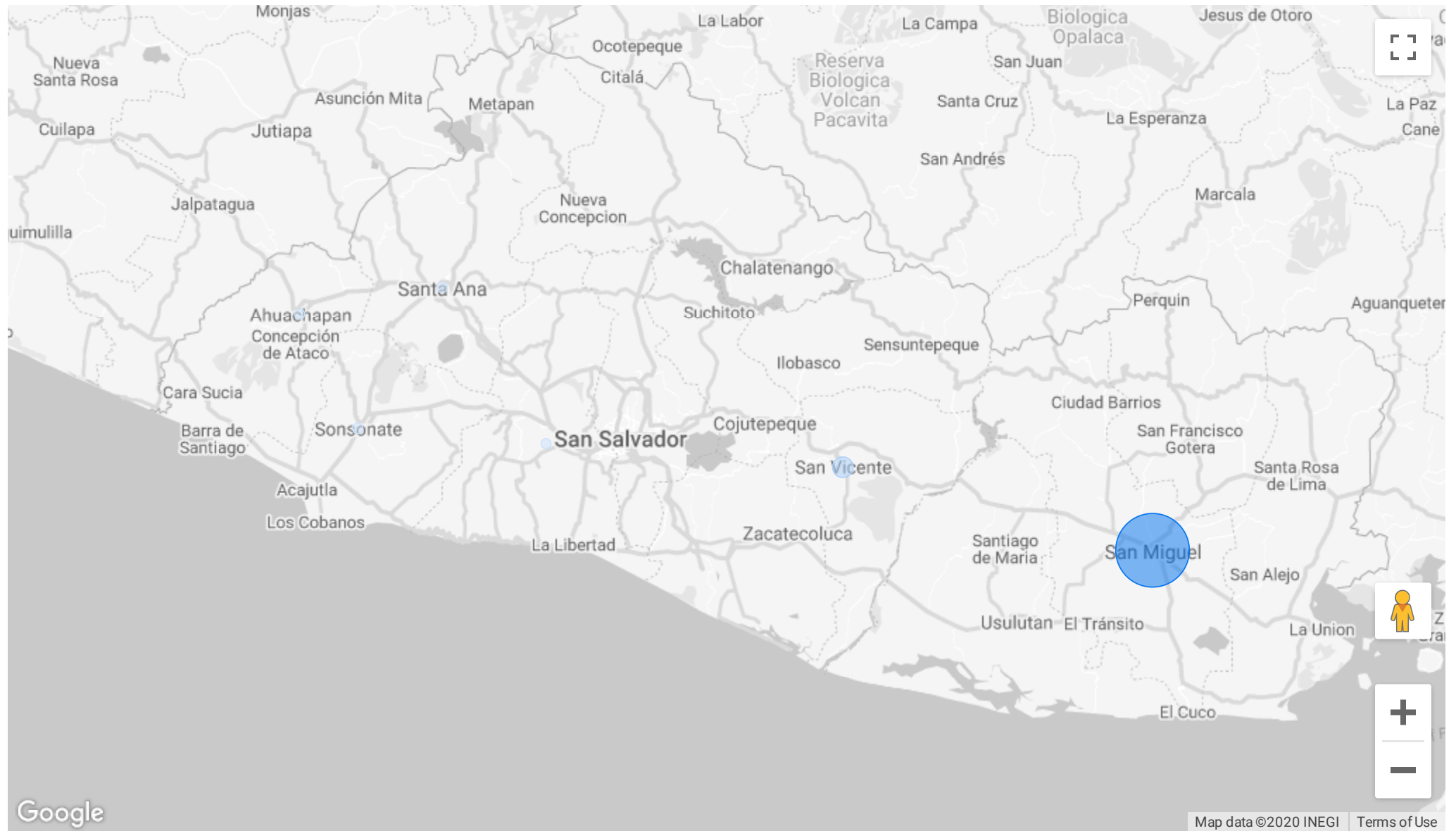
Combo Chart



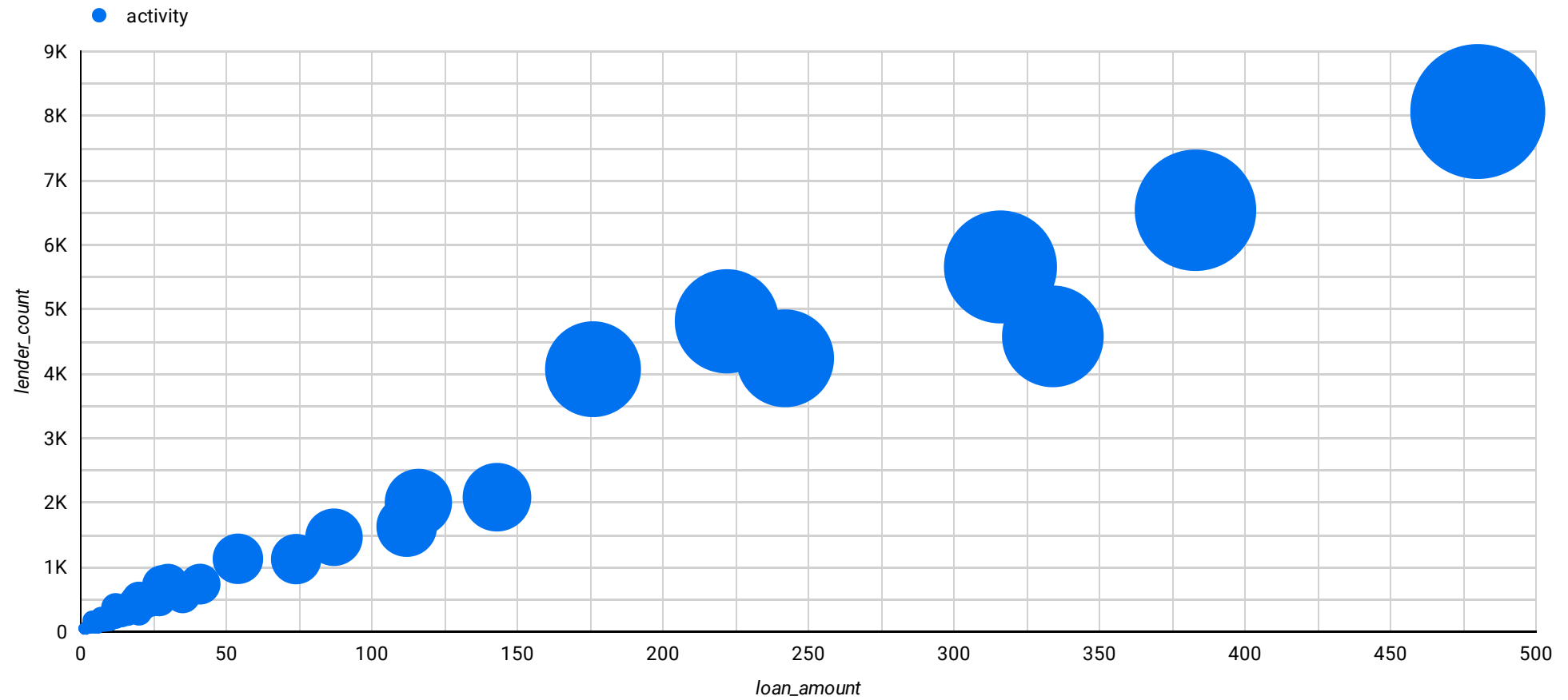
Pie Chart



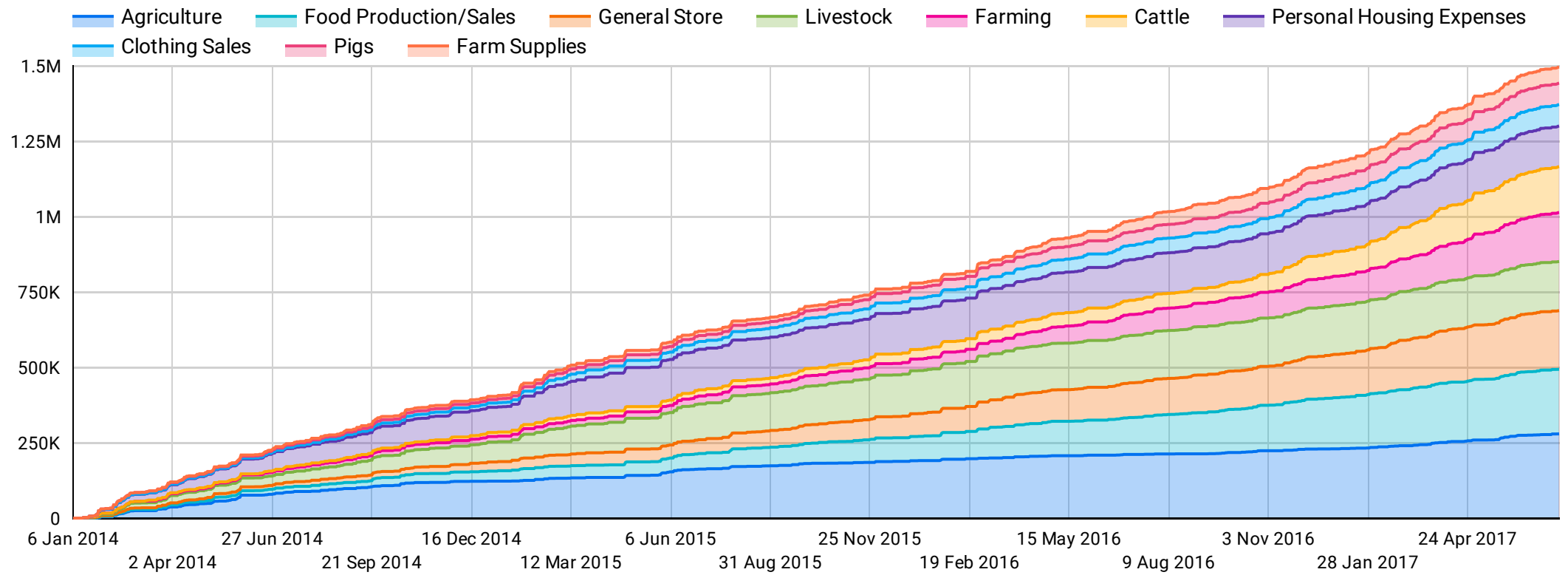
Map



Scatter Plot



Area Chart



Pivot Table

Location	Region	Activity	Sector	Funded Amount
Sonsonate, El ...	Sonsonate	Farming	Agriculture	550
Santa Ana, El ...	Santa Ana	Food Production/Sales	Food	100
		Farming	Agriculture	1,900
		Agriculture	Agriculture	1,150
San Vicente, E...	San Vicente	Weaving	Arts	100
		Utilities	Services	3,000
		Traveling Sales	Retail	200
		Transportation	Transportation	1,850
		Textiles	Arts	400
		Tailoring	Services	1,800
		Shoe Sales	Retail	500
		Services	Services	2,800
		Retail	Retail	6,000
		Poultry	Agriculture	13,050
		Pigs	Agriculture	5,475
		Photography	Services	900
		Pharmacy	Health	600
		Personal Products Sales	Retail	1,950
		Perfumes	Retail	900
		Natural Medicines	Health	3,500
		Livestock	Agriculture	1,000
		Land Rental	Agriculture	850
Grand total				2,097,650

TreeMap




Table with Bars

Activity		Loan Amount ▾
1.	Agriculture	304,600
2.	Food Production/Sales	236,375
3.	General Store	234,075
4.	Livestock	182,925
5.	Farming	180,925
6.	Cattle	173,700
7.	Personal Housing Expenses	155,775
8.	Clothing Sales	83,450
9.	Pigs	76,200
10.	Farm Supplies	60,975
11.	Fruits & Vegetables	56,275
12.	Bakery	41,900
13.	Poultry	41,825
14.	Retail	29,000
15.	Land Rental	23,900

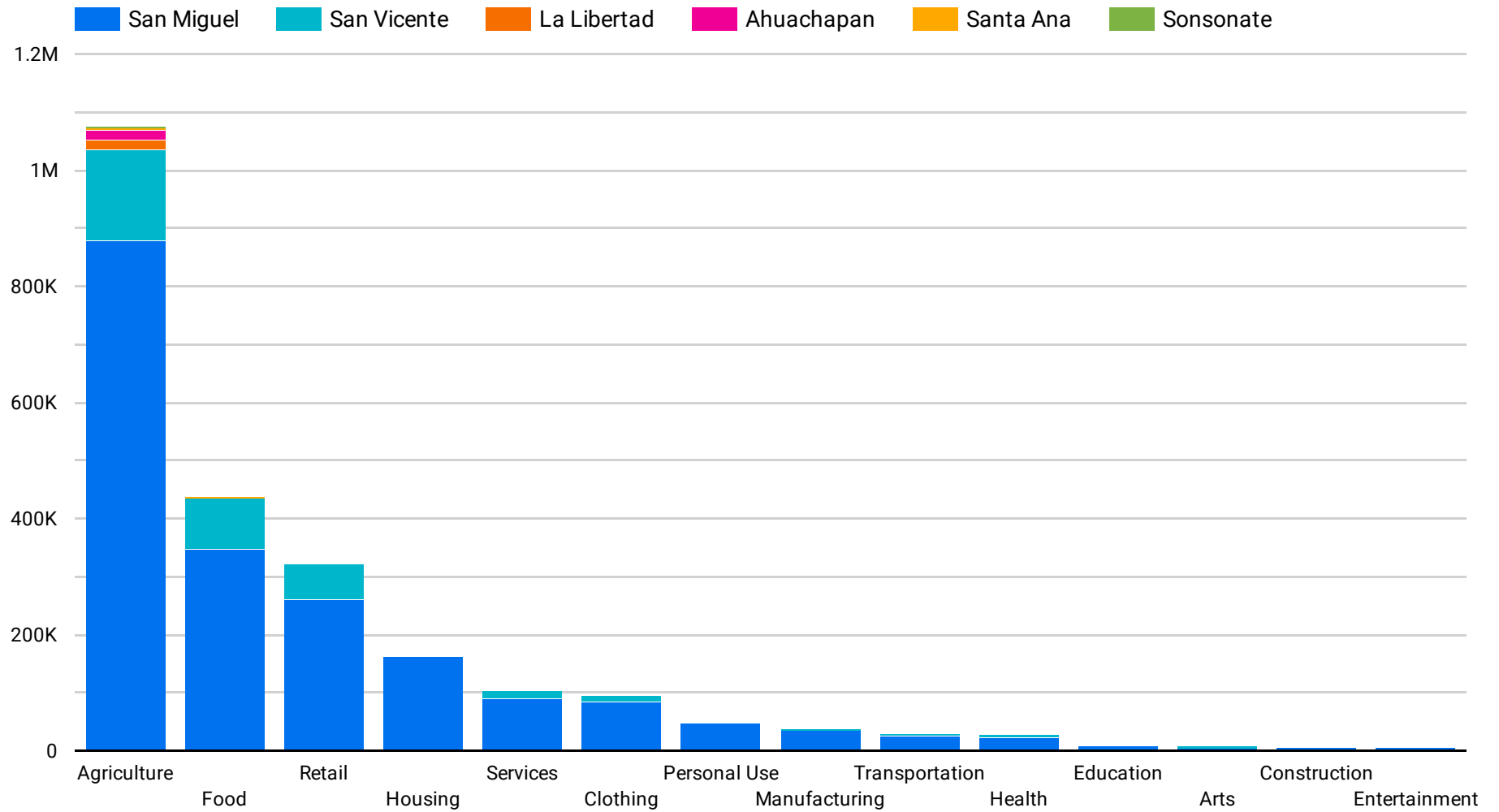
050K100K150K200K250K300K

1 - 99 / 99<>

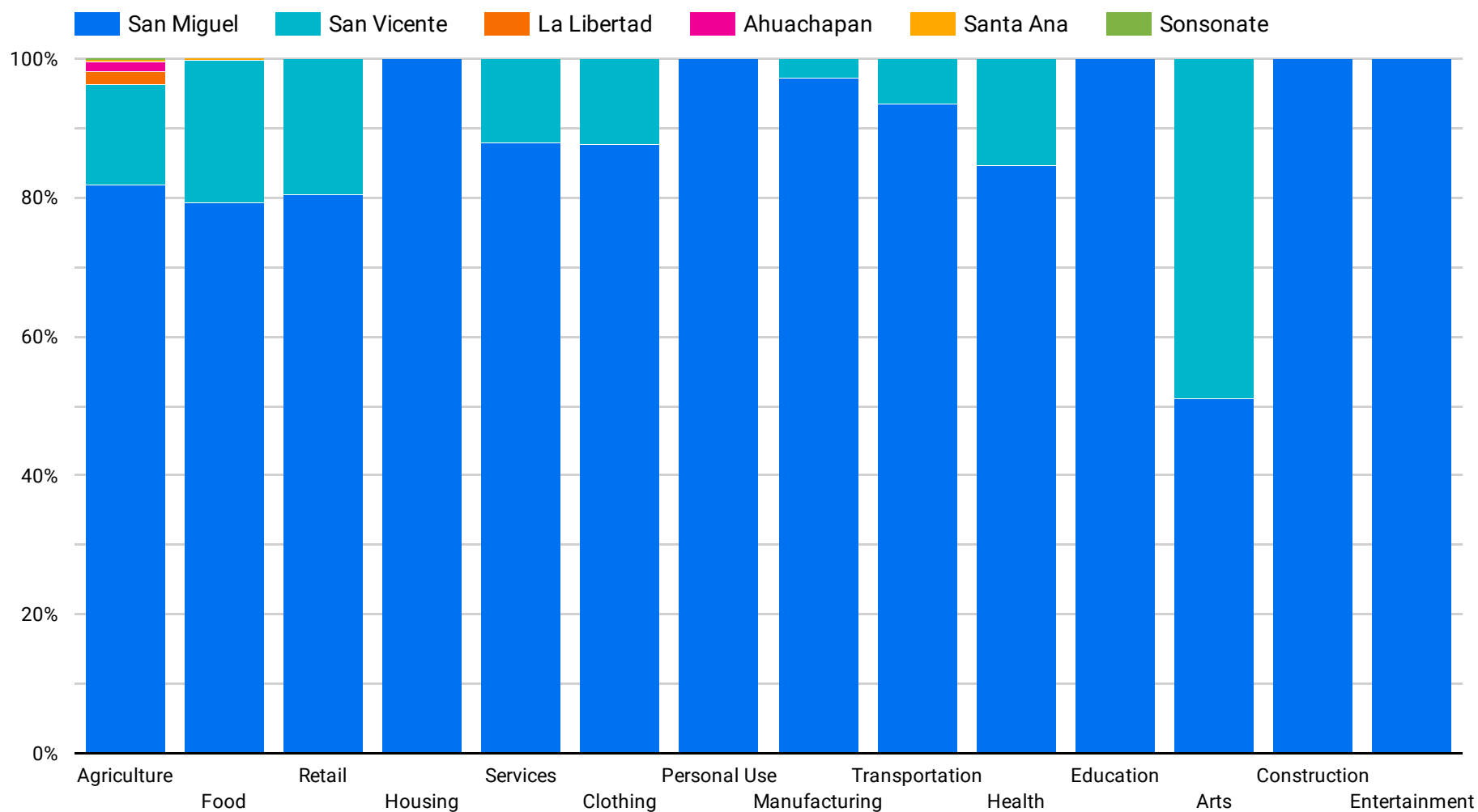
Table with Heatmap

Activity		Loan Amount ▾
1.	Agriculture	304,600
2.	Food Production/Sales	236,375
3.	General Store	234,075
4.	Livestock	182,925
5.	Farming	180,925
6.	Cattle	173,700
7.	Personal Housing Expenses	155,775
8.	Clothing Sales	83,450
9.	Pigs	76,200
10.	Farm Supplies	60,975
11.	Fruits & Vegetables	56,275
12.	Bakery	41,900
13.	Poultry	41,825
14.	Retail	29,000
15.	Land Rental	23,900
16.	Furniture Making	22,975
17.	Services	21,950
18.	Personal Expenses	21,725
19.	Dairy	21,050
20.	Food	19,575
21.	Food Stall	18,650
22.	Transportation	17,525
23.	Auto Repair	16,275

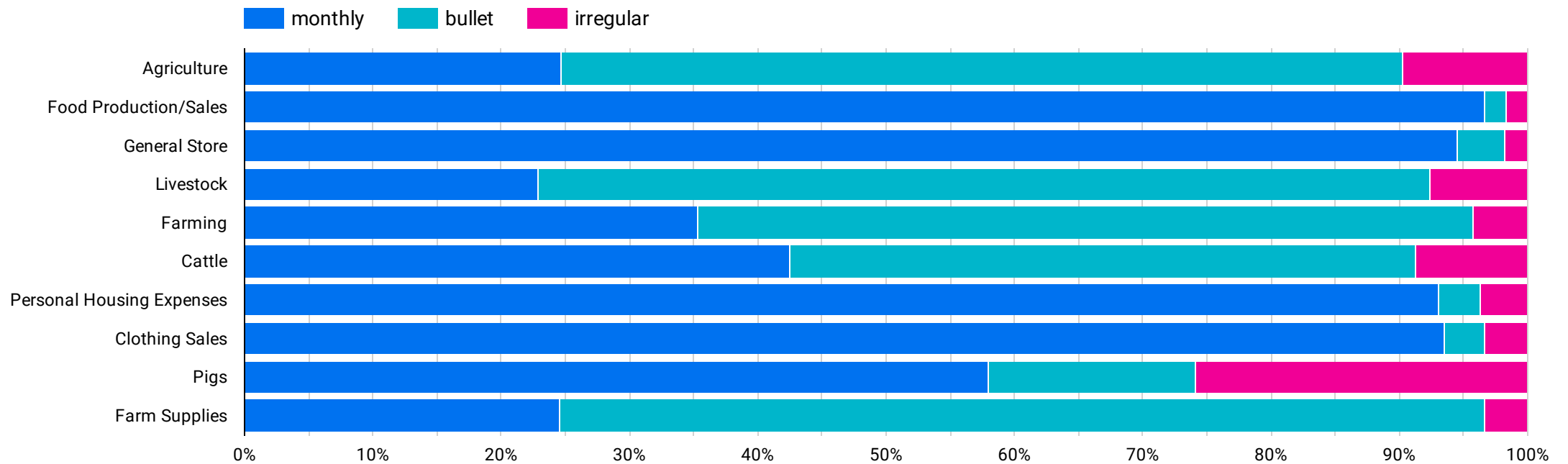
Stacked Column Chart



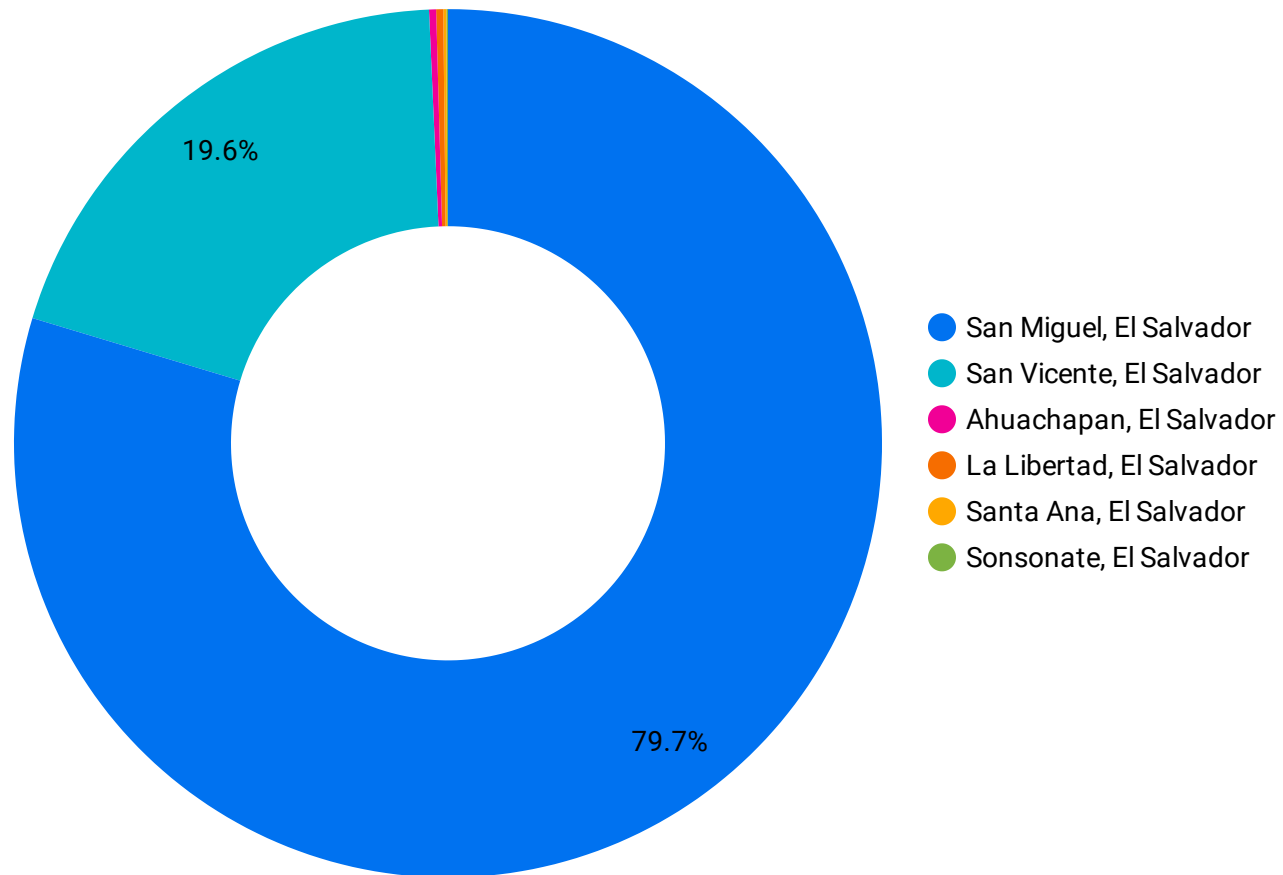
100% Stacked Column Chart



100% Stacked Bar Chart



Donut Chart



Community Visualizations -Beta

