

# Análisis de Ventas

Año

Todas

Mes

Todas

Cantidad de Ventas

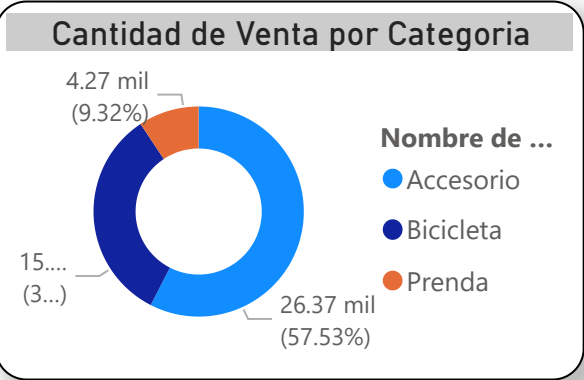
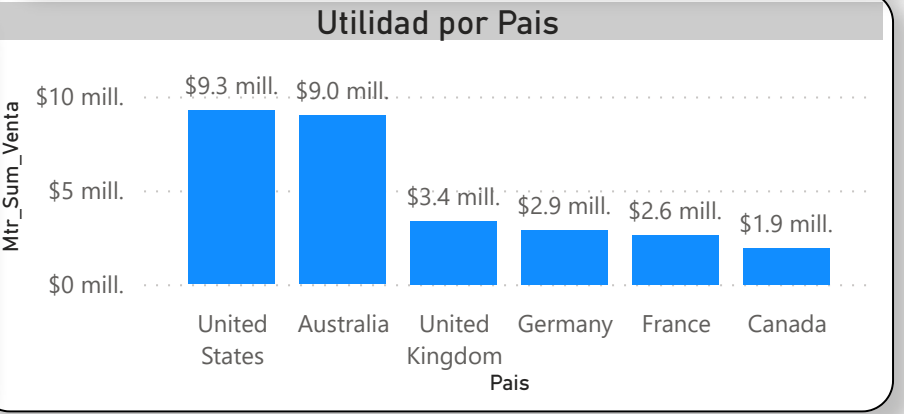
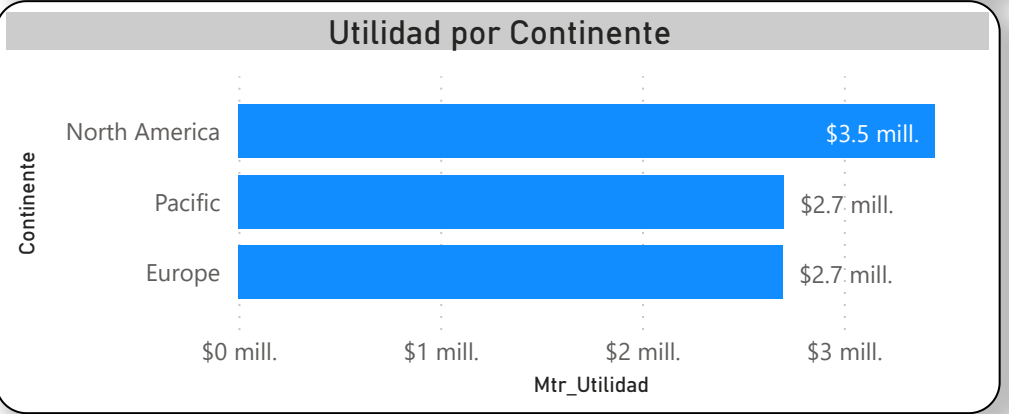
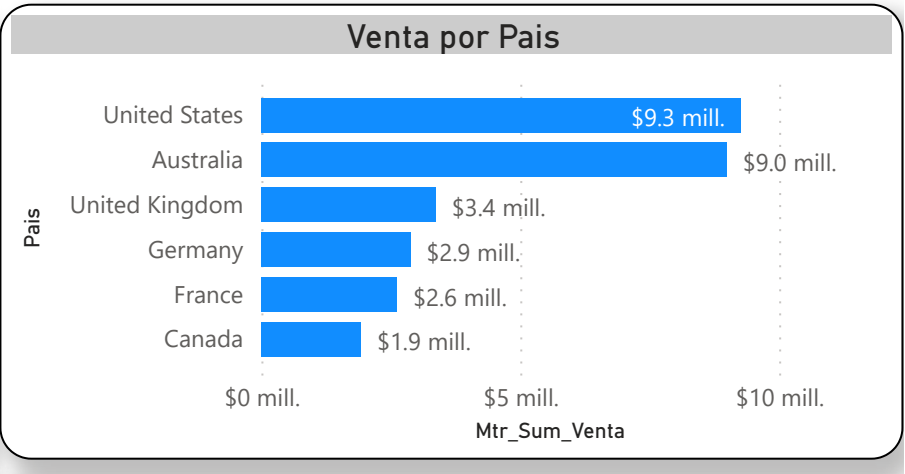
45.83 mil

Total de Venta

\$29.0 mill.

Utilidad

\$8.86 mill.



Resumen de Ventas por Tiendas					
Tienda	Cant. Venta	Total Venta	Total Costo	Utilidad	Margen
Plaza Nortes	24606	\$14,511,104.5	10,056,305.66	\$4,454,798.87	30.70 %
Jockey Plaza	10485	\$8,988,699.1	6,285,303.36	\$2,703,395.74	30.08 %
Real Plaza Salaverry	5357	\$3,368,344.7	2,344,702.83	\$1,023,641.90	30.39 %
La Rambla	5250	\$1,763,270.2	1,212,688.18	\$550,581.97	31.23 %
Plaza San Miguel	76	\$237,785.0	167,178.92	\$70,606.07	29.69 %
Total	45832	\$29,046,375.2	20,190,978.08	\$8,855,397.12	30.49 %