

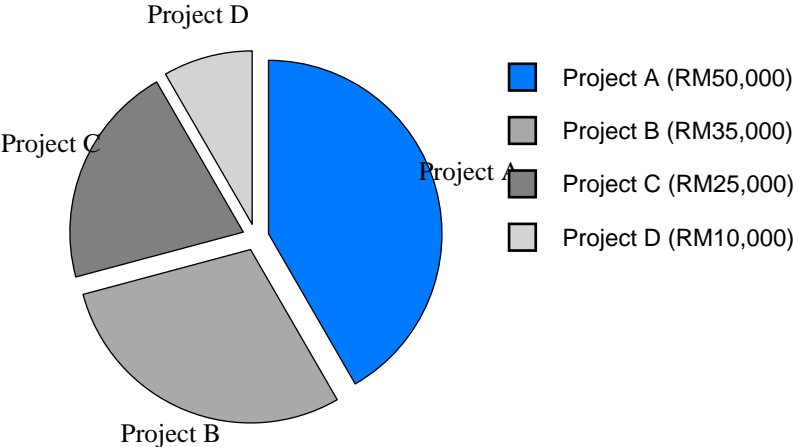
# Quadratic Funding Impact Report: Disaster Relief

## Summary of Fund Distribution and Impact

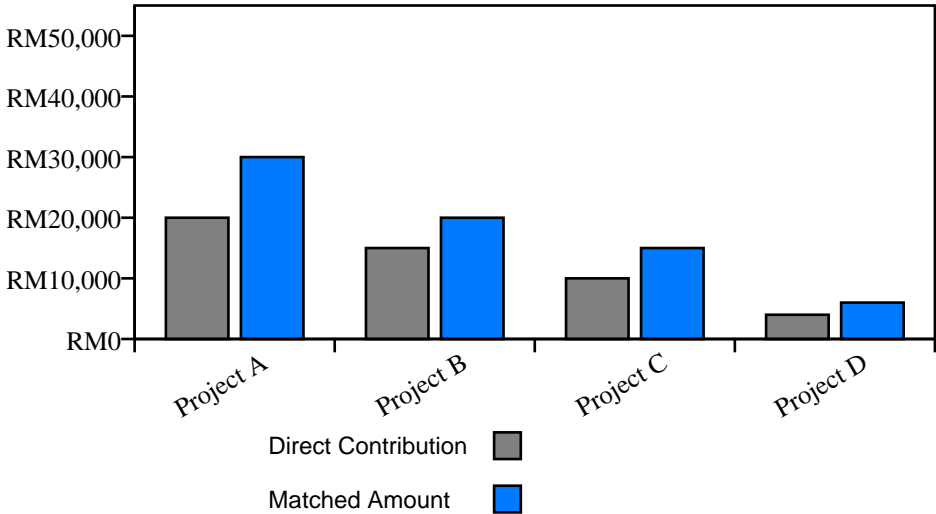
### Overall Impact Highlights

Total Distributed: RM120,000  
Total Contributors: 500  
Total Matched Funding: RM71,000 (59.2%)

### Funding Allocation per Project

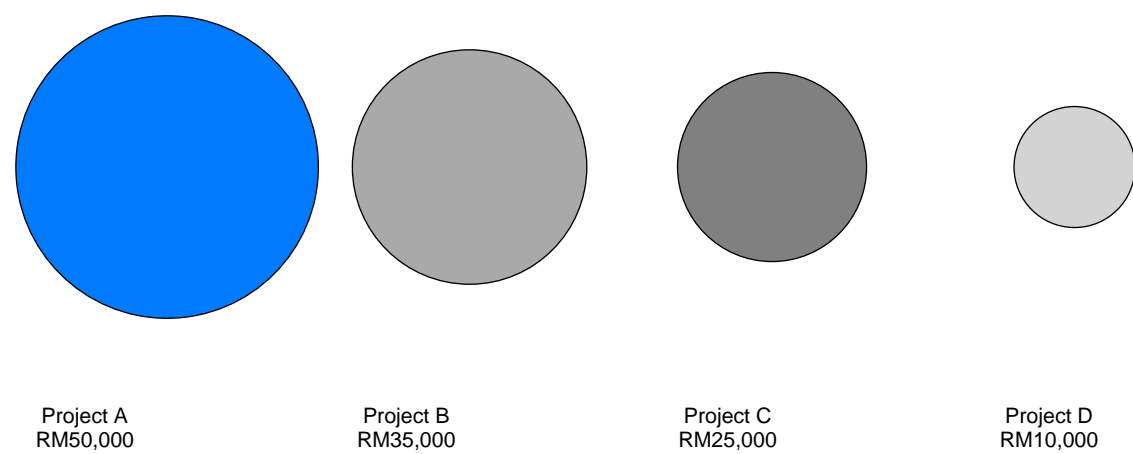


### Funding Breakdown: Direct vs Matched

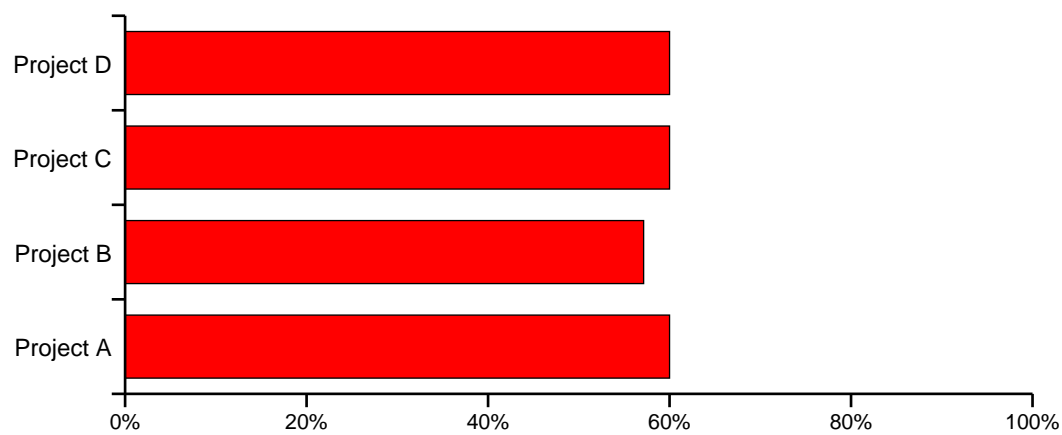


# Detailed Project Funding & Analysis

## Relative Funding Received by Project



## Project Matching Boost Percentage



## Project Summaries

### Project A: Flood Aid

**Total Funding: RM50,000**

Provided essential supplies and support to communities affected by recent flooding events.

Area Served: Klang Valley Region

Matching Boost: 60.0% (RM30,000 matched from RM20,000 direct)

***Project B: Fire Recovery***

**Total Funding: RM35,000**

Assisted families and individuals in rebuilding efforts following devastating fires.

Area Served: East Coast District

Matching Boost: 57.1% (RM20,000 matched from RM15,000 direct)

***Project C: Landslide Relief***

**Total Funding: RM25,000**

Delivered immediate relief and safety assessments in areas impacted by landslides.

Area Served: Highland Communities

Matching Boost: 60.0% (RM15,000 matched from RM10,000 direct)

***Project D: Typhoon Response***

**Total Funding: RM10,000**

Provided rapid response aid, including food and shelter, post-typhoon impact.

Area Served: Coastal Settlements

Matching Boost: 60.0% (RM6,000 matched from RM4,000 direct)