

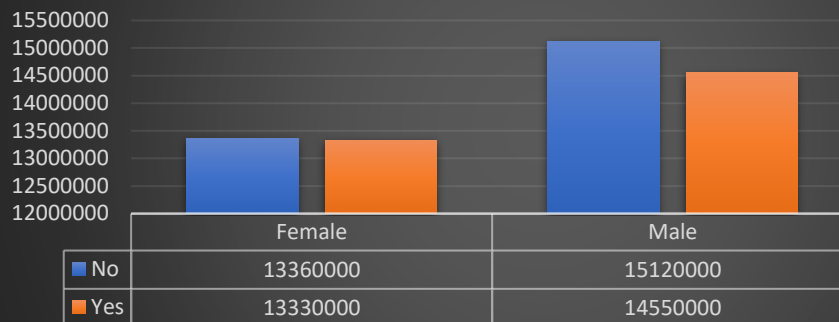
# Bike Sales Data

## Age

25  
26  
27  
28  
29  
30  
31  
32

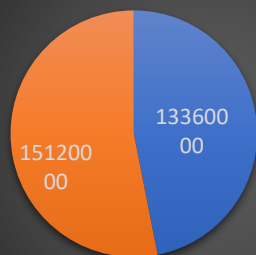
Sum of Income

## Gender Income



Gender

Sum of Income

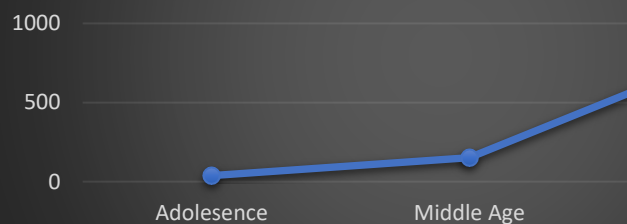


Gender

Female  
Male

Count of Purchased Bike

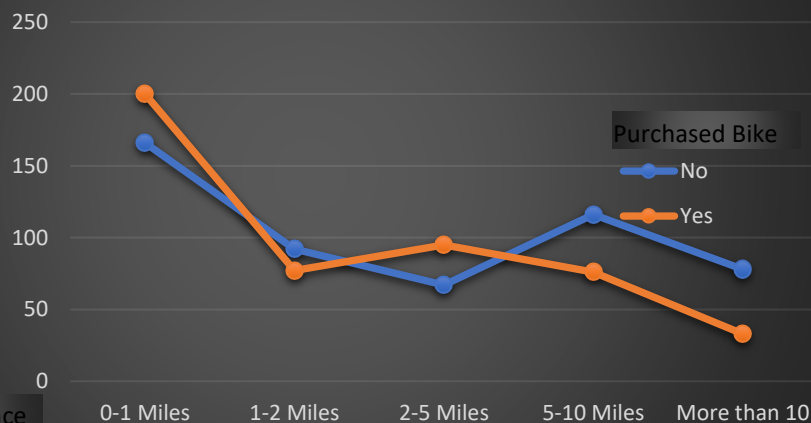
## Age Category



Age Category

Purchased Bike

Count of Age Category



Commute Distance

Sum of

Educational

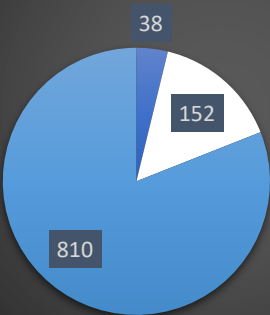
# shboard

Count of Purchased Bike

Age Category

Purchased Bike

- No
- Yes



Age Category

- Adolescence
- Middle Age
- Old

Occupation

Clerical

Management

Manual

Region

Europe

North America

Pacific

Cars

Partial High School

Partial College

High School

Graduate Degree

Bachelors

Purchased Bike

- Yes
- No

0 100 200 300