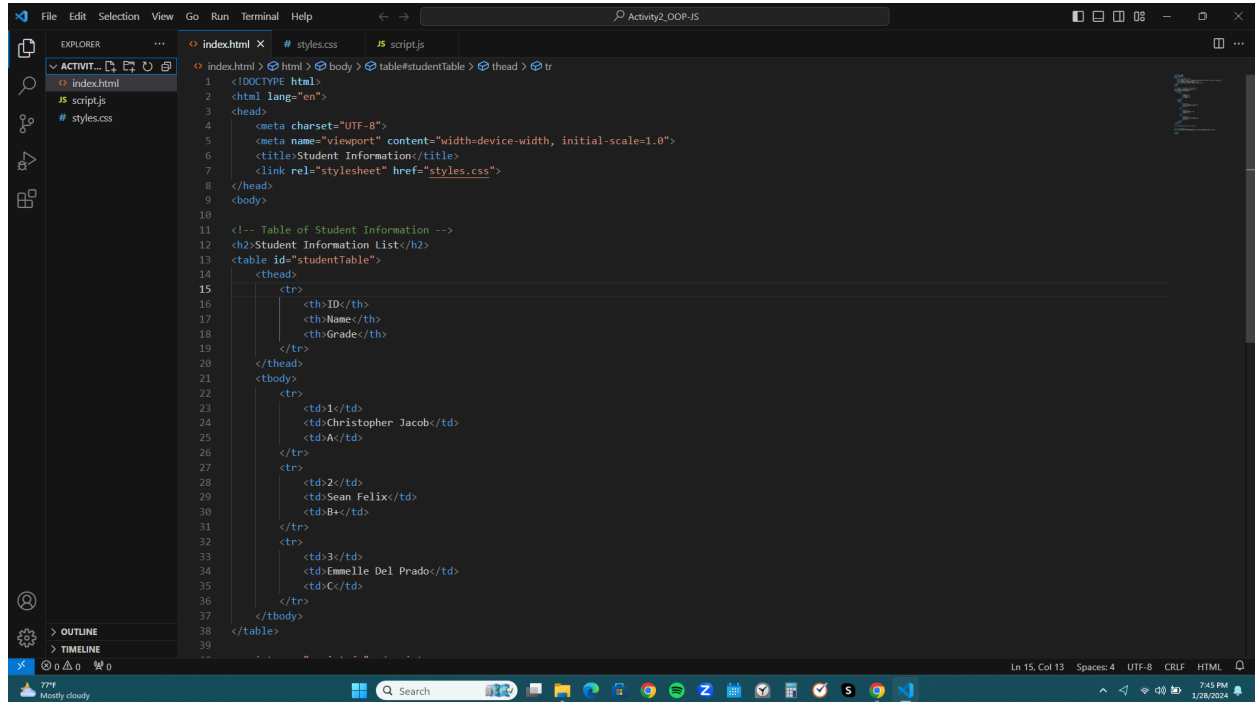


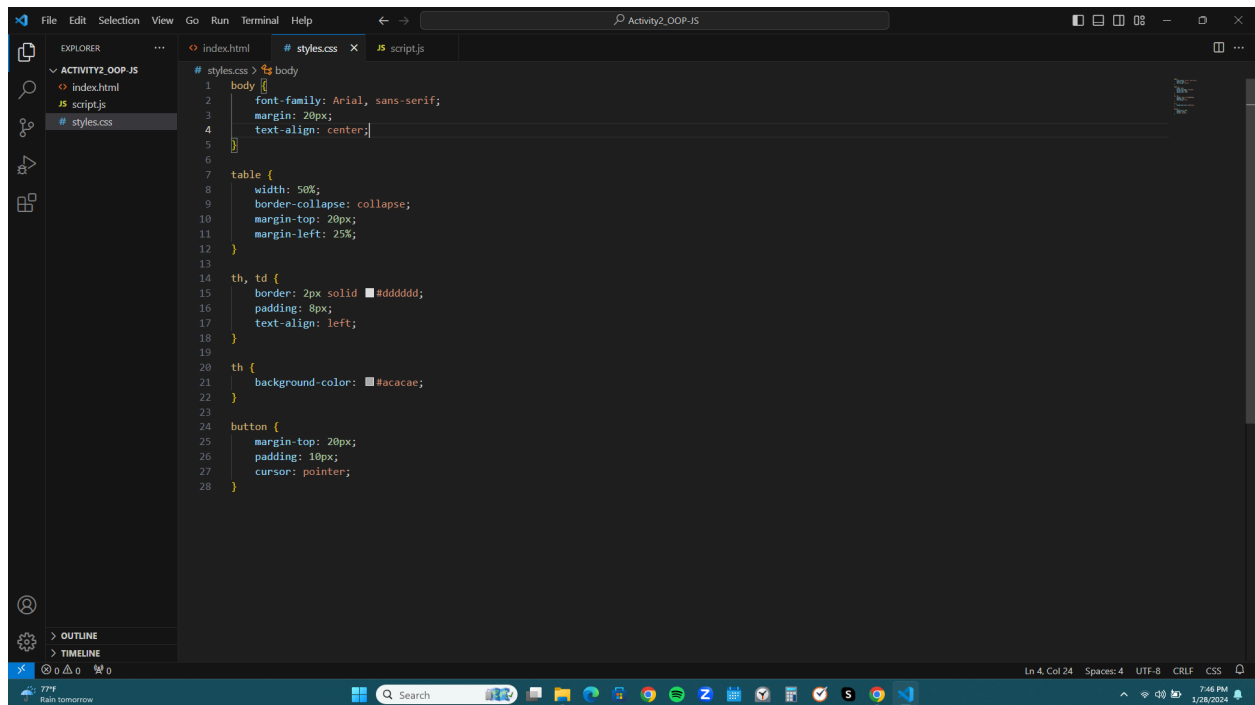
JACOB, Christopher Jr, M.
BSIT-2, Block-B
ITPC-222

HTML:



```
1 <!DOCTYPE html>
2 <html lang="en">
3 <head>
4   <meta charset="UTF-8">
5   <meta name="viewport" content="width=device-width, initial-scale=1.0">
6   <title>Student Information</title>
7   <link rel="stylesheet" href="styles.css">
8 </head>
9 <body>
10
11 <!-- Table of Student Information -->
12 <h2>Student Information List</h2>
13 <table id="studentTable">
14   <thead>
15     <tr>
16       <th>ID</th>
17       <th>Name</th>
18       <th>Grade</th>
19     </tr>
20   </thead>
21   <tbody>
22     <tr>
23       <td>1</td>
24       <td>Christopher Jacob</td>
25       <td>Ac</td>
26     </tr>
27     <tr>
28       <td>2</td>
29       <td>Sean Felix</td>
30       <td>B</td>
31     </tr>
32     <tr>
33       <td>3</td>
34       <td>Emmelle Del Prado</td>
35       <td>C</td>
36     </tr>
37   </tbody>
38 </table>
39
```

CSS:



```
1 body {
2   font-family: Arial, sans-serif;
3   margin: 20px;
4   text-align: center;
5 }
6
7 table {
8   width: 50%;
9   border-collapse: collapse;
10  margin-top: 20px;
11  margin-left: 25%;
12 }
13
14 th, td {
15   border: 2px solid #add8e6;
16   padding: 8px;
17   text-align: left;
18 }
19
20 th {
21   background-color: #a6a6a6;
22 }
23
24 button {
25   margin-top: 20px;
26   padding: 10px;
27   cursor: pointer;
28 }
```

JAVASCRIPT:

```
// JavaScript to display the welcome alert
window.onload = function() {
    var userName = prompt("Enter your name:");
    alert("Welcome to " + (userName || "User/Student"));
}

// JavaScript to print the student information table
function printStudentList() {
    var printWindow = window.open('', '_blank');
    printWindow.document.write('<html><head><title>Student
Information</title></head><body>');

    var tableHtml = document.getElementById('studentTable').outerHTML;
    printWindow.document.write('<h2>Student Information List</h2>');
    printWindow.document.write(tableHtml);

    printWindow.document.write('</body></html>');
    printWindow.document.close();
    printWindow.print();
}
```

OUTPUT:

The screenshot shows a web browser window with a single tab titled "Student Information". The address bar displays the file path: `C:/Users/Lenovo/Documents/Nior_Files/Activity2_OOP-JS/index.html`. A modal alert box is open in the center of the screen, displaying the text "This page says" and "Welcome to User/Student" with an "OK" button. Below the alert, a table is visible with the following data:

ID	Name	Grade
1	Christopher	A
2	Sean Felix	B+
3	Emmelle Del Prado	C

The Windows taskbar at the bottom shows the system clock as 7:47 PM on 1/28/2024, along with weather information (77°F, Rain tomorrow) and various application icons.

Student Information List

ID	Name	Grade
1	Christopher Jacob	A
2	Sean Felix	B+
3	Emmelle Del Prado	C

Print Student List


Student Information Lis

ID	Name	Grade
1	Christopher Jacob	A
2	Sean Felix	B+
3	Emmelle Del Prado	C

Student Information List

ID	Name	Grade
1	Christopher Jacob	A
2	Sean Felix	B+
3	Emmelle Del Prado	C

Print 1 sheet of paper

Destination  Microsoft Print to PDF

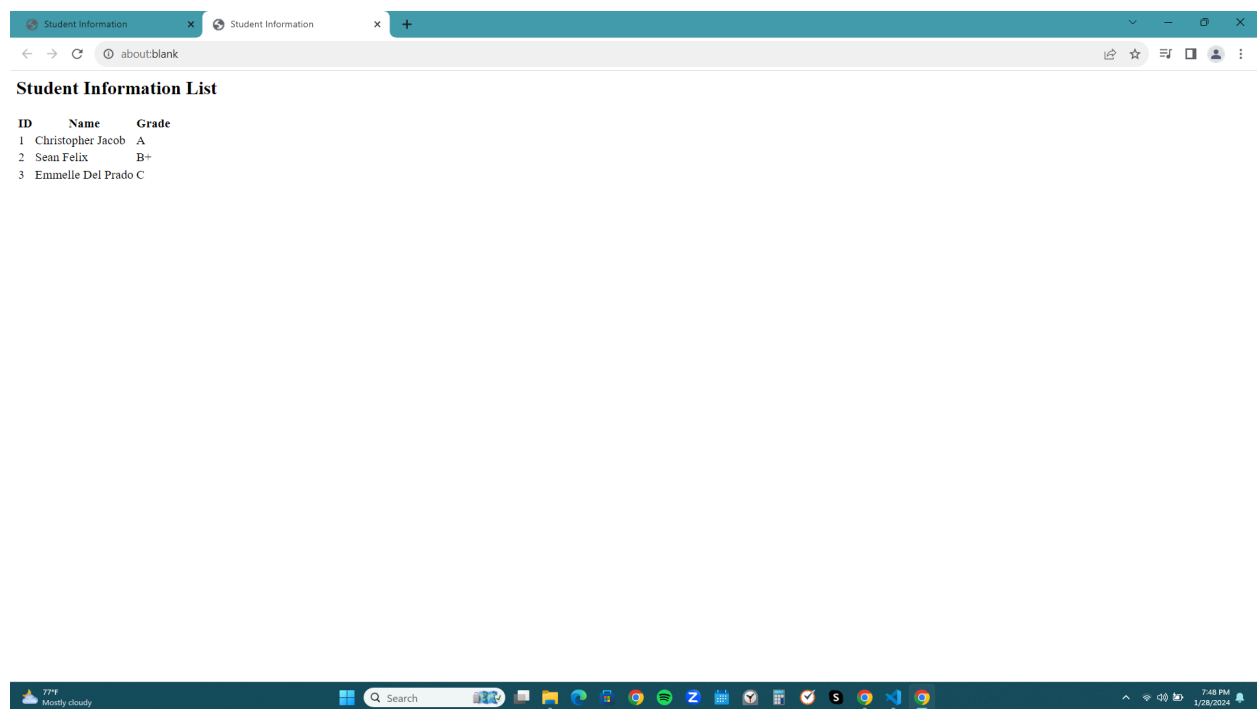
Pages All

Layout Portrait

Color Color

More settings

Print Cancel



Uploading at Github: