

Application Design Document

Contents

Important links.....	2
URL GitHub Repository	2
Links to website	2
Proj-mysql database login details	2
YouTube video	2
Application Fact Sheet	3
Application description	3
key features of the website	3
Storyboard	4
Home	4
Parent Pages	4
Child Pages.....	8
Entity relationship Diagram (ERD).....	11
UML Diagram	12
Testing website using Web Accessibility Initiative (WAI)	13
Feedback Acquired from Demo – Changes Made	14
Evidence of changes made.....	14
Screenshots of Application	16

Important links

URL GitHub Repository

GitHub Repository Link:

<https://github.com/jscammell/ISAD251Referral>

GitHub SQL Statements Link:

<https://github.com/jscammell/ISAD251Referral/blob/master/Documentation/SQL%20statements%20for%20database.txt>

Links to website

Allocated web server link to run website:

<http://web.socem.plymouth.ac.uk/ISAD251/jscammell/website/Home/index.php>

Allocated API link:

<http://web.socem.plymouth.ac.uk/ISAD251/jscammell/api>

Proj-mysql database login details

Database: ISAD251_JScammell

Password: ISAD251_22212869

Link:

https://proj-mysql.uopnet.plymouth.ac.uk/sql.php?server=1&db=isad251_jscammell&table=appointment&pos=0

YouTube video

YouTube Video Link:

<https://www.youtube.com/watch?v=GyB8M-pjDuw>

Application Fact Sheet

GitHub link to documentation:

<https://github.com/jscammell/ISAD251Referral/tree/master/Documentation>

Application description

The application that I am making is for a family to manage appointments, time and deadlines. 2 users can be selected from the home screen. The 2 options are parent and child which have their own separate pages with different actions that can be performed. As a parent they are able to add details of appointments, view upcoming appointments, change details of appointments, add notes to an appointment that have previously taken place and cancel appointments. Because they are the parent, they have this control for all family members regarding those actions they can perform. The child can perform less actions due to being a child and not giving them adult responsibilities in regard to using the website. The child is able to enter deadlines they need to meet, view their own deadlines, show they have completed a deadline, move the deadline and delete their deadline.

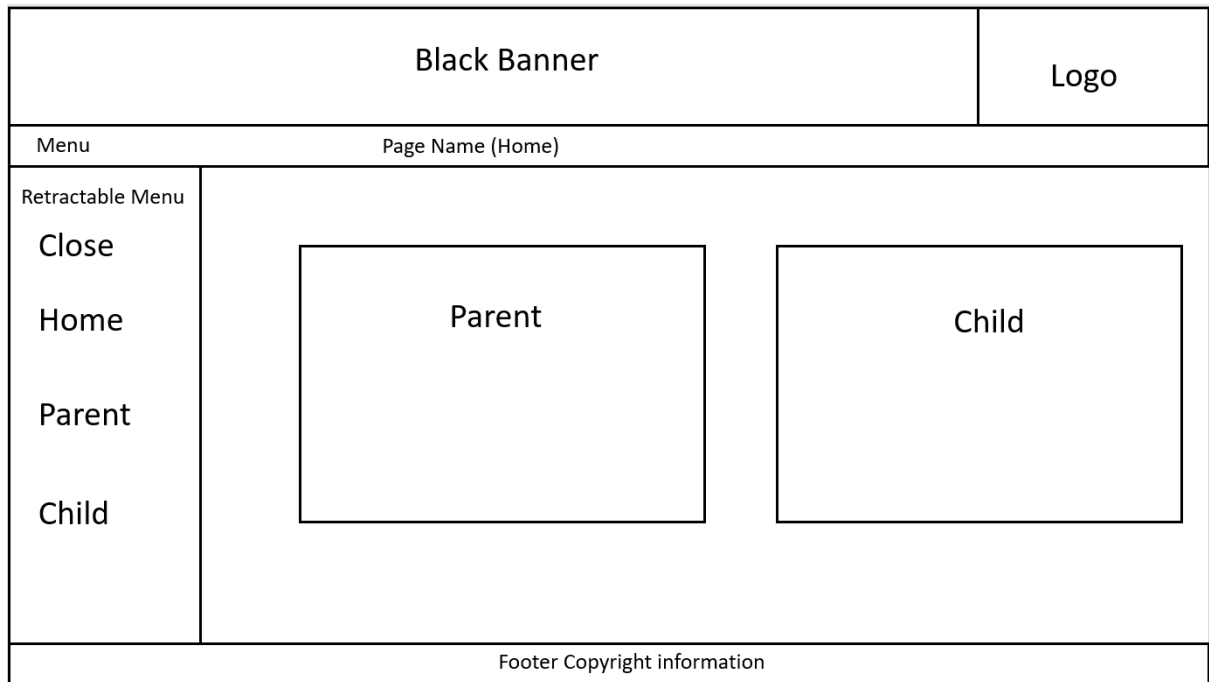
Operating the website is easy as the user is greeted with a home page that allows the selection between a parent or child. On both pages are large and easy to read buttons that bring up a pop up for the buttons related actions once clicked. Selecting view appointments for the parent would bring up all family member appointments for example. For an action that needs data input such as moving the deadline of a child appointment, the pop up will allow data entry of a new date so that it can be moved. The website has been designed to be minimalistic for younger demographics to be able to use due to children needing to use the website.

key features of the website

- Parents can perform actions and manage appointments for the entire family
- Children only being able to view and edit their own appointments.
- The use of pop ups to reduce the number of pages that are needed
- Pages made specifically for each user, parent and child to make it clearer as user specific functions will only be able to be performed on each page.
- Simple use of large buttons to and minimal material on each page to keep navigation smooth and fast loading times

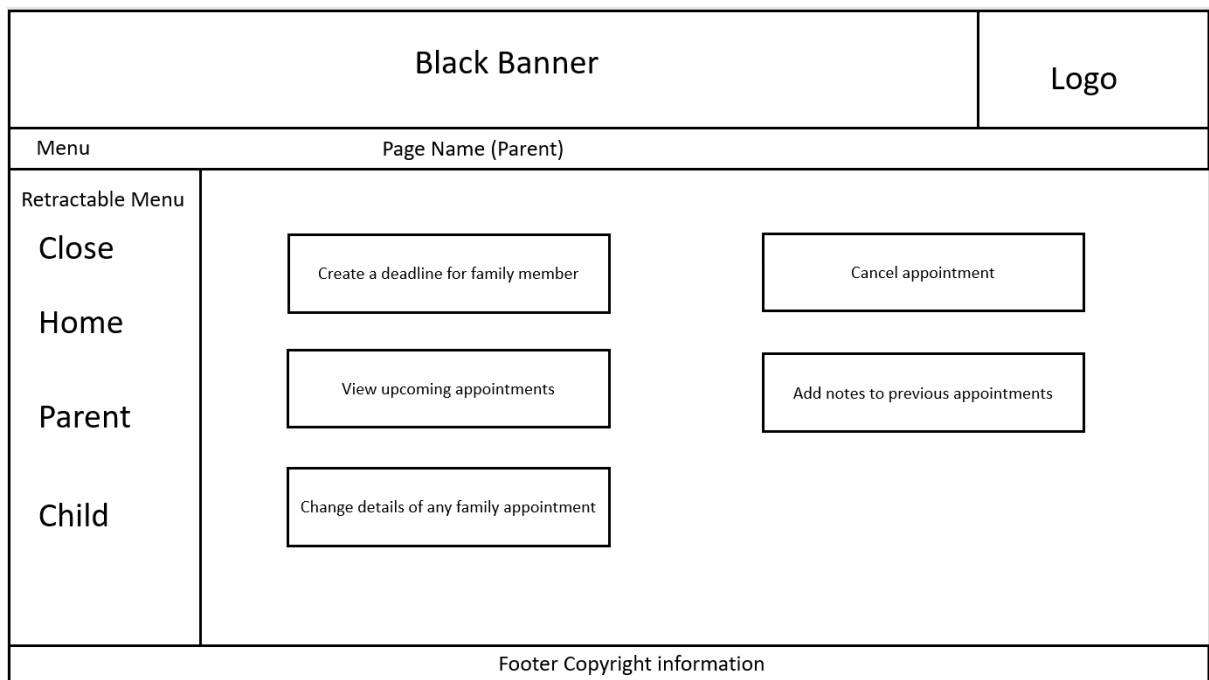
Storyboard

Home



Parent Pages

Parent home screen



Create family deadline

Black Banner		Logo
MenuPage Name (Create Family Deadline)		
Retractable Menu	<div>Appointment Name</div> <div>Appointment Name...</div> <div>Notes</div> <div>Notes...</div> <div>Details</div> <div>Details...</div> <div>Child Name</div> <div>Child Name...</div> <div>Date</div> <div>Date...</div> <div>Submit</div>	
Footer Copyright information		

Cancel Appointment

Black Banner		Logo
MenuPage Name (Cancel Appointment)		
Retractable Menu	<div>Appointment Name</div> <div>Appointment Name...</div> <div>Submit</div>	
Footer Copyright information		

View upcoming appointments

Black Banner					Logo	
Menu		Page Name (View Upcoming Appointment)				
Retractable Menu						
Close		<u>AppointmentID</u> <u>Appointment_Name</u> Notes Details <u>Child_Name</u> Date				
Home						
Parent						
Child						
Footer Copyright information						

Add notes to previous appointments

Black Banner					Logo	
Menu		Page Name (Add Notes To Previous Appointments)				
Retractable Menu		Appointment Name To Be Updated				
Close		<div>Appointment Name...</div>				
Home		Notes				
		<div>Notes...</div>				
Parent		<div>Submit</div>				
Child						
Footer Copyright information						

Change details of any family appointment

Black Banner		Logo
Menu		Page Name (Change Details Of Any Family Appointment)
Retractable Menu	<div>Appointment Name To Be Updated</div> <div>Appointment Name...</div> <div>Details</div> <div>Details...</div> <div>Submit</div>	
Close		
Home		
Parent		
Child		
Footer Copyright information		

Child Pages

Child Home screen

Black Banner		Logo
Menu	Page Name (Child)	
Retractable Menu		
Close	Add details of deadlines to be met	Move deadline
Home	View Upcoming deadlines	Delete deadline
Parent	Show deadline has been met	
Child		
Footer Copyright information		

Add details of deadlines to be met

Black Banner		Logo
Menu	Page Name (Add Details Of Deadlines To Be Met)	
Retractable Menu		
Close	Appointment Name Appointment Name...	
Home	Notes Notes...	
Parent	Details Details...	
Child	Child Name Child Name...	
	Date Date...	
	Submit	
Footer Copyright information		

Move deadline

Black Banner		Logo
Menu		Page Name (Move Deadline)
Retractable Menu	<div>Appointment Name To Be Updated</div> <div>Appointment Name...</div> <div>Date</div> <div>Date...</div> <div>Submit</div>	
Close		
Home		
Parent		
Child		
Footer Copyright information		

View upcoming deadline

Black Banner		Logo
Menu		Page Name (View Upcoming Deadlines)
Retractable Menu		
Close		
Home		
Parent		
Child		
Footer Copyright information		

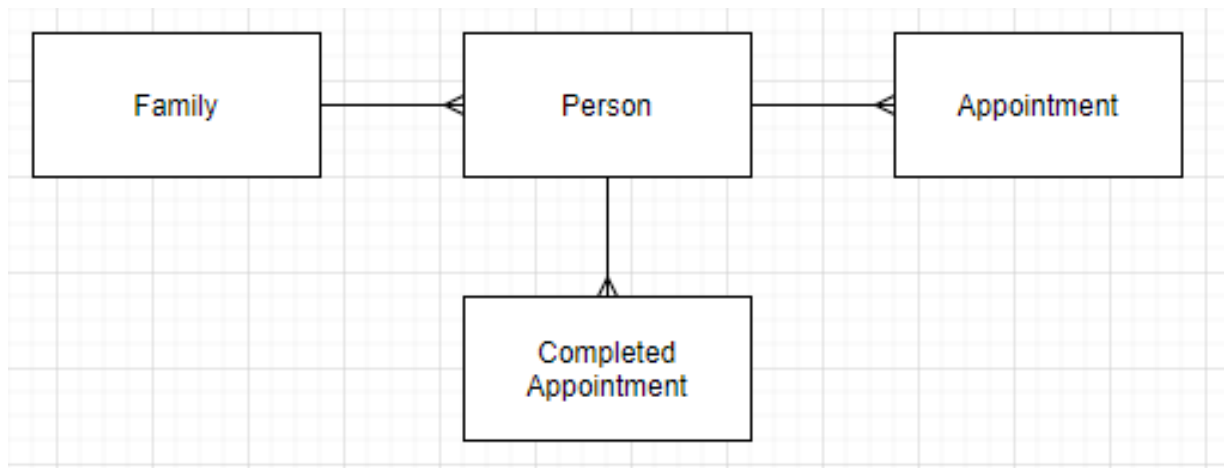
Delete deadline

Black Banner		Logo
MenuPage Name (Delete Deadline)		
Retractable Menu	Appointment Name	
Close	<input type="text" value="Appointment Name..."/>	
Home	<input type="button" value="Submit"/>	
Parent		
Child		
Footer Copyright information		

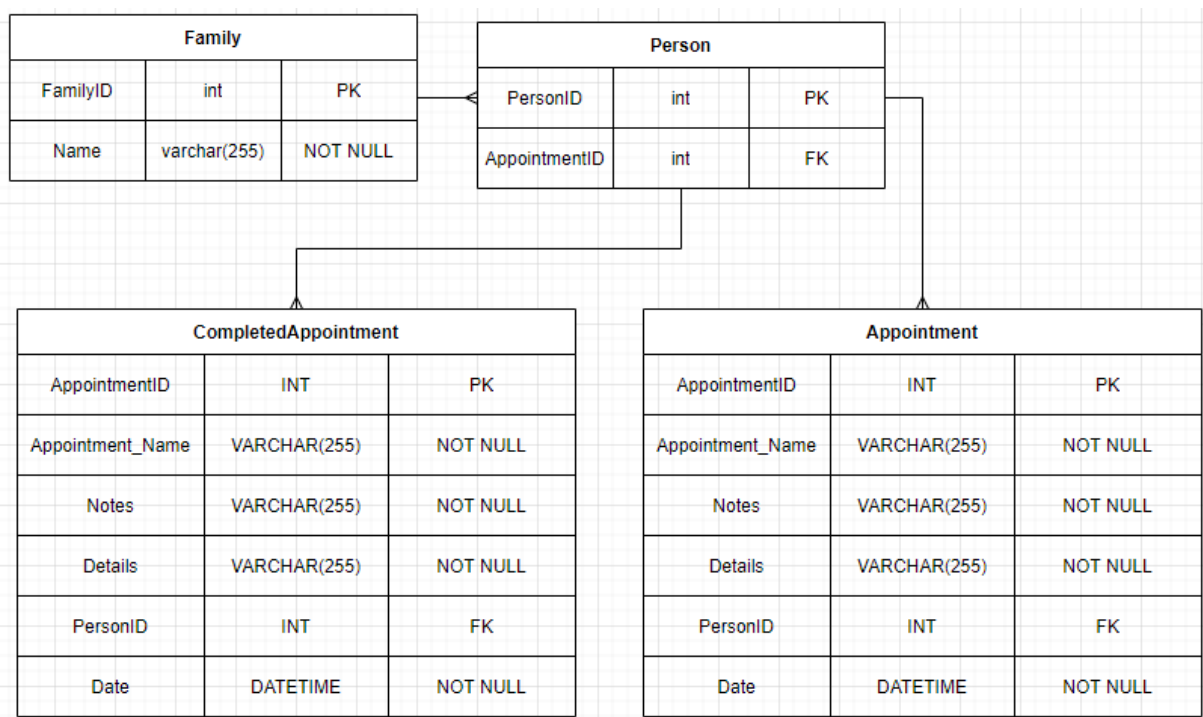
Show deadline has been met

Black Banner		Logo
MenuPage Name (Show Deadline Has Been Met)		
Retractable Menu	Appointment Name	
Close	<input type="text" value="Search..."/>	
Home	<input type="button" value="Search"/>	
Parent		
Child		
Footer Copyright information		

Entity relationship Diagram (ERD)



UML Diagram



Testing website using Web Accessibility Initiative (WAI)

What has been done to work with WAI

Being able to tab through the website without using the mouse makes it easier for people with disabilities trying to navigate the website.

Use of opposing colours to make the button stand out and correlate them to either parent or child.

Use of large buttons so eye tracker technology could easily be used to click the buttons.

Simplistic and modern design with no clutter making it easy to navigate in general so it isn't difficult to use

What I would change and why

Add a setting for buttons to change colour for red blue colour blind people.

For hard of sight people, the use of audio descriptions when hovering over buttons so they know exactly what they're about to click on.

Enlarge font size button to also assist for people hard of sight.

Feedback Acquired from Demo – Changes Made

Feedback from Shirley Atkinson

Feedback for website

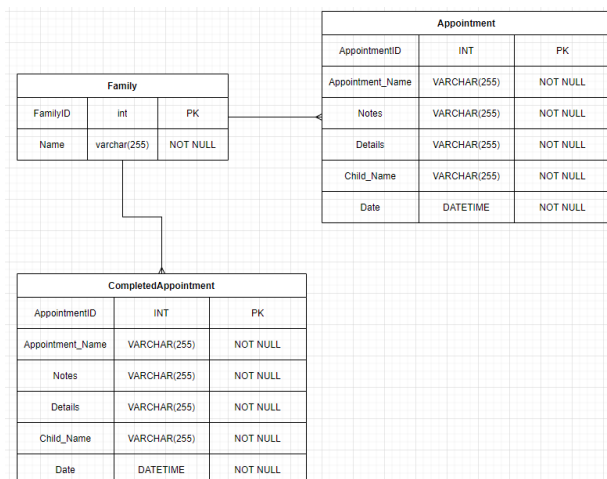
- No need for appointmentId to be displayed viewing the appointment on the website due to the fact that the user doesn't need to know the ID.
- Add a confirm button before data is deleted like on cancel appointment and delete deadline. This is because they need confirmation before a destructive task is taken out.

Feedback for ERD/UML

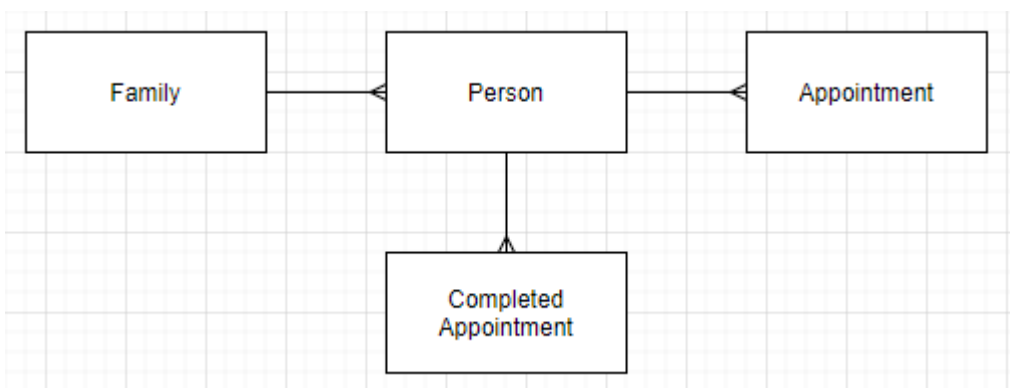
- Add a person table to link the family table and the appointment table
- Simplify the ERD as it currently is a mix of UML and ERD

Evidence of changes made

Original ERD too complicate

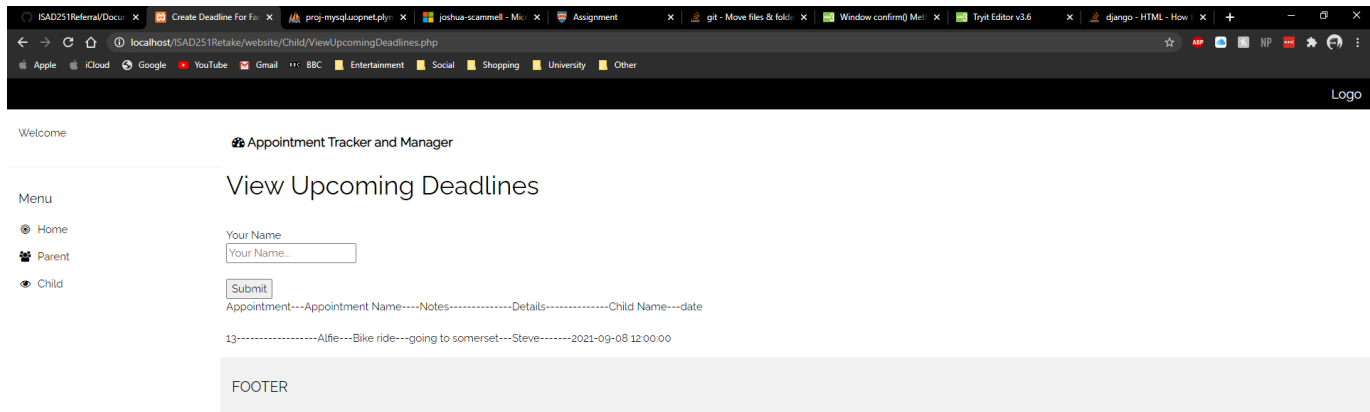


The finish ERD after feedback

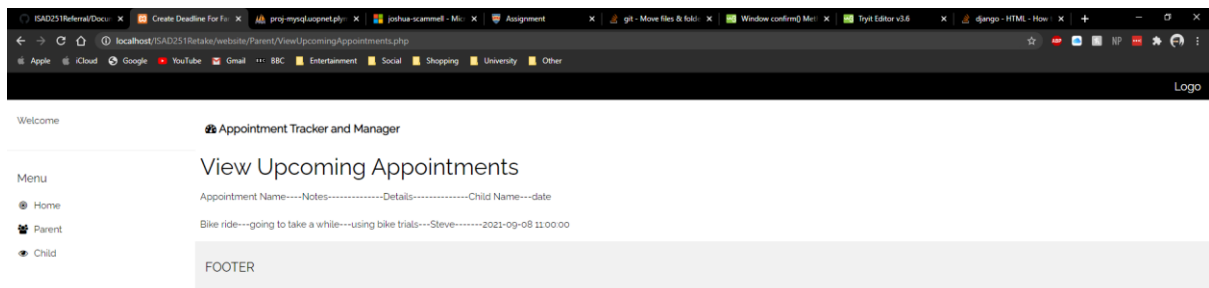


Fixing issue with appointment ID being displayed to the user when they don't need to see it.

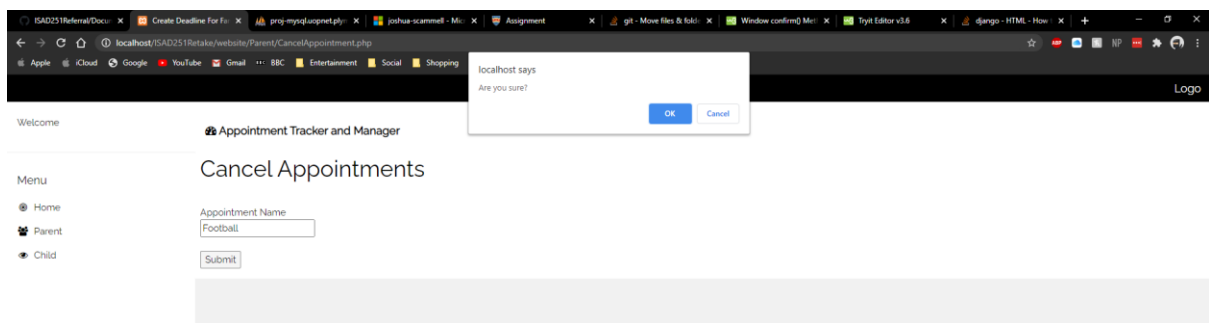
Appointment ID before fix still being shown



Screenshot after appointment ID has been removed to comply with feedback

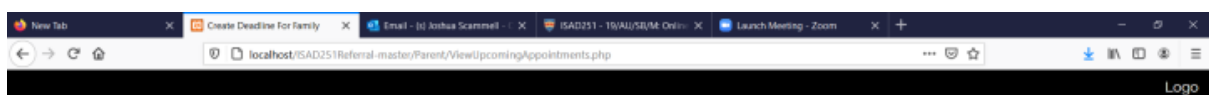
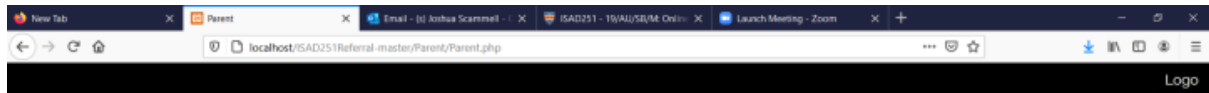


Fixing issue where user would not be able to confirm before deleting important data. A dialog box is now display when submit is clicked.

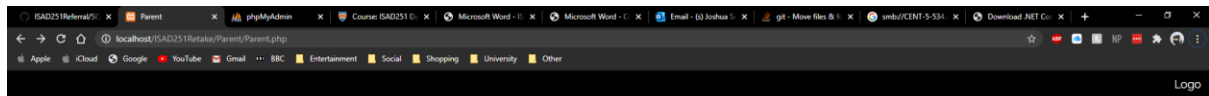
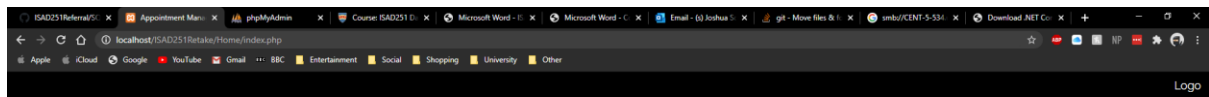


Screenshots of Application

Evidence of Website working on Firefox



Evidence of website working on Google Chrome



What I would change if time wasn't a constraint

Make the view pages easier to interpret by using a table instead of lining up the text manually. This would then make it look cleaner and ore organised while also keeping each relevant bit of information underneath the correct header.

Addition of more features such as editing every aspect of the deadlines/appointments allowing for user to have more control.