



Predicting an NBA Total

Josef Seemayer
2/11/21

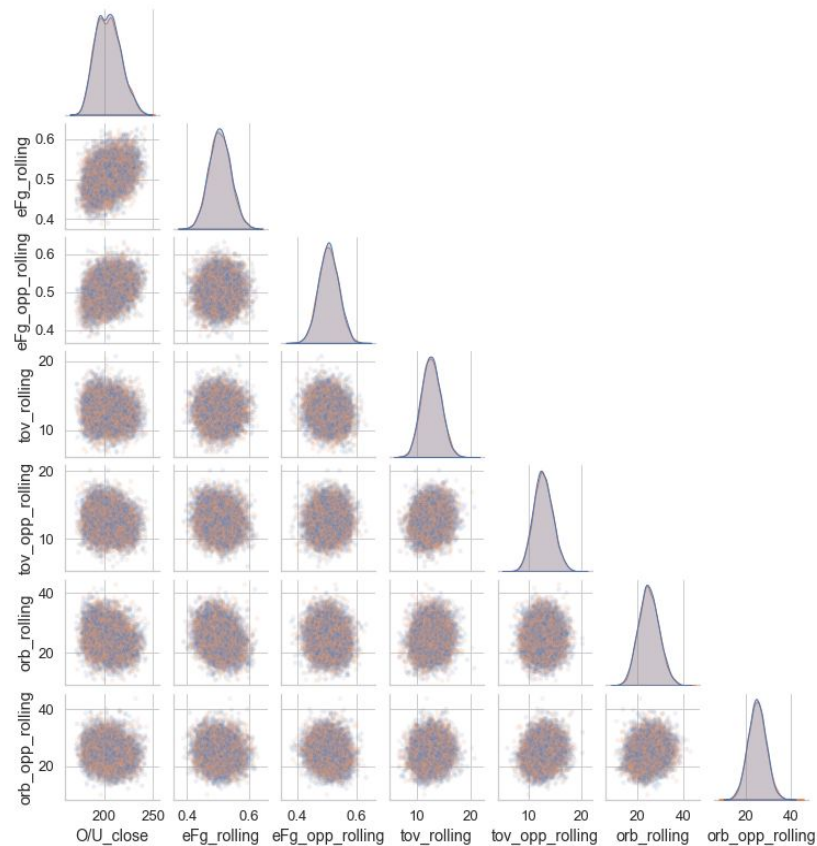
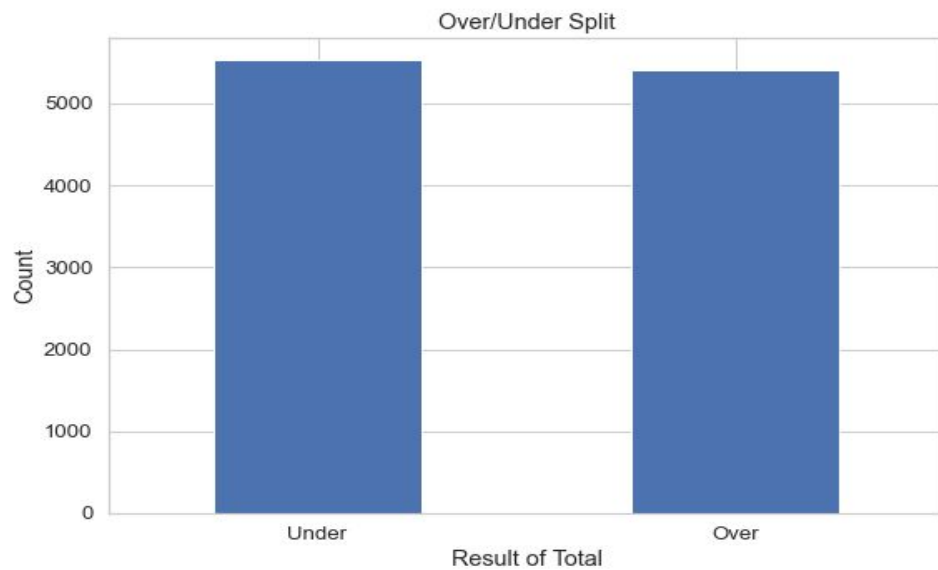
Background



- Over \$1B bet on basketball every year
- NBA has partnership with multiple sportsbooks and data distributors
 - 2nd most bet sport
- Target: Total - Over/Under
 - Will a game go OVER or UNDER TOTAL points scored in a game
 - Example: Warriors v Magic : O/U 224.5
- Goal: give 2 teams get a classification
 - Warriors, Magic → Over



EDA



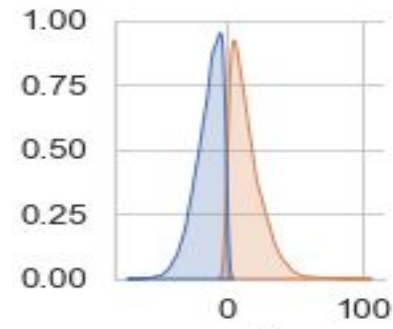
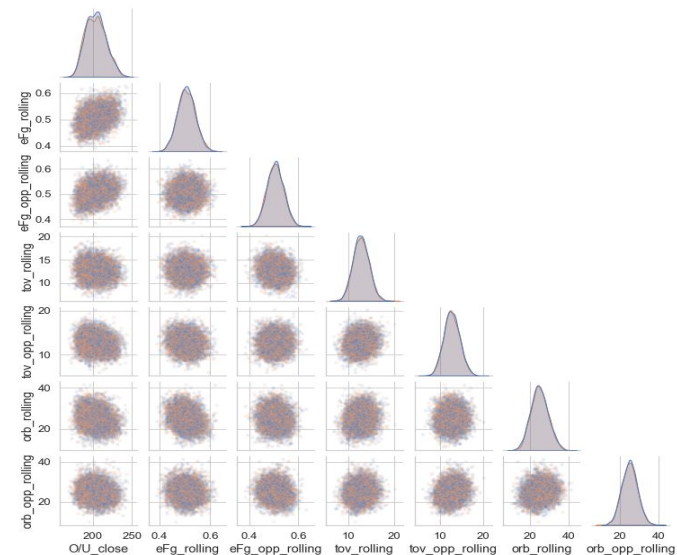
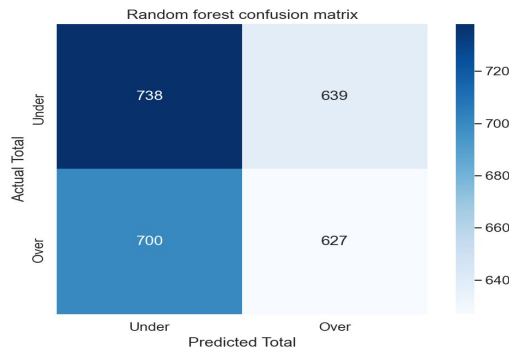
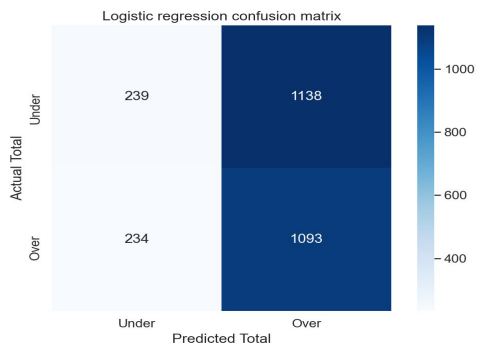


Models & Results

Model	Logit	Decision Tree	Random Forest	XGBoost	Bagged Decision Tree
Accuracy (%)	50.1	50.4	50.1	49.5	49.4
AUC ROC	0.505	0.505	0.505	0.499	0.505

Failure Analysis & Conclusions

- No deployable model discovered
- Features aren't very indicative of the target
- Regression may have better results
 - Compare regression prediction to line to classify





Future Work

1. Deploy Web Application
2. Feature Engineering
 - a. Interaction terms
 - b. Incorporating league average comparison
 - c. PCA
3. Find Odds Data pre-2007



Sources

1. <https://www.thelines.com/betting/revenue/>
2. <https://www.cnbc.com/2019/11/04/draftkings-partners-with-nba-as-authorized-betting-operator-for-the-league.html>
3. <https://www.nba.com/news/nba-partnership-william-hill-official-release>
4. <https://www.nba.com/news/nba-extends-u-s-betting-data-partnerships-with-sportradar-and-genius-sports-group>
- 5.