

Heart Attack Risk Analysis

Range of Age
All

Status of Diabetes
All

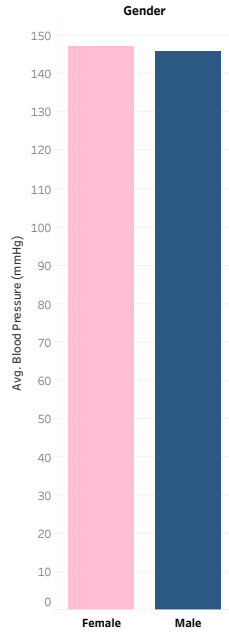
Status of Smoking
Multiple values

Gender Filter
All

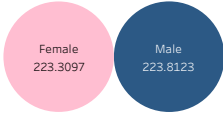
Total No.of Patients
who has Diabetes

Has Diabetes		
Age Range	No	Yes
25-50	165	163
50-75	191	210
75-100	127	144

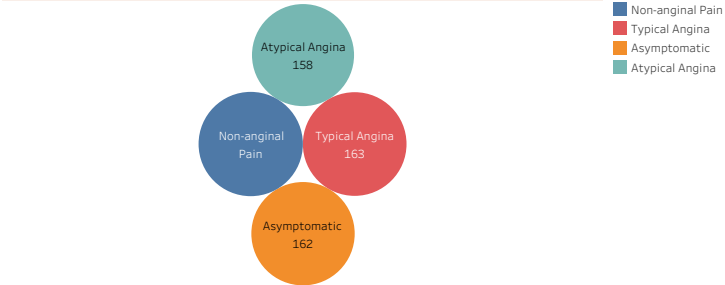
Average Blood Presure
Found In Patients



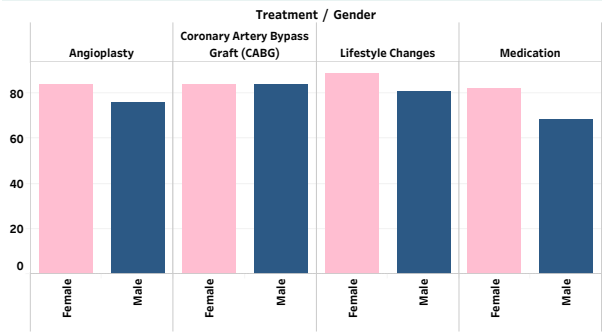
Average Cholestrol
Found In Patients



Different Type of Chest Pain Felt By Patients



Treatment Done to Patients



Gender

- Female
- Male

Chest Pain Type

- Non-anginal Pain
- Typical Angina
- Asymptomatic
- Atypical Angina