

# Public School Characteristics Dashboard

## LSTATE

AK  
AL  
AR  
AZ  
CA

## ULocale

11-City: Large  
12-City: Mid-size  
13-City: Small  
21-Suburb: Large  
22-Suburb: Mid-size

## SIZE

Huge  
Large  
Medium  
Small  
Tiny

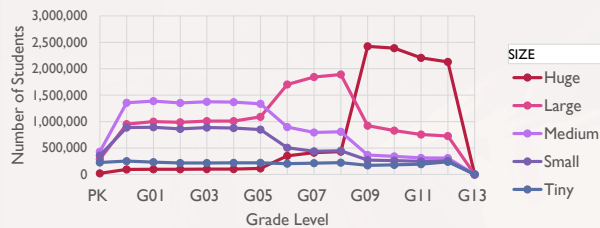
## SCHOOL\_LEV...

Elementary  
Middle  
High  
Adult Education

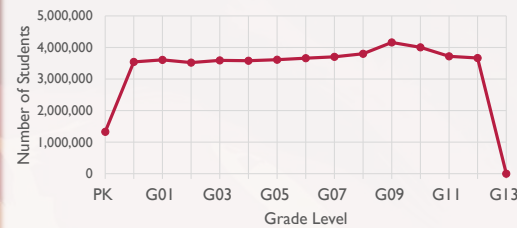
## CHARTER\_TE...

N  
No  
Yes

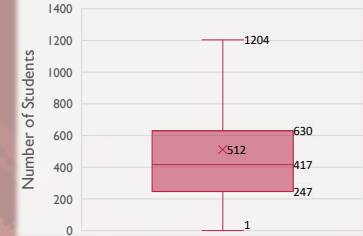
### Number of Students By Grade Level and School Size



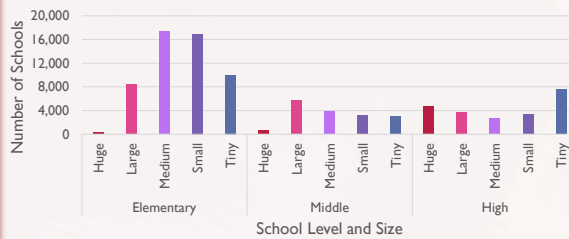
### Number of Students By Grade Level



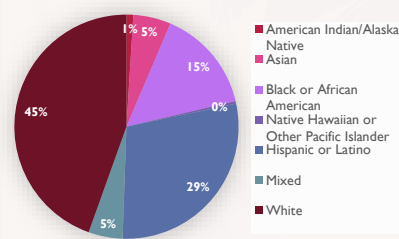
### Distribution of Students Enrolled per School



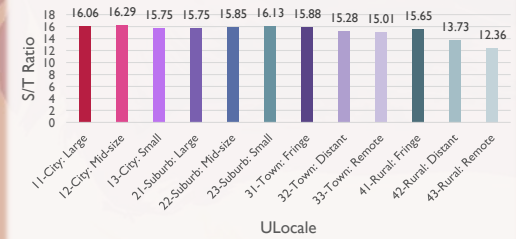
### Number of Schools by School Level and Size



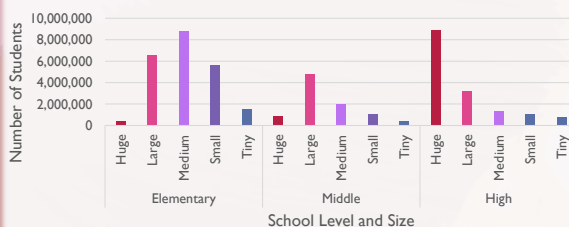
### Ethnicity Composition of Students



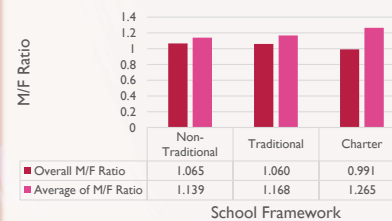
### Overall Student/Teacher (S/T) Ratio by ULocale



### Number of Students by School Level and Size



### Male/Female (M/F) Ratio by School Framework



### Percentage of Students Eligible for Free/Reduced Lunch by ULocale

