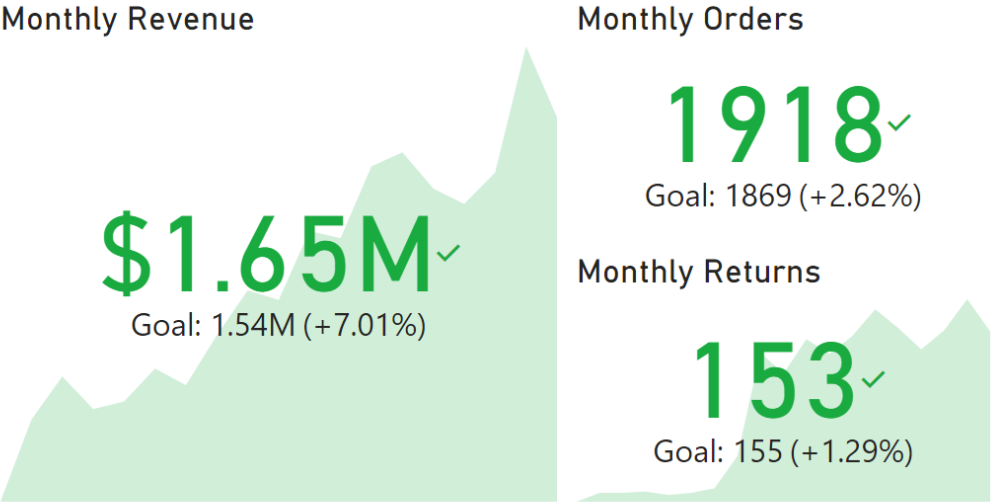


AdventureWorks_Report

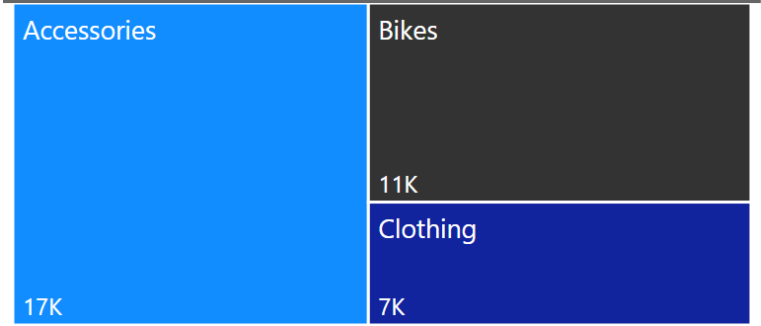
[View in Power BI](#) ↗

Last data refresh:
4/24/2023 3:28:13 PM UTC

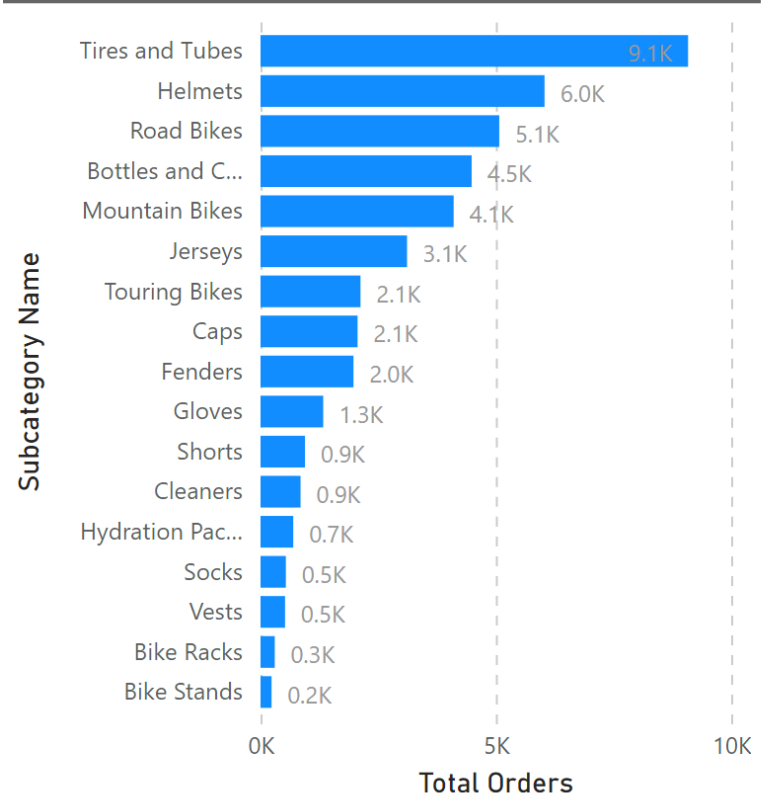
Downloaded at:
4/24/2023 4:25:16 PM UTC



Total Orders by Category



Total Orders by Subcategory



ProductName	Total Orders	Return Rate
Water Bottle - 30 oz.	3983	1.95%
Patch Kit/8 Patches	2952	1.61%
Mountain Tire Tube	2846	1.64%
Road Tire Tube	2173	1.55%
Sport-100 Helmet, Red	2099	3.33%
AWC Logo Cap	2062	1.11%
Sport-100 Helmet, Blue	1995	3.31%
Fender Set - Mountain	1975	1.36%
Sport-100 Helmet, Black	1940	2.68%
Mountain Bottle Cage	1896	2.02%
Road Bottle Cage	1668	1.68%
Touring Tire Tube	1364	1.64%
HL Mountain Tire	1305	3.75%
ML Mountain Tire	1059	1.32%
LL Road Tire	957	2.26%
ML Road Tire	868	1.51%
Touring Tire	863	1.22%
Bike Wash - Dissolver	850	1.47%
HL Road Tire	795	3.52%
LL Mountain Tire	788	2.50%
Hydration Pack - 70 oz.	695	3.60%
Mountain-200 Black, 46	528	3.22%
Mountain-200 Black, 42	524	3.63%
Mountain-200 Silver, 38	522	2.30%
Mountain-200 Silver, 46	521	2.11%
Total	22534	2.14%

View Product Detail

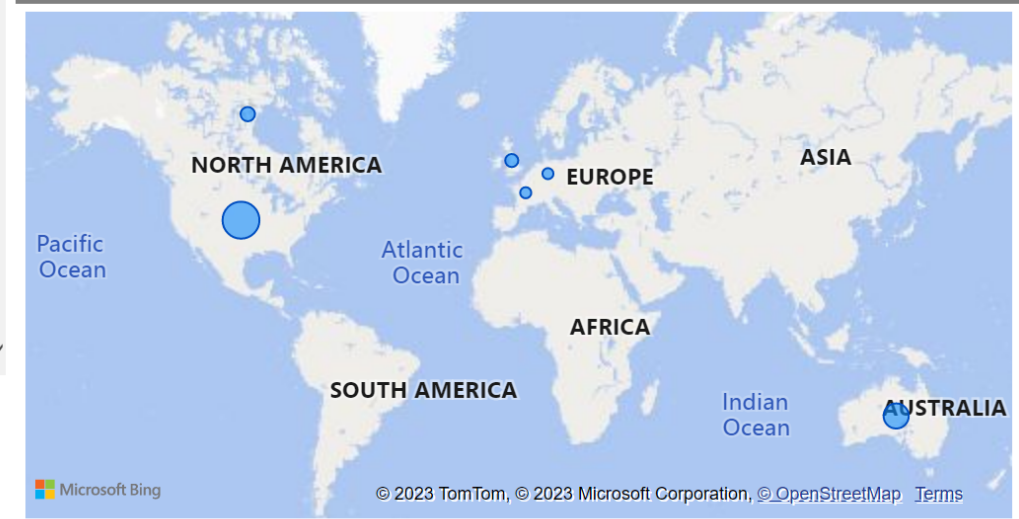
Top Product (Orders)

Water Bottle - 30 oz.

Top Product (Profit)

Mountain-200 Black, 46

Select all Europe North America Pacific





Mountain Bottle Cage

Price Adjustment (%)

0.00



9.99

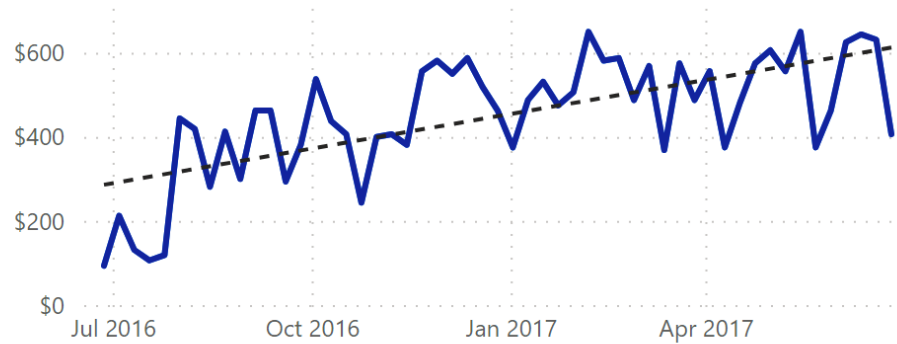
Adjusted Price

\$9.99

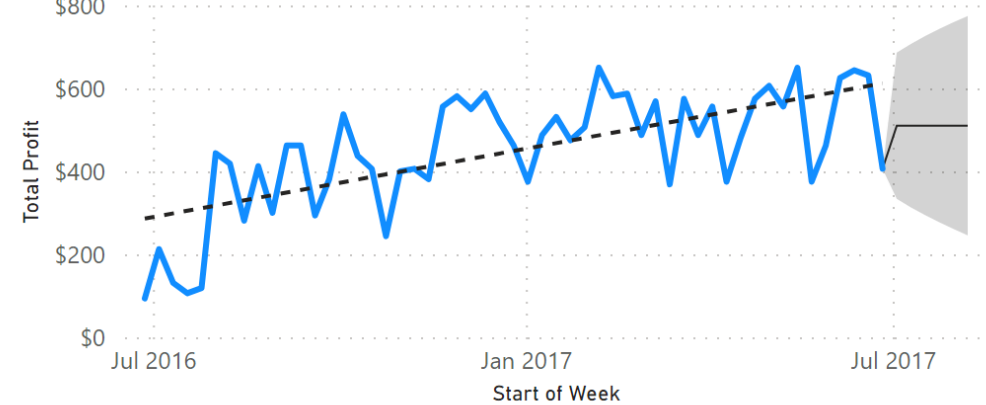
Avg Retail Price

Weekly Profit

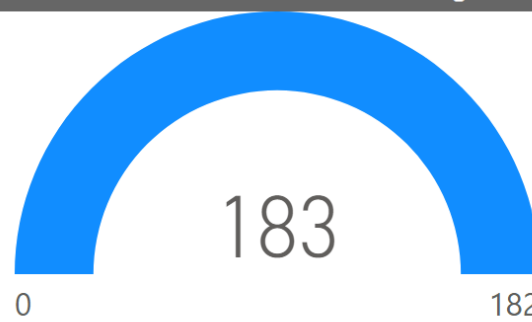
● Total Profit ● Adjusted Profit



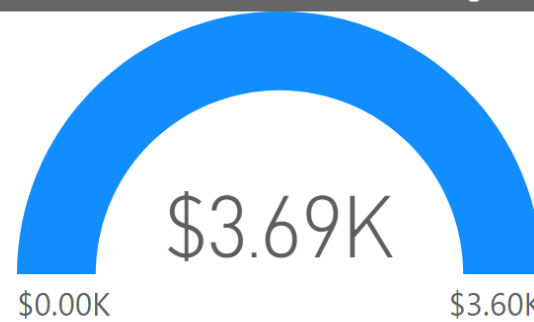
Weekly Profit




Current Month Orders vs Target



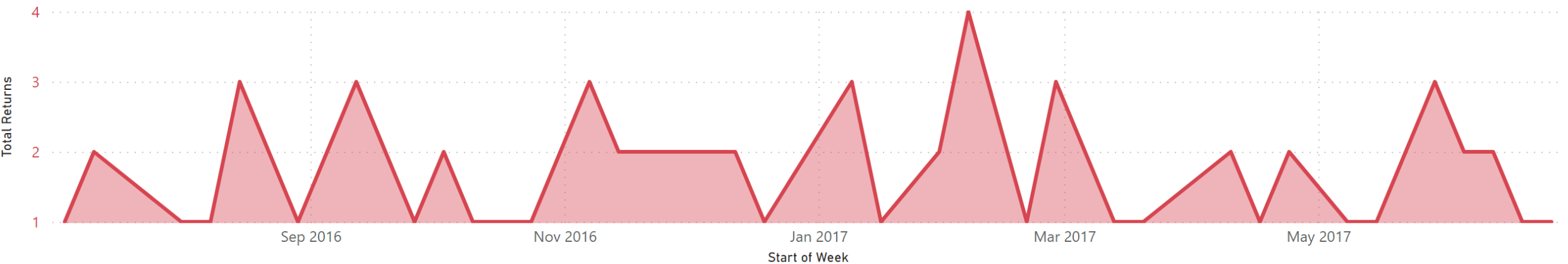
Current Month Revenue vs Target



Current Month Returns vs Prev Month



Weekly Return Volume



[View Exec Summary](#)