


Year ▼

2010

2020



2020

Year	Deaths	DALYs
2010	2483059	89264841
2011	2535011	90633566
2012	2563870	91614769
2013	2607385	92947465
2014	2653505	94497073
2015	2716185	96454269
2016	2795464	98944855
2017	2859455	100625689
<b>Total</b>	<b>21213936</b>	<b>754982528</b>

location\_name

☐ Global

☒ United States

United States

age\_name

- ☐ <1 year
- ☐ 1 to 4
- ☐ 10 to 14
- ☐ 15 to 19
- ☐ 20 to 24
- ☐ 25 to 29
- ☐ 30 to 34
- ☐ 35 to 39
- ☐ 40 to 44
- ☐ 45 to 49
- ☐ 5 to 9
- ☐ 50 to 54
- ☐ 55 to 59
- ☐ 60 to 64
- ☐ 65 to 69
- ☐ 70 to 74
- ☐ 75 to 79
- ☐ 80 to 84
- ☐ 85 to 89
- ☐ 90 to 94
- ☐ Age-standardized

1 to 4

☐ 15 to 19☐ 25 to 29☐ 35 to 39☐ 45 to 49☐ 50 to 54☐ 60 to 64☐ 70 to 74☐ 90 to 94☐ 00 to 04

☐ One-star

DALYsRate/100K by cause\_name and Year

Year ● 2010 ● 2011 ● 2012 ● 2013 ● 2014 ● 2015 ● 2016 ● 2017

Ischemic heart  
disease

Chronic  
obstructive  
pulmonary  
disease

Low back pain

Tracheal,  
bronchus, and  
lung cancer

Diabetes  
mellitus type  
2

Opioid use disorders

Alzheimer's  
disease and  
other  
dementias

## Migraine

Other  
musculoskel...  
disorders

Anxiety disorders

Year

2010

2020



Year	Deaths	DALYs
2010	2483059	89264841
2011	2535011	90633566
2012	2563870	91614769
2013	2607385	92947465
2014	2653505	94497073
2015	2716185	96454269
2016	2795464	98944855
2017	2859455	100625689
Total	21213936	754982528

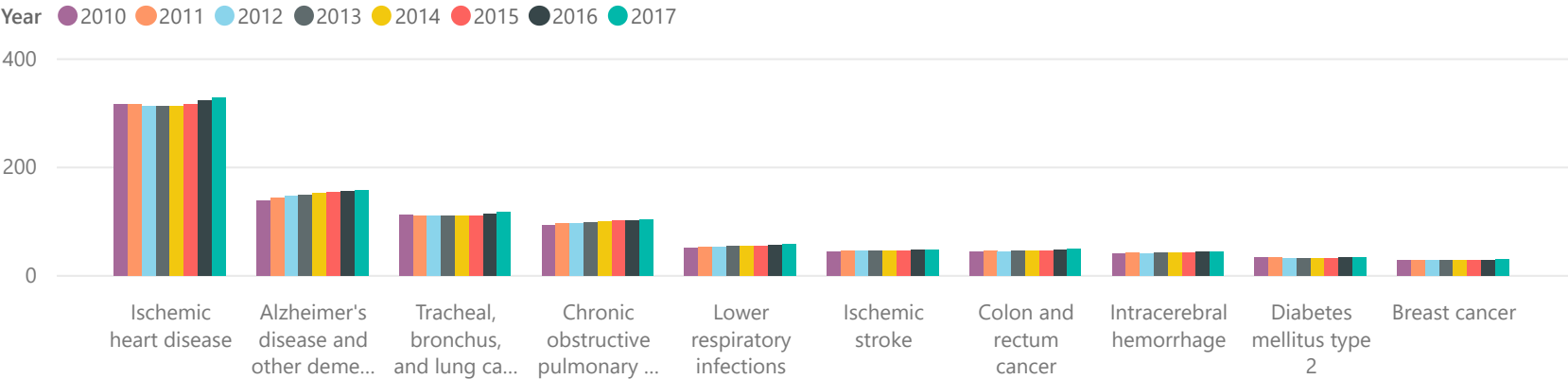
location\_name

- ☐ Global
- ☒ United States

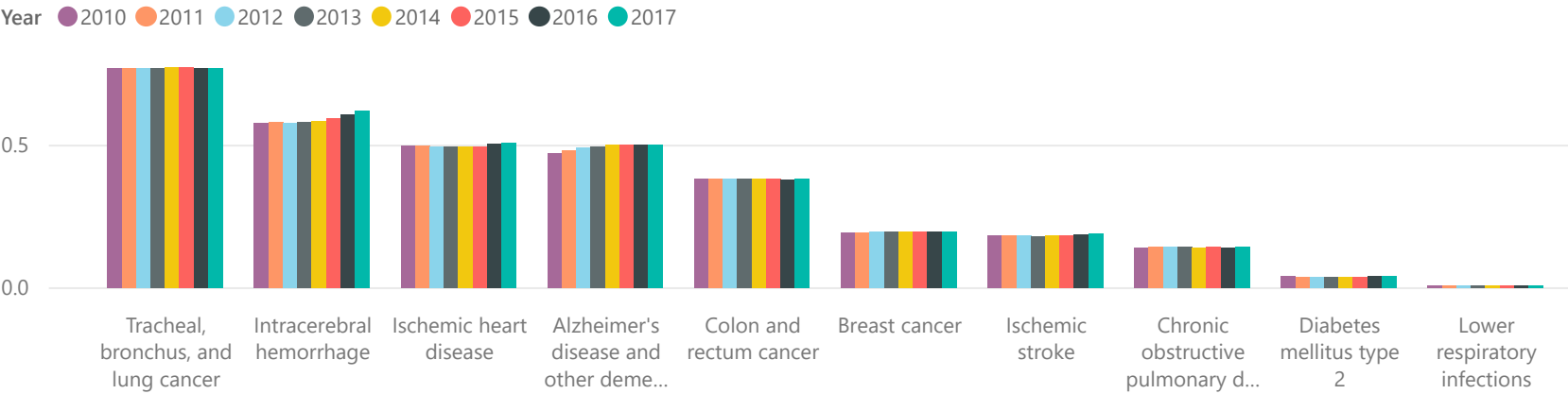
age\_name

- ☐ 10 to 14
- ☐ 15 to 19
- ☐ 20 to 24
- ☐ 25 to 29
- ☐ 30 to 34
- ☐ 35 to 39
- ☐ 40 to 44
- ☐ 45 to 49
- ☐ 5 to 9
- ☐ 50 to 54
- ☐ 55 to 59
- ☐ 60 to 64
- ☐ 65 to 69
- ☐ 70 to 74
- ☐ 75 to 79
- ☐ 80 to 84
- ☐ 85 to 89
- ☐ 90 to 94
- ☐ Age-standardized
- ☒ All Ages
- ☐ Birth

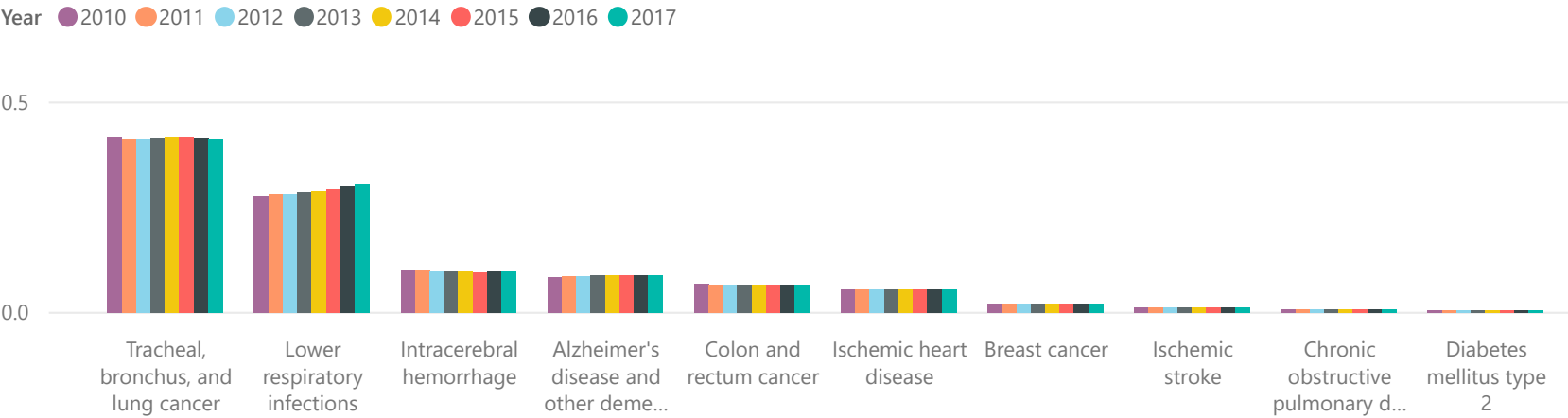
DeathRate/100K by cause\_name and Year



Death/Incidence by cause\_name and Year



Death/Prevalence by cause\_name and Year



Year 

2010

2020



Year	Deaths	DALYs
2010	2483059	89264841
2011	2535011	90633566
2012	2563870	91614769
2013	2607385	92947465
2014	2653505	94497073
2015	2716185	96454269
2016	2795464	98944855
2017	2859455	100625689
<b>Total</b>	<b>21213936</b>	<b>754982528</b>

location\_name ☐ Global

United States

age\_name 

☐ <1 year

1 to 4

10 to 14

☐ 15 to 19☐ 20 to 24☐ 25 to 29

30 to 34

☐ 35 to 39

40 to 44

45 to 49

5 to 9

50 to 54

55 to 59

☐ 60 to 64☐ 65 to 69

70 to 74

75 to 79

80 to 84

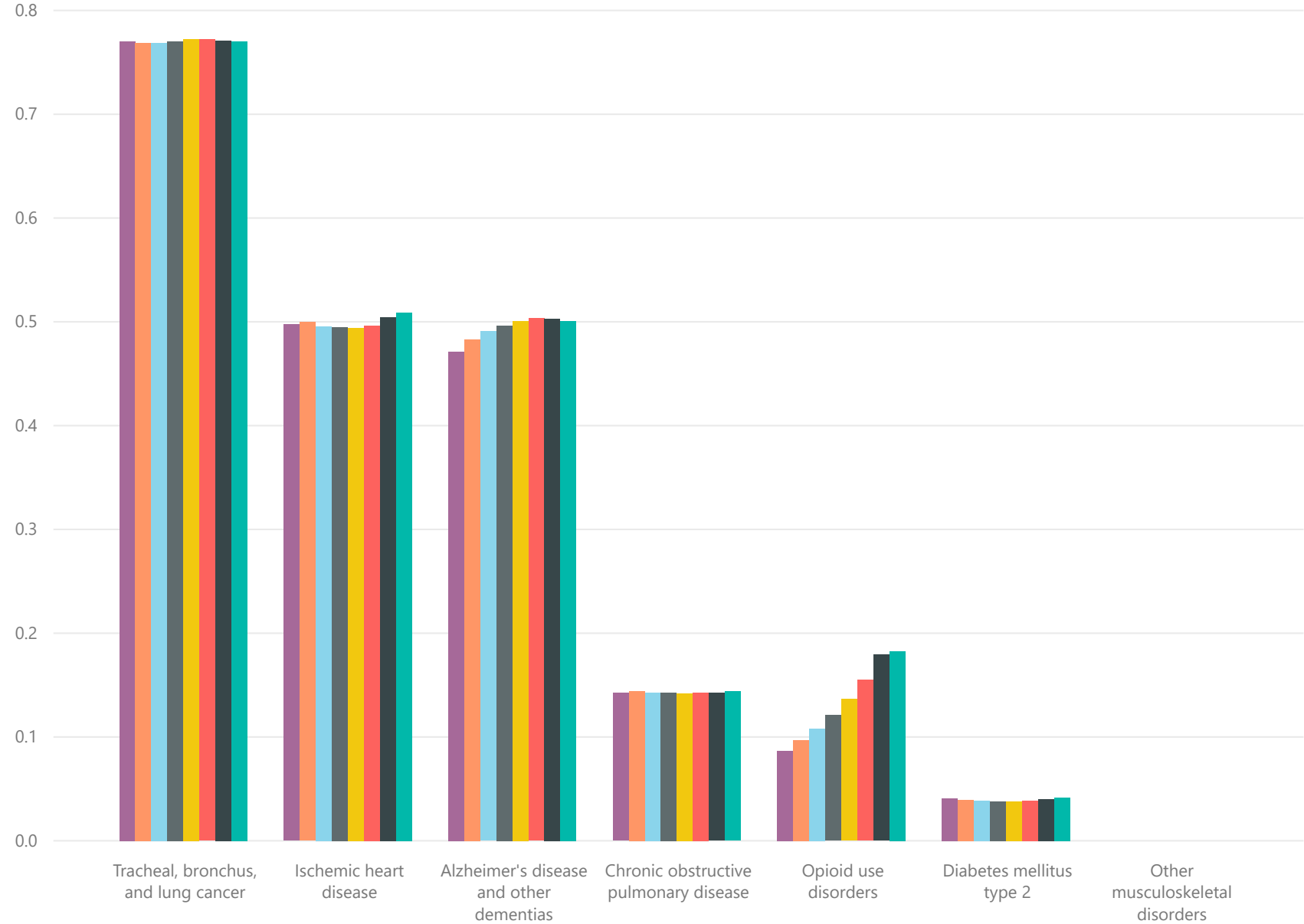
☐ 85 to 89


☐ 90 to 94

☐ Age-standardized

Death/Incidence by cause\_name and Year

Year ● 2010 ● 2011 ● 2012 ● 2013 ● 2014 ● 2015 ● 2016 ● 2017



Year 

2010

2020



Year	Deaths	DALYs
2010	2483059	89264841
2011	2535011	90633566
2012	2563870	91614769
2013	2607385	92947465
2014	2653505	94497073
2015	2716185	96454269
2016	2795464	98944855
2017	2859455	100625689
<b>Total</b>	<b>21213936</b>	<b>754982528</b>

location\_name ☐ Global

United States

age\_name 

☐ <1 year

1 to 4

10 to 14

☐ 15 to 19☐ 20 to 24☐ 25 to 29

30 to 34

☐ 35 to 39

40 to 44

45 to 49

5 to 9

50 to 54

55 to 59

☐ 60 to 64☐ 65 to 69

70 to 74

75 to 79

80 to 84

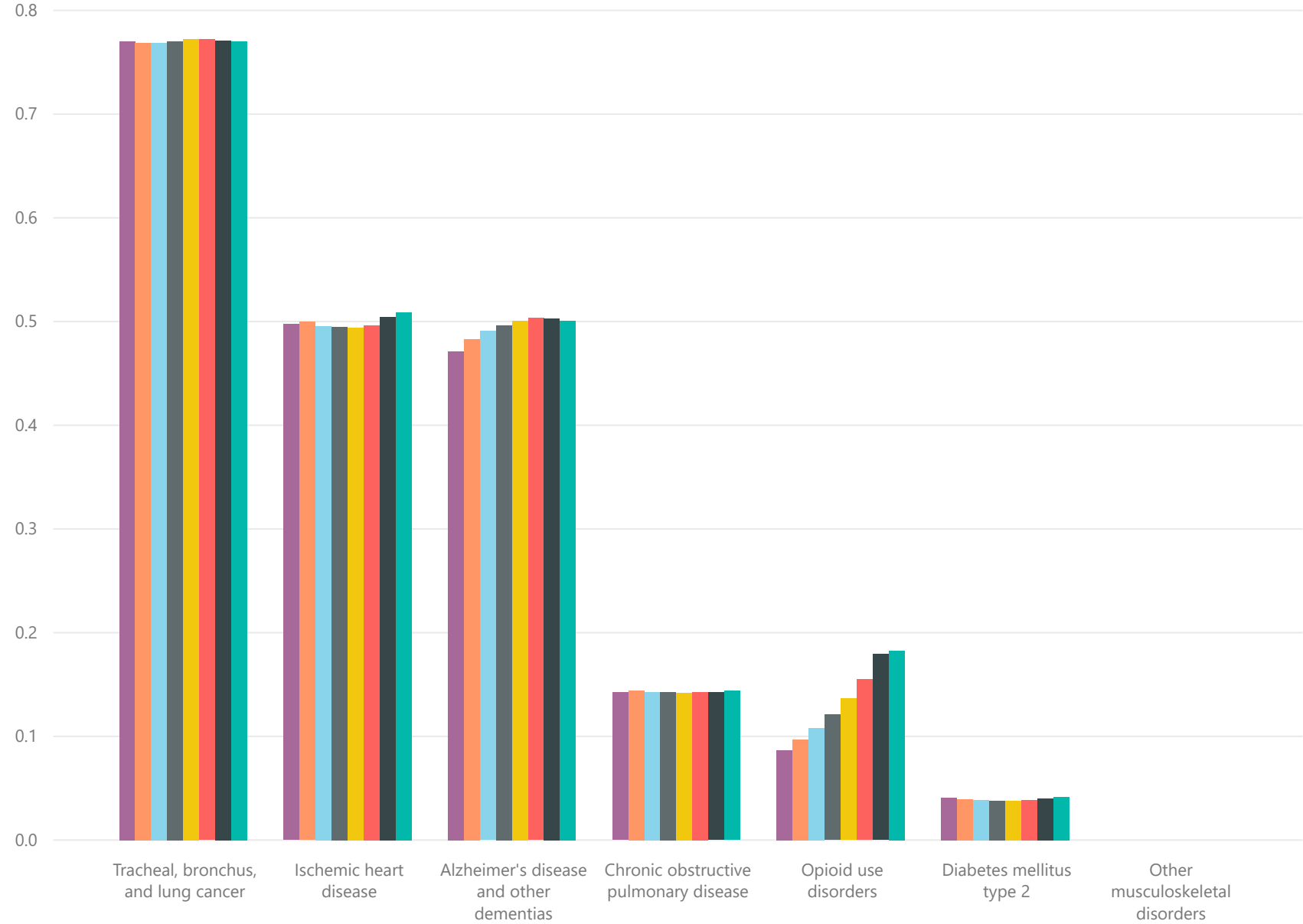
☐ 85 to 89

☐ 90 to 94

☐ Age-standardized

Death/Incidence by cause\_name and Year

Year 2010 2011 2012 2013 2014 2015 2016 2017



Year 

2010

2020



Year	Deaths	DALYs
2010	2483059	89264841
2011	2535011	90633566
2012	2563870	91614769
2013	2607385	92947465
2014	2653505	94497073
2015	2716185	96454269
2016	2795464	98944855
2017	2859455	100625689
<b>Total</b>	<b>21213936</b>	<b>754982528</b>

location\_name ☐ Global

United States

age\_name 

☐ <1 year

1 to 4

☐ 10 to 14☐ 15 to 19☐ 20 to 24☐ 25 to 29☐ 30 to 34☐ 35 to 39☐ 40 to 44

45 to 49

5 to 9

☐ 50 to 54

55 to 59

60 to 64

65 to 69

☐ 70 to 74

☐ 75 to 79

80 to 84

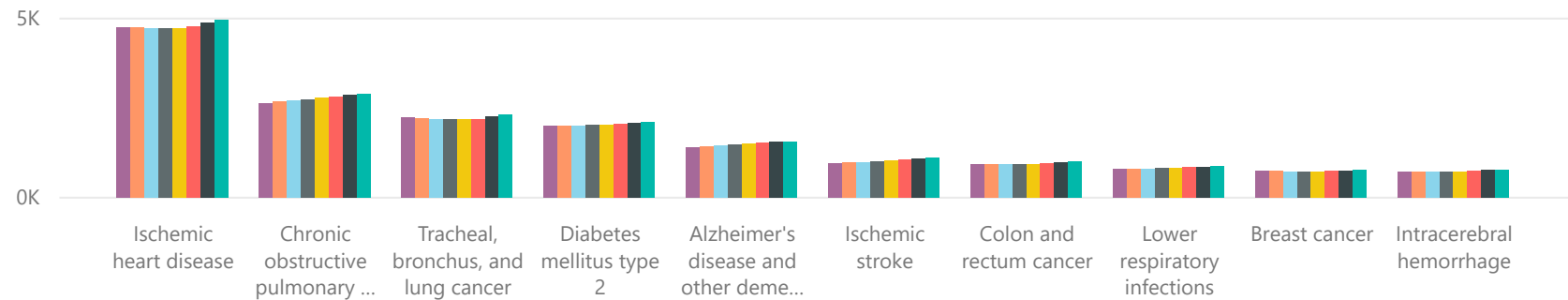
☐ 85 to 89

90 to 94

☐ Age-standardized

DALYsRate/100K by cause\_name and Year

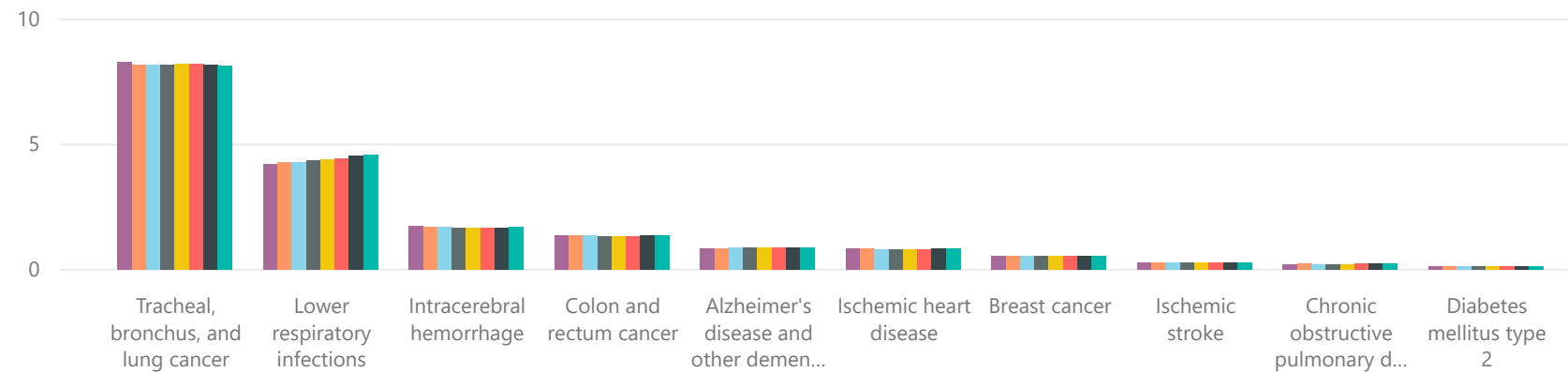
Year 2010 2011 2012 2013 2014 2015 2016 2017



DALY/Incidence by cause\_name and Year

DALY/Prevalence by cause\_name and Year

Year 2010 2011 2012 2013 2014 2015 2016 2017



Year 

2010

2020



Year	Deaths	DALYs
2010	2483059	89264841
2011	2535011	90633566
2012	2563870	91614769
2013	2607385	92947465
2014	2653505	94497073
2015	2716185	96454269
2016	2795464	98944855
2017	2859455	100625689
<b>Total</b>	<b>21213936</b>	<b>754982528</b>

location\_name ☐ Global

United States

age\_name 

☐ <1 year

1 to 4

☐ 10 to 14☐ 15 to 19☐ 20 to 24☐ 25 to 29☐ 30 to 34

35 to 39

40 to 44

45 to 49

☐ 5 to 9☐ 50 to 54

55 to 59

☐ 60 to 64☐ 65 to 69☐ 70 to 74

75 to 79

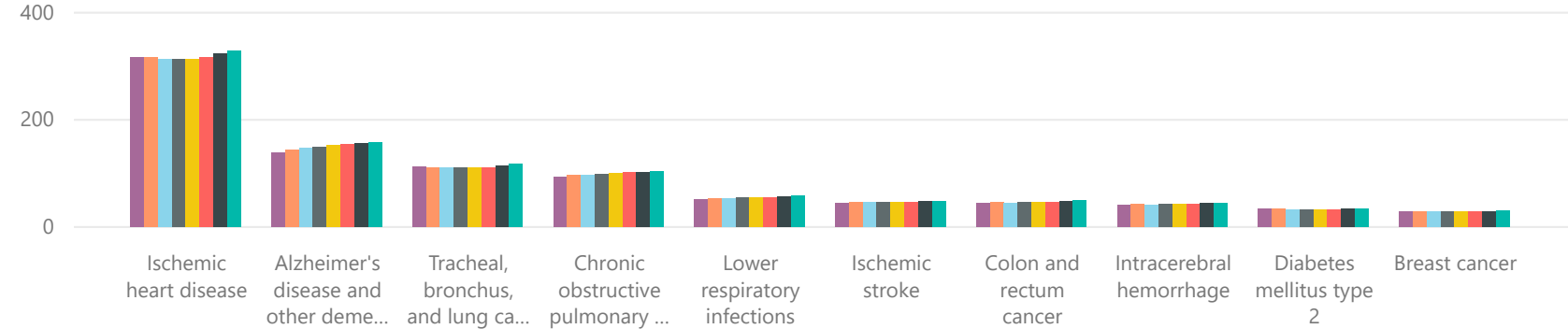
80 to 84

85 to 89

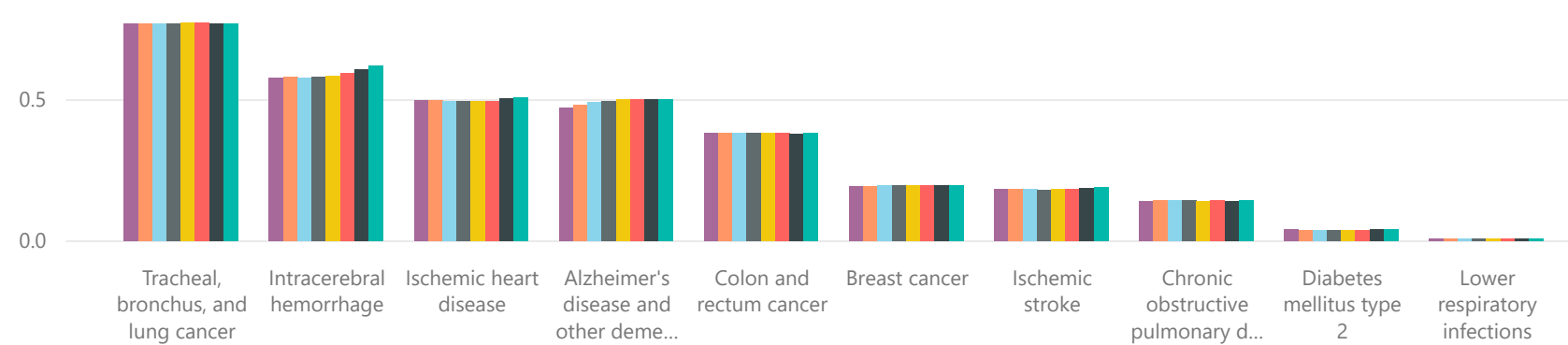
90 to 94

☐ Age-standardized

DeathRate/100K by cause\_name and Year



Death/Incidence by cause\_name and Year



Death/Prevalence by cause\_name and Year

