

Introduction and basetable structure

INTRODUCTION TO PREDICTIVE ANALYTICS IN PYTHON




Nele Verbiest, Ph.D


Data Scientist @PythonPredictions

Predictive analytics in fundraising

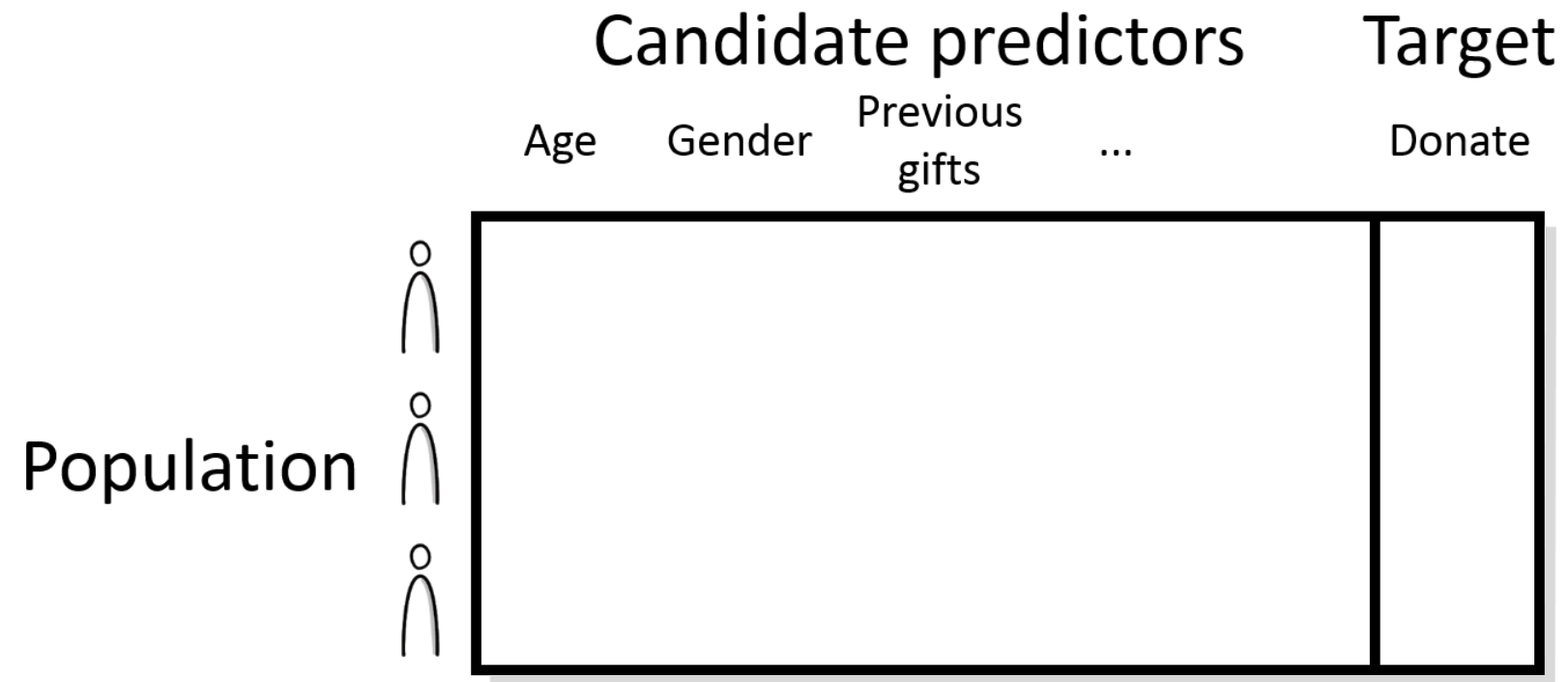
Address all donors



Address donors most likely to donate

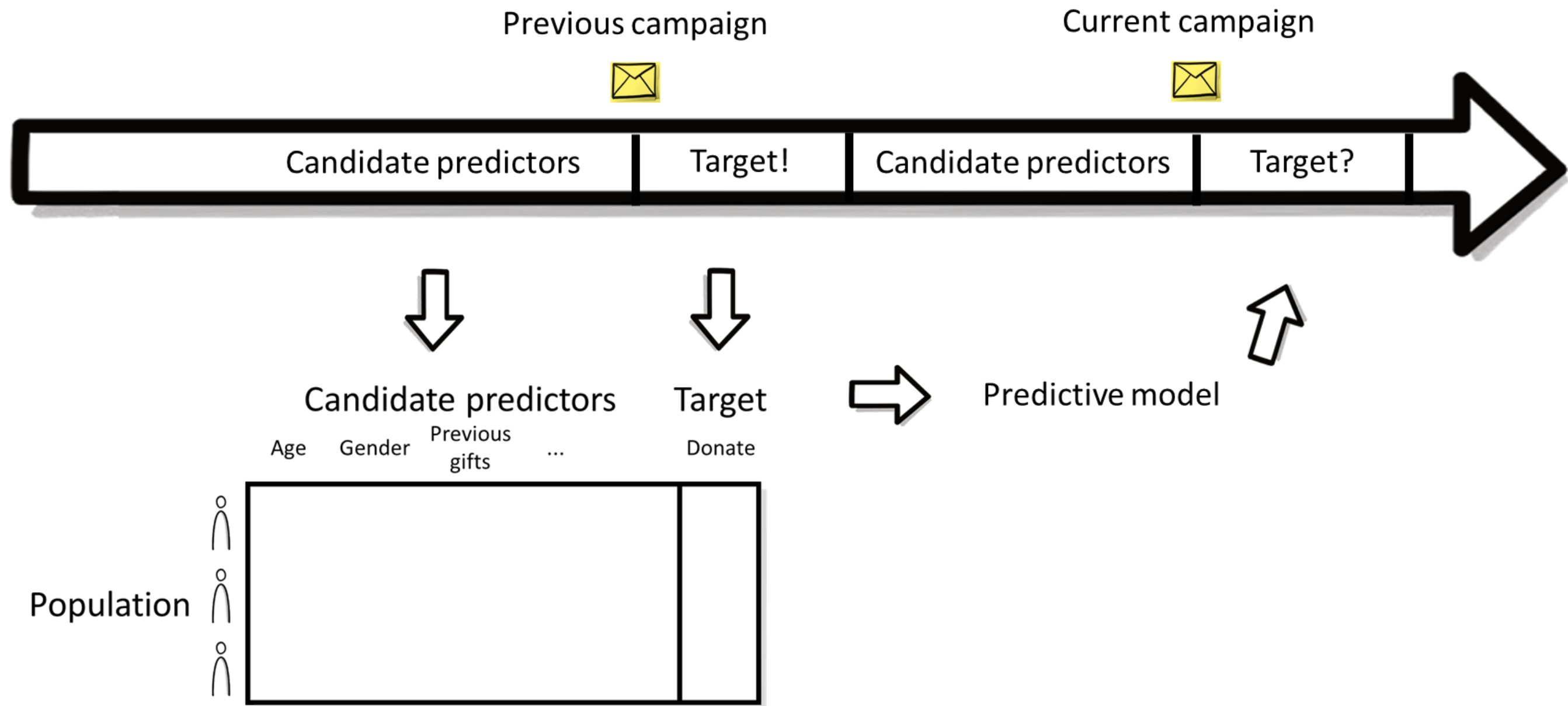


The analytical basetable



```
import pandas as pd
basetable = pd.DataFrame("import_basetable.csv")
population_size = len(basetable)
targets = sum(basetable["Target"])
```

The timeline




Let's practice!

INTRODUCTION TO PREDICTIVE ANALYTICS IN PYTHON

Logistic regression

INTRODUCTION TO PREDICTIVE ANALYTICS IN PYTHON

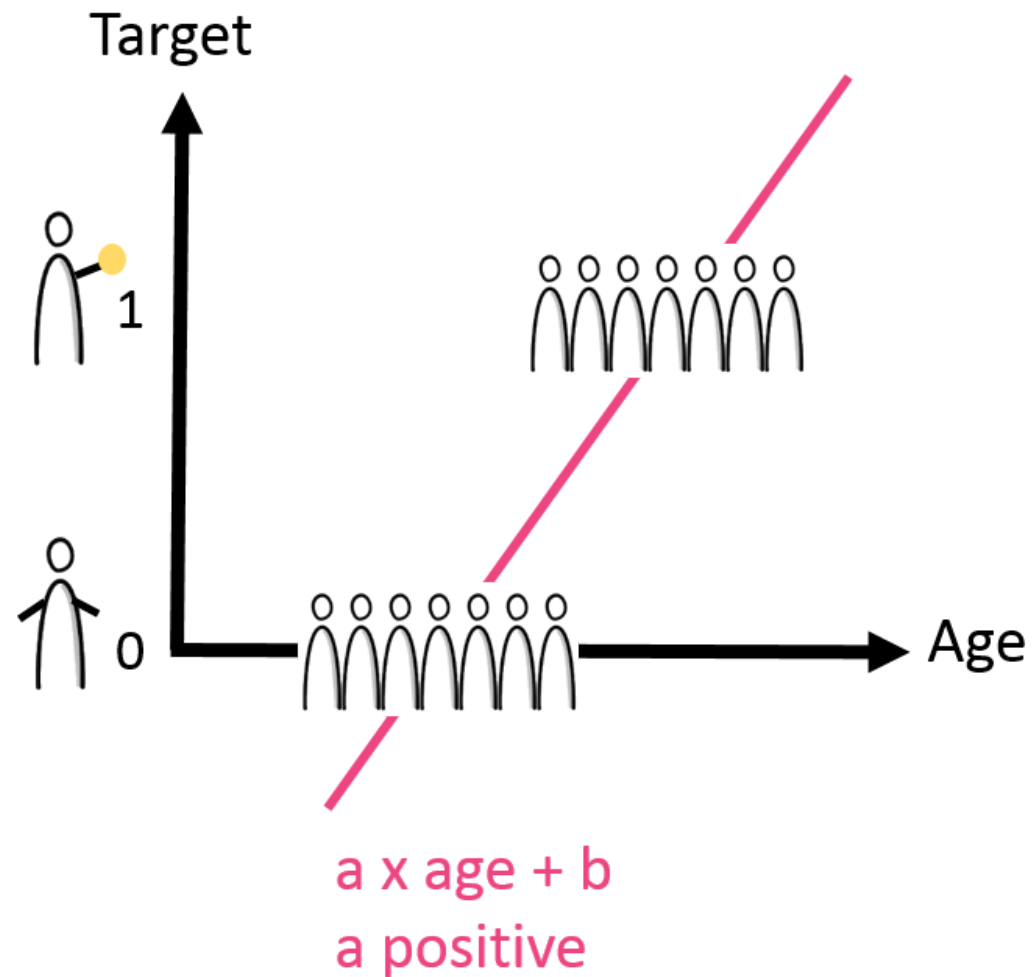


Nele Verbiest, Ph.D

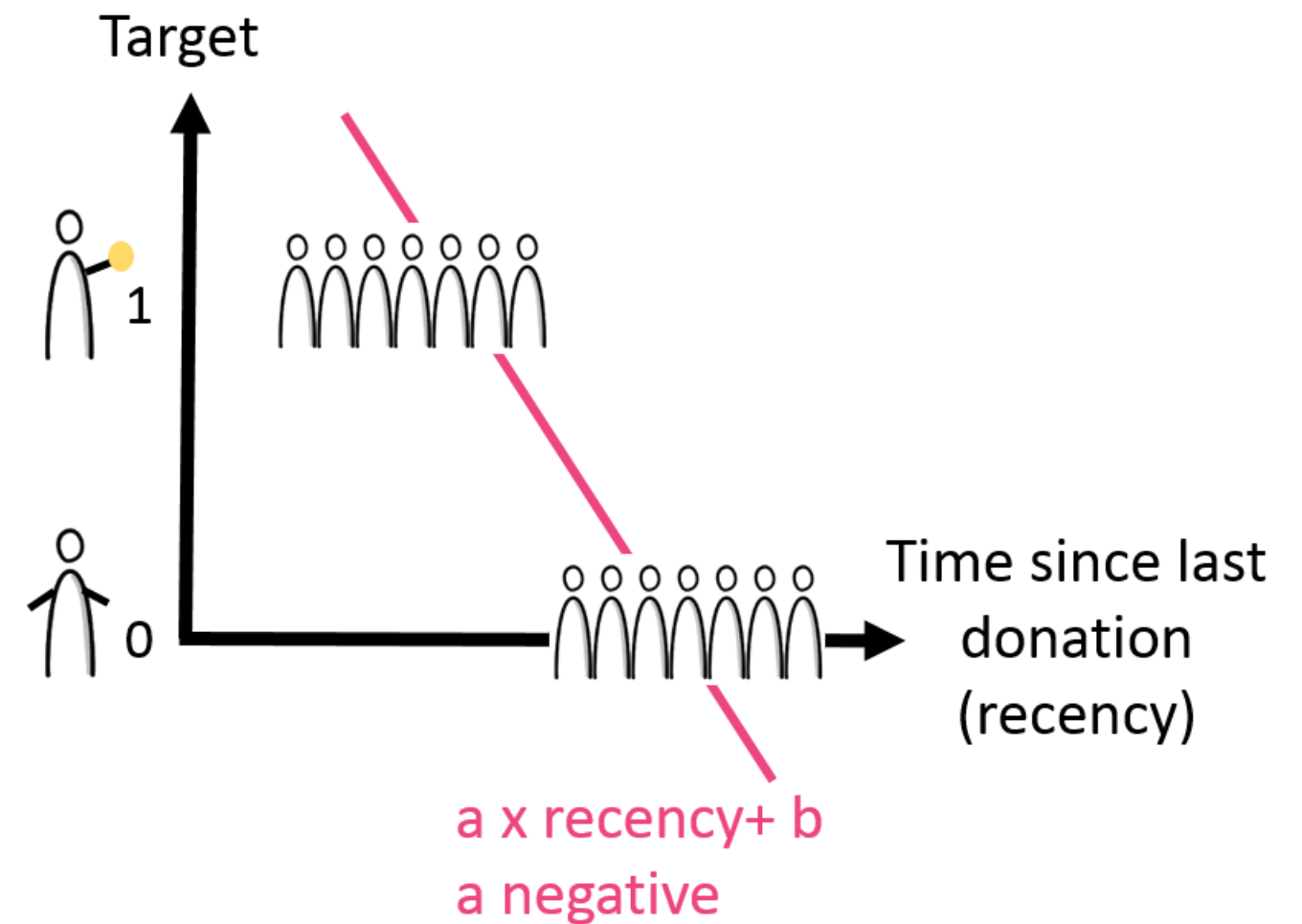
Data Scientist @PythonPredictions

Logistic regression: intuition

Older people are more likely to donate

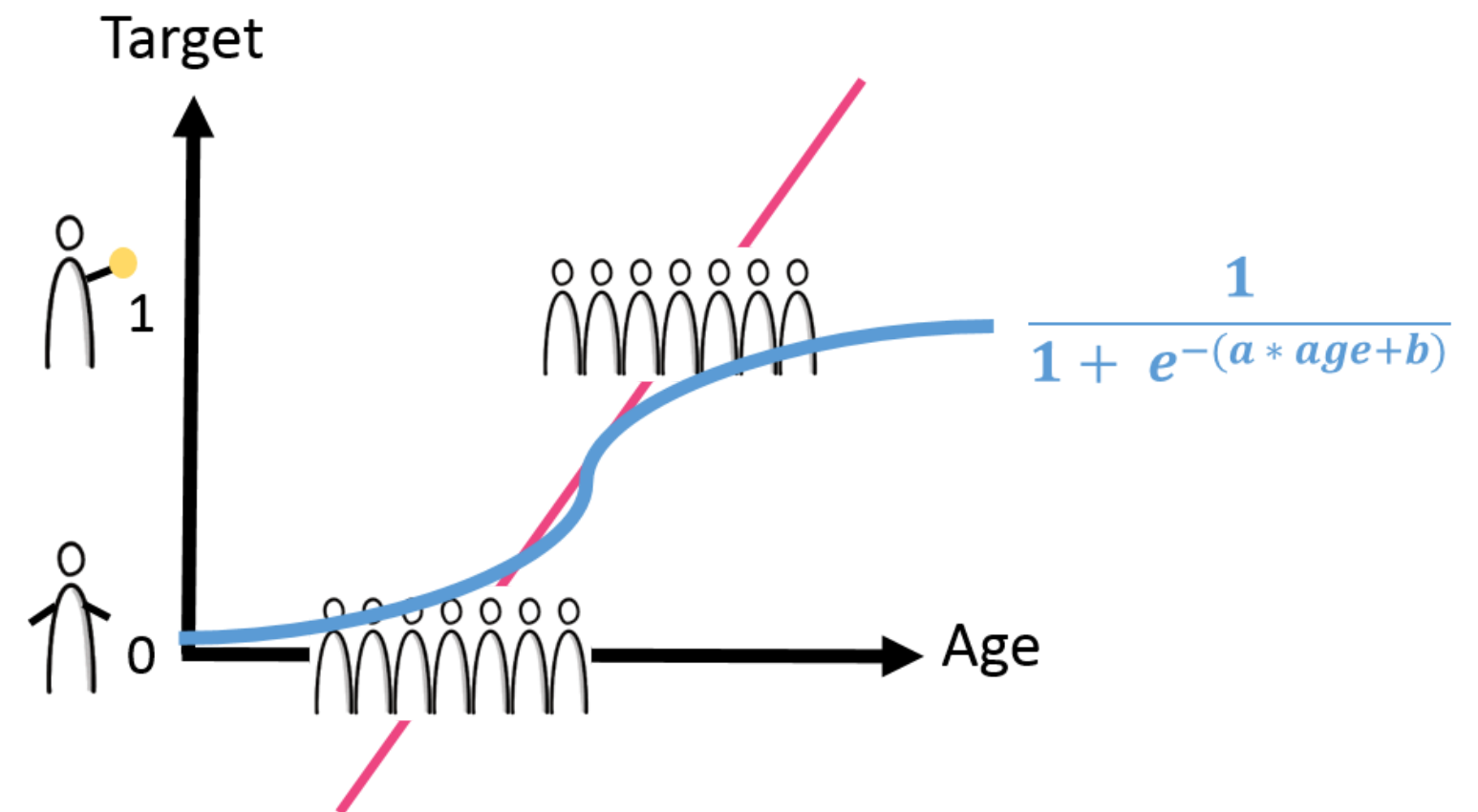


People who donated long time ago are less likely to donate



Logistic regression: the logit function

- Output of $a * age + b$ is a real number
- We want to predict a 0 or a 1
- Logit function transforms $a * age + b$ to a probability



Logistic regression in Python

```
from sklearn import linear_model
logreg = linear_model.LogisticRegression()
X = basetable[["age"]]
y = basetable[["target"]]
logreg.fit(X,y)
print(logreg.coef_)
```

```
[[ 0.02449202]]
```

```
print(logreg.intercept_)
```

```
[-4.3299131]
```

Multivariate logistic regression

Univariate: $ax + b$

Multivariate: $a_1x_1 + a_2x_2 + \dots + a_nx_n + b$

```
X = basetable[["age", "max_gift", "income_low"]]  
y = basetable[["target"]]  
logreg.fit(X, y)  
print(logreg.coef_)
```

```
[[ 0.0243308  0.03906065 -0.76793773]]
```

```
print(logreg.intercept_)
```

```
[-8.80643545]
```

Let's practice!

INTRODUCTION TO PREDICTIVE ANALYTICS IN PYTHON

Using the logistic regression model

INTRODUCTION TO PREDICTIVE ANALYTICS IN PYTHON



Nele Verbiest, Ph.D

Data Scientist @PythonPredictions

The logistic regression function

```
0.545 * gender_F  
+ 0.021 * age  
-0.001 * time_since_last_gift  
-3.39
```

- Female (gender_F=1)
- age 72
- 120 days since last gift

```
0.545 * 1  
+ 0.021 * 72  
-0.001 * 120  
-3.39  
= -1.45
```

$$\frac{1}{1+e^{-(-1.45)}} = 0.19$$

Making predictions in Python

- Female (gender_F=1)
- Age 72
- 120 days since last gift

```
logreg.predict_proba([1, 72, 120])
```

```
array([[ 0.8204144,  0.1795856]])
```

Making predictions in Python

```
new_data = current_data[["gender_F", "age", "time_since_last_gift"]]  
  
predictions = logreg.predict_proba(new_data)
```

Let's practice!

INTRODUCTION TO PREDICTIVE ANALYTICS IN PYTHON