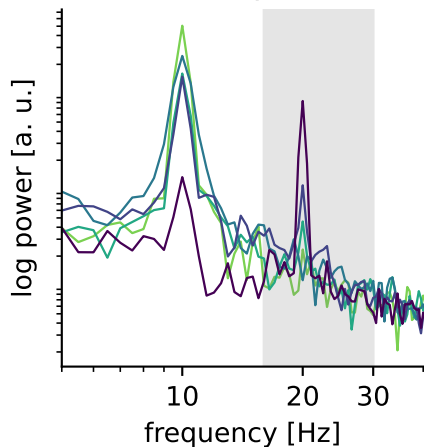


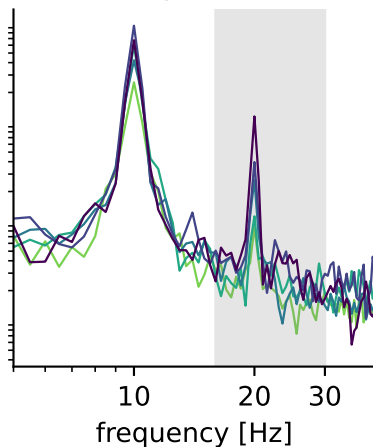
case 1

beta is anticorrelated
to alpha



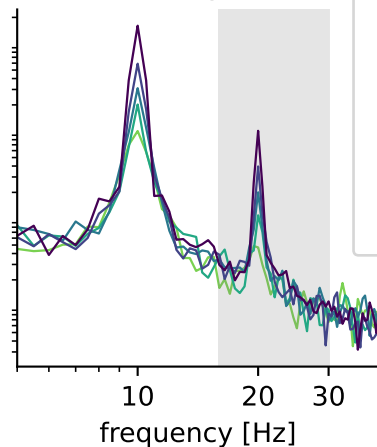
case 2

beta & alpha are
independent



case 3

beta is a harmonic
of alpha



percentile spectrum
segments sorted by
beta-power (16-30 Hz)

top 20%
segments

lowest 20%
segments