



VPC: network-1

SUBNET:
network-1-subnet-clients
10.30.0.0/24

ZONE: us-west1-b



client → lb-internal-1


REGION: us-west1

SUBNET:
network-1-subnet-proxy-only
10.50.0.0/26

REGION: us-west1

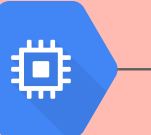
SUBNET:
network-1-subnet-backends
10.20.0.0/26

ZONE: us-west1-b



backend-1-group
(noExternalAddress)

ZONE: us-west1-c




backend-2-group
(noExternalAddress)


REGION: us-west1

/backend1/*


/backend2/*



Cloud NAT



router-1



INTERNET