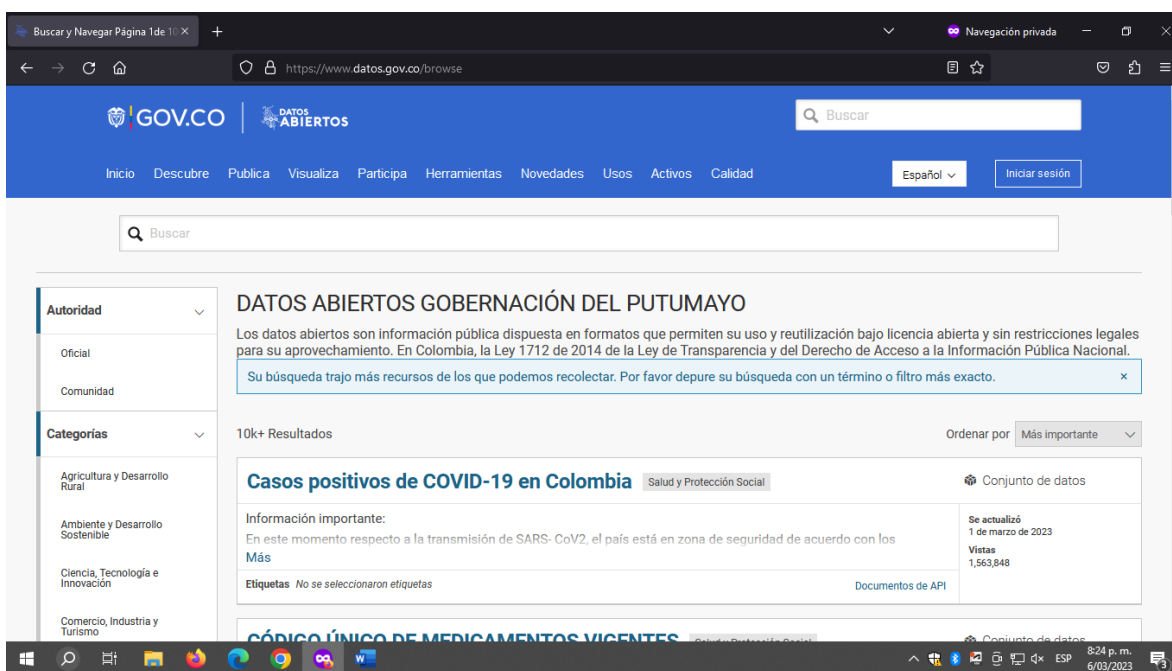
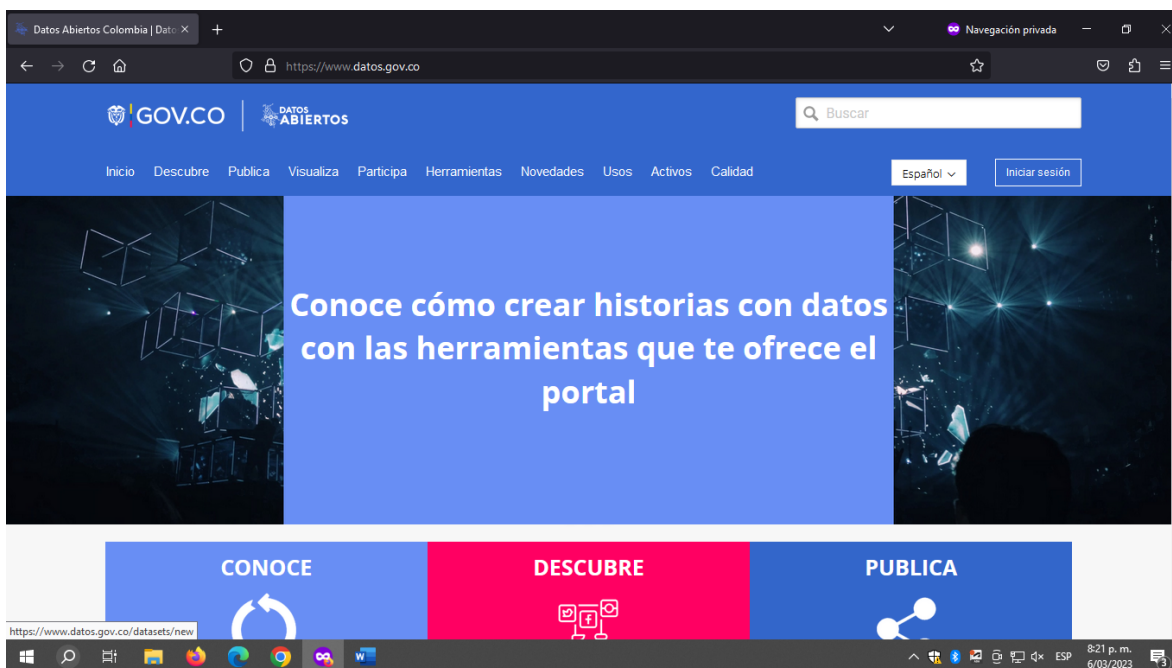


Juan David Moreno Gomez

Se ingresa a la página de datos Colombia y se busca un archivo disponible con datos en formato CSV.



CÓDIGO ÚNICO DE MEDICAMENTOS VENCIDOS

Salud Y Protección Social

INFORMACIÓN DE LOS CÓDIGOS ÚNICOS DE MEDICAMENTOS PARA LOS REGISTROS SANITARIOS VENCIDOS.

Actualizado 16 de febrero de 2023

Suministró los datos INSTITUTO NACIONAL DE VIGILANCIA DE MEDICAMENTOS Y ALIMENTOS INVIMA

Información sobre este conjunto de datos

Silenciar Conjunto de Datos

Actualizado 16 de febrero de 2023

Última actualización de los datos 16 de febrero de 2023

Última actualización de metadatos 16 de febrero de 2023

Fecha de creación

Información de la Entidad

Área o dependencia	INSTITUTO NACIONAL DE VIGILANCIA DE MEDICAMENTOS Y ALIMENTOS INVIMA
Nombre de la Entidad	Instituto Nacional de Vigilancia de Medicamentos y Alimentos
Departamento	Bogotá D.C.

CÓDIGO ÚNICO DE MEDICAMENTOS VENCIDOS

Salud Y Protección Social

INFORMACIÓN DE LOS CÓDIGOS ÚNICOS DE MEDICAMENTOS PARA LOS REGISTROS SANITARIOS VENCIDOS.

Actualizado 16 de febrero de 2023

Suministró los datos INSTITUTO NACIONAL DE VIGILANCIA DE MEDICAMENTOS Y ALIMENTOS INVIMA

Información sobre este conjunto de datos

Silenciar Conjunto de Datos

Actualizado 16 de febrero de 2023

Última actualización de los datos 16 de febrero de 2023

Última actualización de metadatos 16 de febrero de 2023

Fecha de creación

Información de la Entidad

Área o dependencia	INSTITUTO NACIONAL DE VIGILANCIA DE MEDICAMENTOS Y ALIMENTOS INVIMA
Nombre de la Entidad	Instituto Nacional de Vigilancia de Medicamentos y Alimentos
Departamento	Bogotá D.C.

Descargar CÓDIGO ÚNICO DE MEDICAMENTOS VENCIDOS

Descargar CÓDIGO ÚNICO DE MEDICAMENTOS VENCIDOS para uso offline en otras aplicaciones

CSV CSV para Excel

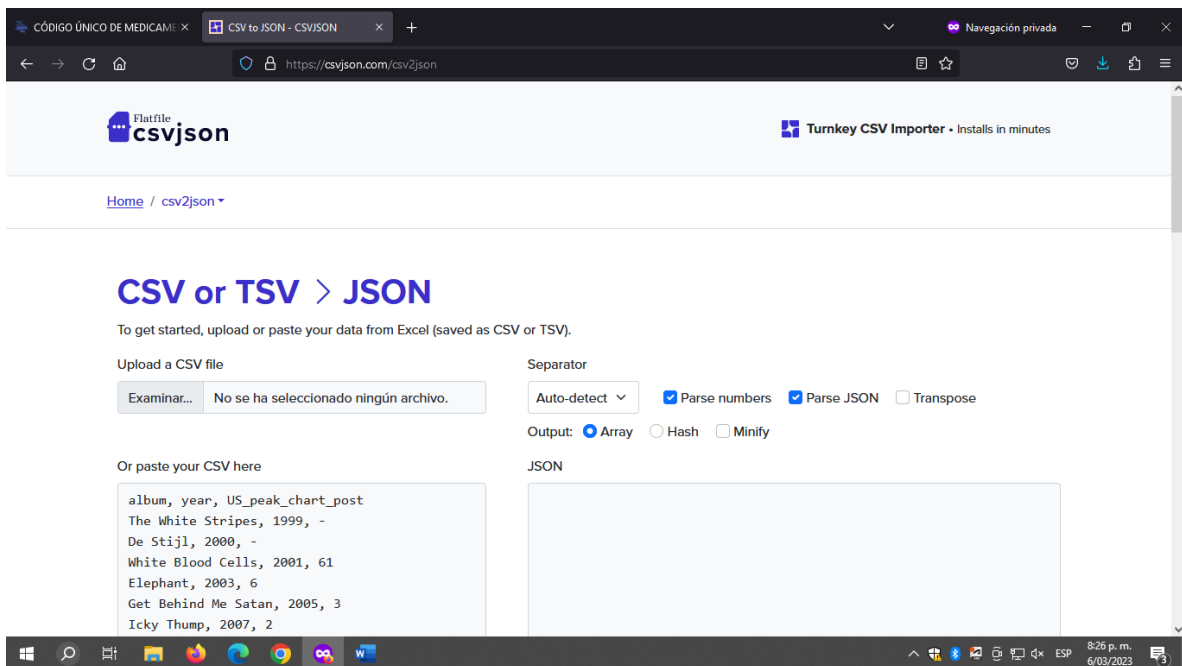
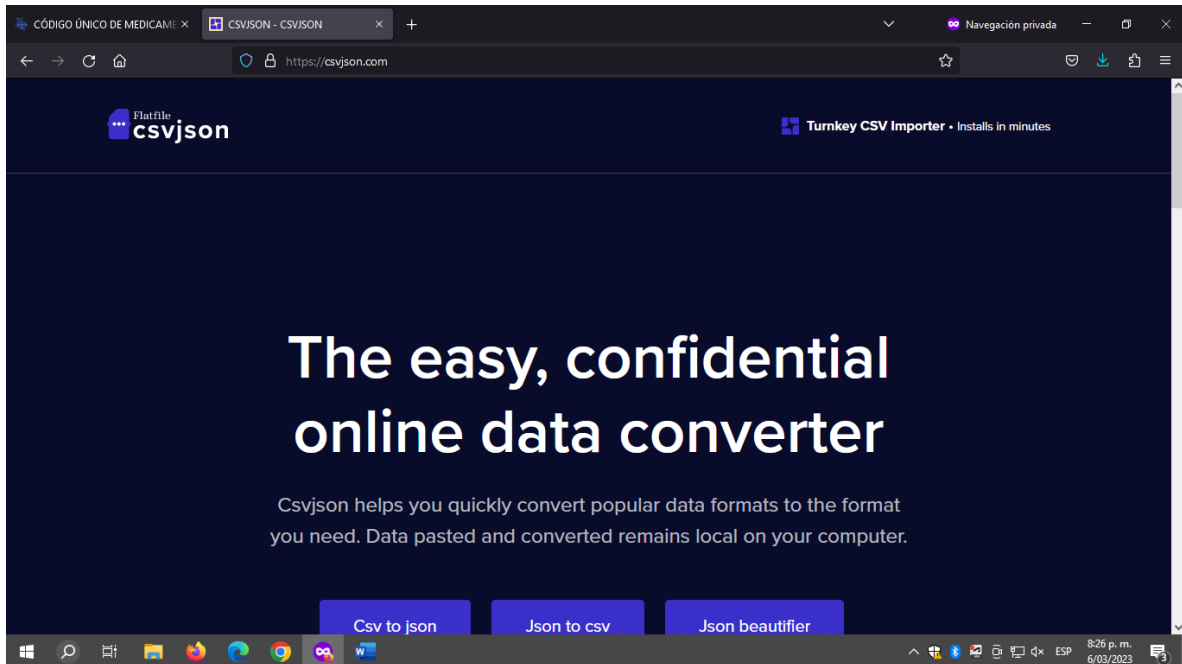
Formatos adicionales

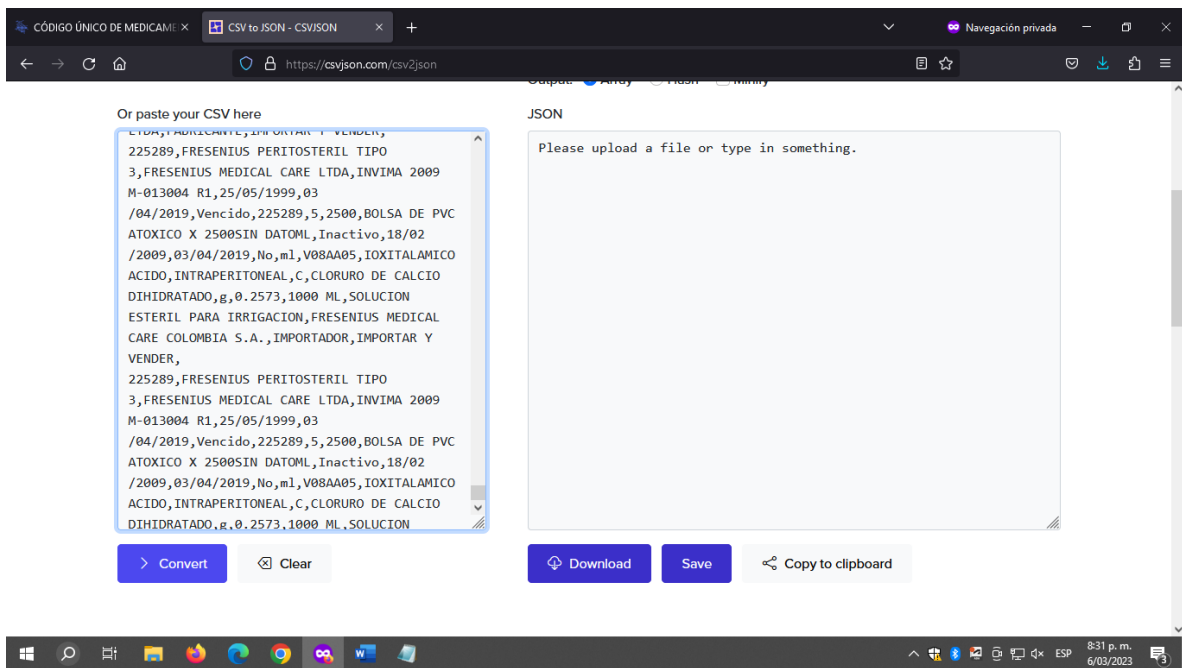
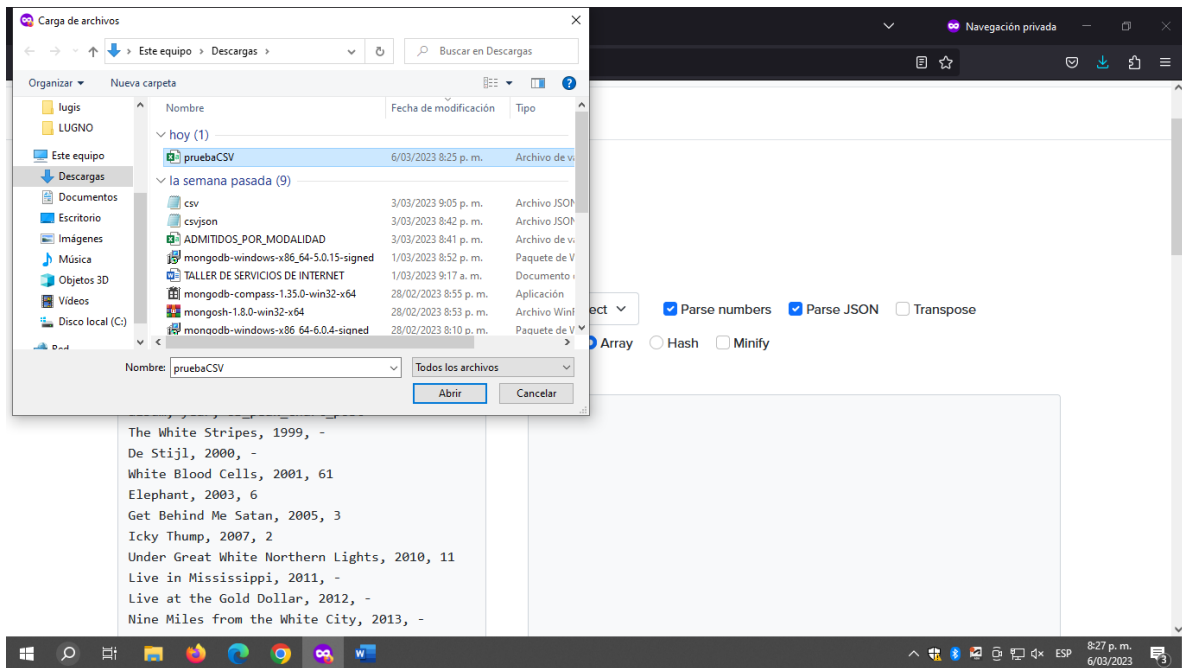
[CSV para Excel \(Europa\)](#) [TSV para Excel](#)

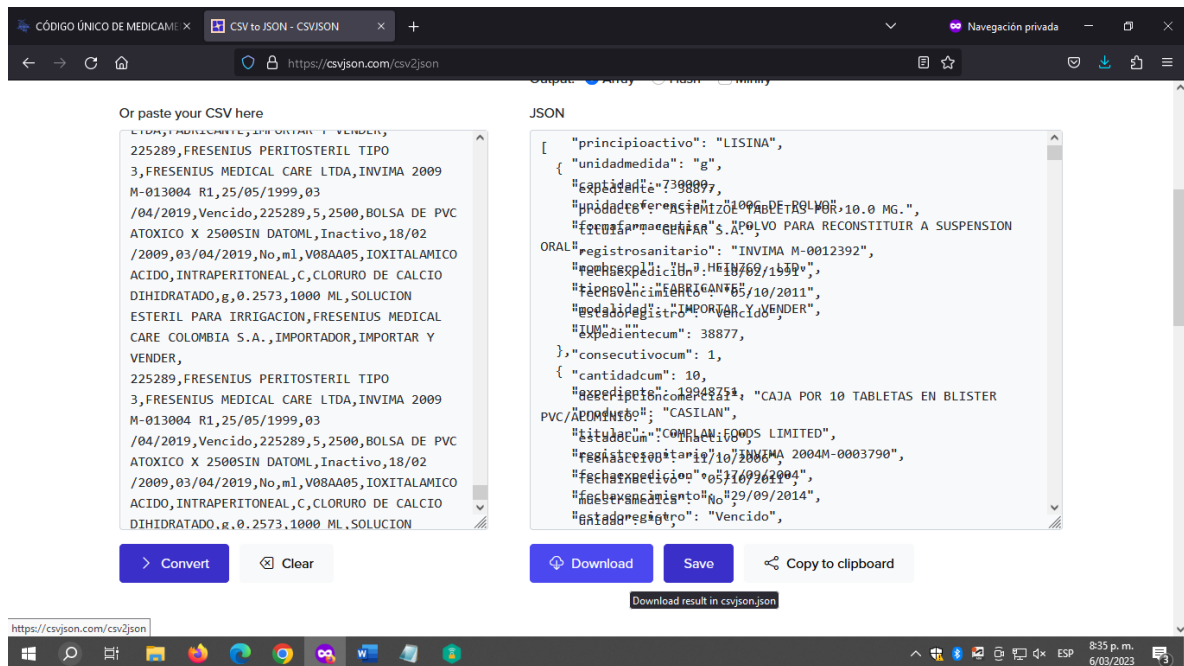
[RDF](#) [XML](#)

[RSS](#)

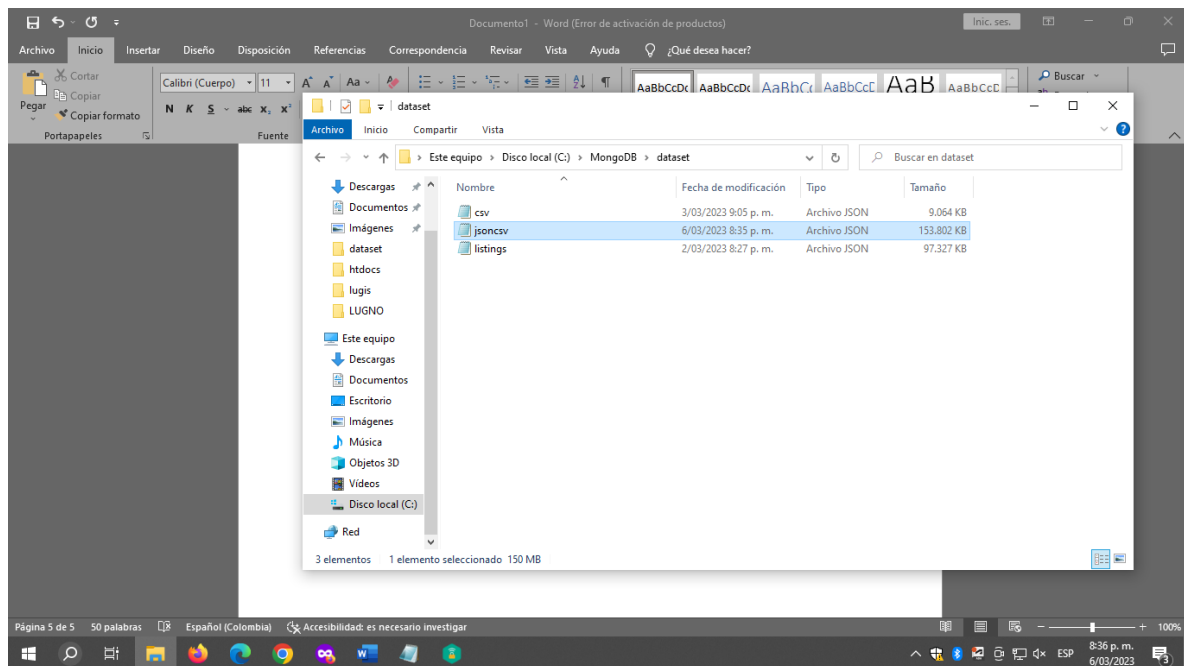
Luego de descargar el archivo CSV, se convierte a formato JSON y se descarga el documento en la carpeta descargas.







Se pasa el archivo JSON a la carpeta “DATASET” que está dentro de la carpeta MongoDB.



Ejecutamos una consola cmd para poder subir el servicio de la base de datos MongoDB, con el comando de mongod.exe

```
Símbolo del sistema
Microsoft Windows [Versión 10.0.19045.2604]
(c) Microsoft Corporation. Todos los derechos reservados.

C:\Users\02>
```

```
Símbolo del sistema
Microsoft Windows [Versión 10.0.19045.2604]
(c) Microsoft Corporation. Todos los derechos reservados.

C:\Users\02>cd\
C:\>cd MongoDB
C:\MongoDB>cd server
C:\MongoDB\Server>cd 5.0
C:\MongoDB\Server\5.0>cd bin
C:\MongoDB\Server\5.0\bin>dir
El volumen de la unidad C no tiene etiqueta.
El número de serie del volumen es: A668-BA41

Directorio de C:\MongoDB\Server\5.0\bin

02/03/2023  08:27 p. m.    <DIR>          .
02/03/2023  08:27 p. m.    <DIR>          ..
02/03/2023  08:27 p. m.      20.067.687  bsondump.exe
23/02/2023  11:31 p. m.        1.558  InstallCompass.ps1
23/02/2023  11:50 p. m.      22.593.024  mongo.exe
01/03/2023  09:14 p. m.         577  mongod.cfg
24/02/2023  12:31 a. m.      48.248.832  mongod.exe
24/02/2023  12:31 a. m.     545.525.760  mongod.pdb
02/03/2023  08:27 p. m.     23.792.184  mongodump.exe
02/03/2023  08:27 p. m.     23.364.765  mongoexport.exe
02/03/2023  08:27 p. m.     24.645.984  mongofiles.exe
02/03/2023  08:27 p. m.     23.710.892  mongoimport.exe
02/03/2023  08:27 p. m.     24.304.747  mongorestore.exe
24/02/2023  12:05 a. m.     30.884.864  mongos.exe
24/02/2023  12:05 a. m.     320.019.960  mongos.pdb
02/03/2023  08:27 p. m.     71.206.912  mongosh.exe
02/03/2023  08:27 p. m.     20.260.864  mongosh_crypt_v1.dll
02/03/2023  08:27 p. m.     22.986.864  mongostat.exe
02/03/2023  08:27 p. m.     22.400.684  mongotop.exe
                17 archivos 1.252.016.166 bytes
                2 dirs  253.025.202.176 bytes libres

C:\MongoDB\Server\5.0\bin>
```

```
Símbolo del sistema - mongod.exe --dbpath "c:\test\data\db"

C:\MongoDB\Server\5.0\bin>mongod.exe --dbpath "c:\test\data\db"
{"t":{"s":{"date":"2023-03-06T20:41:00.547-05:00"},"s":"I", "c":"NETWORK", "id":4915701, "ctx":"","msg":"Initialized wire specification","attr":{"spec":{"incomingExternalClient":{"minWireVersion":0,"maxWireVersion":13},"incomingInternalClient":{"minWireVersion":0,"maxWireVersion":13},"outgoing":{"minWireVersion":0,"maxWireVersion":13},"isInternalClient":true}}}}}
{"t":{"s":{"date":"2023-03-06T20:41:00.550-05:00"},"s":"I", "c":"CONTROL", "id":23285, "ctx":"","msg":"Automatically disabling TLS 1.0, to force-enable TLS 1.0 specify --sslDisabledProtocols 'none'"}}
{"t":{"s":{"date":"2023-03-06T20:41:00.940-05:00"},"s":"W", "c":"ASIO", "id":22601, "ctx":"thread1","msg":"No TransportLayer configured during NetworkInterface startup"}
{"t":{"s":{"date":"2023-03-06T20:41:00.941-05:00"},"s":"I", "c":"NETWORK", "id":4648602, "ctx":"thread1","msg":"Implicit TCP FastOpen in use."}}
{"t":{"s":{"date":"2023-03-06T20:41:00.953-05:00"},"s":"W", "c":"ASIO", "id":22601, "ctx":"thread1","msg":"No TransportLayer configured during NetworkInterface startup"}
{"t":{"s":{"date":"2023-03-06T20:41:00.954-05:00"},"s":"I", "c":"REPL", "id":5123008, "ctx":"thread1","msg":"Successfully registered PrimaryOnlyService","attr":{"service":"TenantMigrationDonorService","ns":"config.tenantMigrationDonors"}}}
{"t":{"s":{"date":"2023-03-06T20:41:00.954-05:00"},"s":"I", "c":"REPL", "id":5123008, "ctx":"thread1","msg":"Successfully registered PrimaryOnlyService","attr":{"service":"TenantMigrationRecipientService","ns":"config.tenantMigrationRecipients"}}}
{"t":{"s":{"date":"2023-03-06T20:41:00.957-05:00"},"s":"I", "c":"CONTROL", "id":5945603, "ctx":"thread1","msg":"Multi threading initialized"}}
{"t":{"s":{"date":"2023-03-06T20:41:00.958-05:00"},"s":"I", "c":"CONTROL", "id":4615611, "ctx":"initandlisten","msg":"MongoDB starting","attr":{"pid":10572,"port":27017,"dbPath":"c:\test\data\db","architecture":"64-bit","host":"DESKTOP-DCAY6S3"}}}
{"t":{"s":{"date":"2023-03-06T20:41:00.958-05:00"},"s":"I", "c":"CONTROL", "id":23398, "ctx":"initandlisten","msg":"Target operating system minimum version","attr":{"targetMinOS":"Windows 7/Windows Server 2008 R2"}}}
{"t":{"s":{"date":"2023-03-06T20:41:00.959-05:00"},"s":"I", "c":"CONTROL", "id":23403, "ctx":"initandlisten","msg":"Build Info","attr":{"buildInfo":{"version":"5.0.15","gitVersion":"935639beed3d0c19c2551c93854b831107c0b118","modules":[],"allocator":"tcmalloc","environment":{"distmod":"windows","distarch":"x86_64","target_arch":"x86_64"}}}}}
{"t":{"s":{"date":"2023-03-06T20:41:00.959-05:00"},"s":"I", "c":"CONTROL", "id":51765, "ctx":"initandlisten","msg":"Operating System","attr":{"os":{"name":"Microsoft Windows 10","version":"19045"}}}}
{"t":{"s":{"date":"2023-03-06T20:41:00.959-05:00"},"s":"I", "c":"CONTROL", "id":21951, "ctx":"initandlisten","msg":"Options set by command line","attr":{"options":{"storage":{"dbPath":"c:\test\data\db"}}}}}
{"t":{"s":{"date":"2023-03-06T20:41:00.964-05:00"},"s":"I", "c":"STORAGE", "id":22270, "ctx":"initandlisten","msg":"Storage engine to use detected by data files","attr":{"dbPath":"c:\test\data\db","storageEngine":"wiredTiger"}}}
{"t":{"s":{"date":"2023-03-06T20:41:00.965-05:00"},"s":"I", "c":"STORAGE", "id":22315, "ctx":"initandlisten","msg":"Opening WiredTiger","attr":{"config":{"create,cache_size=3156M,session_max=33000,eviction=(threads_min=4,threads_max=4),config_base=false,statistics=(fast),log=(enabled=true,archive=true,path=journal,compressor=snappy),buffering=write,checkpoint_progress,compact_progress"}}}}
{"t":{"s":{"date":"2023-03-06T20:41:00.992-05:00"},"s":"I", "c":"STORAGE", "id":22430, "ctx":"initandlisten","msg":"WiredTiger message","attr":{"message":["1678153260:992458][10572:140705885346608], txn-recover: [WT_VERB_RECOVERY_PROGRESS] Recovering log 3 through 4"]}}}
{"t":{"s":{"date":"2023-03-06T20:41:01.050-05:00"},"s":"I", "c":"STORAGE", "id":22430, "ctx":"initandlisten","msg":"WiredTiger message","attr":{"message":["1678153261:49499][10572:140705885346608], txn-recover: [WT_VERB_RECOVERY_PROGRESS] Recovering log 4 through 4"]}}}
{"t":{"s":{"date":"2023-03-06T20:41:01.105-05:00"},"s":"I", "c":"STORAGE", "id":22430, "ctx":"initandlisten","msg":"WiredTiger message","attr":{"message":["1678153261:104620][10572:140705885346608], txn-recover: [WT_VERB_RECOVERY_ALL] Main recovery loop: starting at 3/17536 to 4/256"]}}}
{"t":{"s":{"date":"2023-03-06T20:41:01.189-05:00"},"s":"I", "c":"STORAGE", "id":22430, "ctx":"initandlisten","msg":"WiredTiger message","attr":{"message":["1678153261:88364][10572:140705885346608], txn-recover: [WT_VERB_RECOVERY_PROGRESS] Recovering log 3 through 4"]}}}
{"t":{"s":{"date":"2023-03-06T20:41:01.238-05:00"},"s":"I", "c":"STORAGE", "id":22430, "ctx":"initandlisten","msg":"WiredTiger message","attr":{"message":["1678153261:238737][10572:140705885346608], txn-recover: [WT_VERB_RECOVERY_PROGRESS] Recovering log 4 through 4"]}}}

Microsoft Windows [Versión 10.0.19045.2604]
(c) Microsoft Corporation. Todos los derechos reservados.

C:\Users\02>cd\
C:\>cd MongoDB
C:\MongoDB>cd server
C:\MongoDB\Server>cd 5.0
C:\MongoDB\Server\5.0>cd bin
C:\MongoDB\Server\5.0\bin>mongoimport.exe --db proyecto --Collection actividad --file c:\MongoDB\dataset\jsoncsv.json --jsonarray
2023-03-06T20:48:56.223-0500 error parsing command line options: unknown option "Collection"
2023-03-06T20:48:56.275-0500 try 'mongoimport --help' for more information
C:\MongoDB\Server\5.0\bin>mongoimport.exe --db proyecto --collection actividad --file c:\MongoDB\dataset\jsoncsv.json --jsonarray
```

Después de subir el servicio de MongoDB, se ejecuta la el comando mongoimport.exe y se procede con la creación de la base de datos, la colección y la importación del archivo del archivo JSON.

```
Símbolo del sistema
Microsoft Windows [Versión 10.0.19045.2604]
(c) Microsoft Corporation. Todos los derechos reservados.

C:\Users\02>cd\
C:\>cd MongoDB
C:\MongoDB>cd server
C:\MongoDB\Server>cd 5.0
C:\MongoDB\Server\5.0>cd bin
C:\MongoDB\Server\5.0\bin>mongoimport.exe --db proyecto --Collection actividad --file c:\MongoDB\dataset\jsoncsv.json --jsonarray
2023-03-06T20:48:56.223-0500 error parsing command line options: unknown option "Collection"
2023-03-06T20:48:56.275-0500 try 'mongoimport --help' for more information
C:\MongoDB\Server\5.0\bin>mongoimport.exe --db proyecto --collection actividad --file c:\MongoDB\dataset\jsoncsv.json --jsonarray
```

```
Símbolo del sistema
Microsoft Windows [Versión 10.0.19045.2604]
(c) Microsoft Corporation. Todos los derechos reservados.

C:\Users\02>cd\

C:\>cd MongoDB

C:\MongoDB>cd server

C:\MongoDB\Server>cd 5.0

C:\MongoDB\Server\5.0>cd bin

C:\MongoDB\Server\5.0\bin>mongoimport.exe --db proyecto --Collection actividad --file c:\MongoDB\dataset\jsoncsv.json --jsonarray
2023-03-06T20:48:56.223-0500 error parsing command line options: unknown option "Collection"
2023-03-06T20:48:56.275-0500 try 'mongoimport --help' for more information

C:\MongoDB\Server\5.0\bin>mongoimport.exe --db proyecto --collection actividad --file c:\MongoDB\dataset\jsoncsv.json --jsonarray
2023-03-06T20:49:44.186-0500 error parsing command line options: unknown option "jsonarray"
2023-03-06T20:49:44.205-0500 try 'mongoimport --help' for more information

C:\MongoDB\Server\5.0\bin>mongoimport.exe --db proyecto --collection actividad --file c:\MongoDB\dataset\jsoncsv.json
2023-03-06T20:50:45.015-0500 connected to: mongodb://localhost/
2023-03-06T20:50:45.827-0500 Failed: cannot decode array into a primitive.D
2023-03-06T20:50:45.827-0500 0 document(s) imported successfully. 0 document(s) failed to import.

C:\MongoDB\Server\5.0\bin>
```

```
Símbolo del sistema
Microsoft Windows [Versión 10.0.19045.2604]
(c) Microsoft Corporation. Todos los derechos reservados.

C:\Users\02>cd\

C:\>cd MongoDB

C:\MongoDB>cd server

C:\MongoDB\Server>cd 5.0

C:\MongoDB\Server\5.0>cd bin

C:\MongoDB\Server\5.0\bin>mongoimport.exe --db proyecto --Collection actividad --file c:\MongoDB\dataset\jsoncsv.json --jsonarray
2023-03-06T20:48:56.223-0500 error parsing command line options: unknown option "Collection"
2023-03-06T20:48:56.275-0500 try 'mongoimport --help' for more information

C:\MongoDB\Server\5.0\bin>mongoimport.exe --db proyecto --collection actividad --file c:\MongoDB\dataset\jsoncsv.json --jsonarray
2023-03-06T20:49:44.186-0500 error parsing command line options: unknown option "jsonarray"
2023-03-06T20:49:44.205-0500 try 'mongoimport --help' for more information

C:\MongoDB\Server\5.0\bin>mongoimport.exe --db proyecto --collection actividad --file c:\MongoDB\dataset\jsoncsv.json
2023-03-06T20:50:45.015-0500 connected to: mongodb://localhost/
2023-03-06T20:50:45.827-0500 Failed: cannot decode array into a primitive.D
2023-03-06T20:50:45.827-0500 0 document(s) imported successfully. 0 document(s) failed to import.

C:\MongoDB\Server\5.0\bin>mongoimport.exe --db proyecto --collection actividad --file c:\MongoDB\dataset\jsoncsv.json --jsonArray
2023-03-06T20:52:45.514-0500 connected to: mongodb://localhost/
2023-03-06T20:52:48.515-0500 [#####] proyecto.actividad 140MB/150MB (93.3%)
2023-03-06T20:52:48.746-0500 [#####] proyecto.actividad 150MB/150MB (100.0%)
2023-03-06T20:52:48.746-0500 148656 document(s) imported successfully. 0 document(s) failed to import.

C:\MongoDB\Server\5.0\bin>
```

Después de tener la base de datos con el archivo JSON importado se consulta con el comando show dbs ejecutando primero el programa “mongo.exe”.

Luego usamos el comando use proyecto, para hacer uso de la base de datos creada.


```
Símbolo del sistema - mongo.exe

C:\MongoDB\Server\5.0\bin>mongo.exe
MongoDB shell version v5.0.15
connecting to: mongodb://127.0.0.1:27017/?compressors=disabled&gssapiServiceName=mongodb
implicit session; session { "id" : UUID("dfd0abda-b355-41f2-8e70-3399d9b72fa6") }
MongoDB server version: 5.0.15
=====
Warning: the "mongo" shell has been superseded by "mongosh",
which delivers improved usability and compatibility. The "mongo" shell has been deprecated and will be removed in
an upcoming release.
For installation instructions, see
https://docs.mongodb.com/mongodb-shell/install/
=====
---
The server generated these startup warnings when booting:
  2023-03-06T09:14:16.718-05:00: Access control is not enabled for the database. Read and write access to data and configuration is unrestricted
---
---
  Enable MongoDB's free cloud-based monitoring service, which will then receive and display
  metrics about your deployment (disk utilization, CPU, operation statistics, etc).

  The monitoring data will be available on a MongoDB website with a unique URL accessible to you
  and anyone you share the URL with. MongoDB may use this information to make product
  improvements and to suggest MongoDB products and deployment options to you.

  To enable free monitoring, run the following command: db.enableFreeMonitoring()
  To permanently disable this reminder, run the following command: db.disableFreeMonitoring()
---
> show dbs
admin      0.000GB
airbnb     0.051GB
config     0.000GB
datasc     0.000GB
local      0.000GB
projecto   0.018GB
test       0.000GB
> -
```

```
Símbolo del sistema - mongo.exe

C:\MongoDB\Server\5.0\bin>mongo.exe
MongoDB shell version v5.0.15
connecting to: mongodb://127.0.0.1:27017/?compressors=disabled&gssapiServiceName=mongodb
implicit session; session { "id" : UUID("dfd0abda-b355-41f2-8e70-3399d9b72fa6") }
MongoDB server version: 5.0.15
=====
Warning: the "mongo" shell has been superseded by "mongosh",
which delivers improved usability and compatibility. The "mongo" shell has been deprecated and will be removed in
an upcoming release.
For installation instructions, see
https://docs.mongodb.com/mongodb-shell/install/
=====
---
The server generated these startup warnings when booting:
  2023-03-06T09:14:16.718-05:00: Access control is not enabled for the database. Read and write access to data and configuration is unrestricted
---
---
  Enable MongoDB's free cloud-based monitoring service, which will then receive and display
  metrics about your deployment (disk utilization, CPU, operation statistics, etc).

  The monitoring data will be available on a MongoDB website with a unique URL accessible to you
  and anyone you share the URL with. MongoDB may use this information to make product
  improvements and to suggest MongoDB products and deployment options to you.

  To enable free monitoring, run the following command: db.enableFreeMonitoring()
  To permanently disable this reminder, run the following command: db.disableFreeMonitoring()
---
> show dbs
admin      0.000GB
airbnb     0.051GB
config     0.000GB
datasc     0.000GB
local      0.000GB
projecto   0.018GB
test       0.000GB
> use proyecto
switched to db proyecto
>
```

Realizamos una consulta dentro de la base de datos y la colección creada “actividad” usando el comando: `db.actividad.findOne({producto: “BEFLAVON GEL”})`

```
Símbolo del sistema - mongo.exe
connecting to: mongodb://127.0.0.1:27017/?compressors=disabled&gssapiServiceName=mongodb
Implicit session: session { "id" : UUID("dfd0abda-b355-41f2-8e70-3399d9b72fa6") }
MongoDB server version: 5.0.15
=====
Warning: the "mongo" shell has been superseded by "mongosh",
which delivers improved usability and compatibility. The "mongo" shell has been deprecated and will be removed in
an upcoming release.
For installation instructions, see
https://docs.mongodb.com/mongodb-shell/install/
=====
The server generated these startup warnings when booting:
  2023-03-06T09:14:16.718-05:00: Access control is not enabled for the database. Read and write access to data and configuration is unrestricted
-----
  Enable MongoDB's free cloud-based monitoring service, which will then receive and display
  metrics about your deployment (disk utilization, CPU, operation statistics, etc).

  The monitoring data will be available on a MongoDB website with a unique URL accessible to you
  and anyone you share the URL with. MongoDB may use this information to make product
  improvements and to suggest MongoDB products and deployment options to you.

  To enable free monitoring, run the following command: db.enableFreeMonitoring()
  To permanently disable this reminder, run the following command: db.disableFreeMonitoring()
-----
> show dbs
admin      0.000GB
airbnb     0.051GB
config     0.000GB
datasc     0.000GB
local      0.000GB
proyecto   0.018GB
test       0.000GB
> use proyecto
switched to db proyecto
> show collection
uncaught exception: Error: don't know how to show [collection] :
shellHelper.show@src/mongo/shell/utils.js:1211:11
shellHelper@src/mongo/shell/utils.js:838:15
@(shellhelp2):1:1
> show collections
actividad
>
```

```
Símbolo del sistema - mongo.exe
connecting to: mongodb://127.0.0.1:27017/?compressors=disabled&gssapiServiceName=mongodb
Implicit session: session { "id" : UUID("dfd0abda-b355-41f2-8e70-3399d9b72fa6") }
MongoDB server version: 5.0.15
=====
Warning: the "mongo" shell has been superseded by "mongosh",
which delivers improved usability and compatibility. The "mongo" shell has been deprecated and will be removed in
an upcoming release.
For installation instructions, see
https://docs.mongodb.com/mongodb-shell/install/
=====
The server generated these startup warnings when booting:
  2023-03-06T09:14:16.718-05:00: Access control is not enabled for the database. Read and write access to data and configuration is unrestricted
-----
  Enable MongoDB's free cloud-based monitoring service, which will then receive and display
  metrics about your deployment (disk utilization, CPU, operation statistics, etc).

  The monitoring data will be available on a MongoDB website with a unique URL accessible to you
  and anyone you share the URL with. MongoDB may use this information to make product
  improvements and to suggest MongoDB products and deployment options to you.

  To enable free monitoring, run the following command: db.enableFreeMonitoring()
  To permanently disable this reminder, run the following command: db.disableFreeMonitoring()
-----
> show dbs
admin      0.000GB
airbnb     0.051GB
config     0.000GB
datasc     0.000GB
local      0.000GB
proyecto   0.018GB
test       0.000GB
> use proyecto
switched to db proyecto
> show collection
uncaught exception: Error: don't know how to show [collection] :
shellHelper.show@src/mongo/shell/utils.js:1211:11
shellHelper@src/mongo/shell/utils.js:838:15
@(shellhelp2):1:1
> show collections
actividad
> db.actividad.findOne({producto: "BEFLAVON GEL"})
```

```
Símbolo del sistema - mongo.exe
test
0.000GB
> use proyecto
switched to db proyecto
> show collection
uncaught exception: Error: don't know how to show [collection] :
shellHelper.show@src/mongo/shell/utils.js:1211:11
shellHelper@src/mongo/shell/utils.js:838:15
@(shellhelp2):1:1
> show collections
actividad
> db.actividad.findOne({producto: "BEFLAVON GEL"})
{
  "_id" : ObjectId("640698ed4c7094a85938180a"),
  "expediente" : 44548,
  "producto" : "BEFLAVON GEL",
  "titular" : "LABORATORIOS SIEGFRIED S.A.S.",
  "registrosanitario" : "INVIMA 2003M-013861-R1.",
  "fechaexpedicion" : "18/10/1993",
  "fechavencimiento" : "03/07/2013",
  "estadoregistro" : "Vencido",
  "expedientecum" : 44548,
  "consecutivocum" : 4,
  "cantidadcum" : 5,
  "descripcioncomercial" : "CAJA DE CARTON PVP IMPRESA X 1 TUBO COLAPSIBLE DE ALUMINIO RECUBIERTO CON LACA X S G.",
  "estadocum" : "Inactivo",
  "fechaactivo" : "11/10/2006",
  "fechaiactivo" : "03/07/2013",
  "muestramedica" : "No",
  "unidad" : "g",
  "atc" : "SIN DATO",
  "descripcionatc" : "SIN DATO",
  "viaadministracion" : "TOPICA (EXTERNA)",
  "concentracion" : "A",
  "principioactivo" : "AESCINA AMORFA",
  "unidadmedida" : "g",
  "cantidad" : 100000,
  "unidadreferencia" : "100 G. DE GEL",
  "formafarmaceutica" : "GEL TOPICO",
  "nombrenol" : "LABORATORIOS CALIFORNIA S.A.",
  "tiponol" : "FABRICANTE",
  "modalidad" : "FABRICAR Y VENDER",
  "IUM" : ""
}
```