

# Credit Card Transaction Report

Q1

Q2

Q3

Q4

F

M

Week\_Start\_Date

All

Revenue

55M

Total interest

7.8M

Amount

45M

Count

656K

Blue

Gold

Platinu...

Silver

High

Low

Med

Card_Category	Sum of Revenue	Sum of Total_Trans_Amt
---------------	----------------	------------------------

Blue	46139398	36957875
------	----------	----------

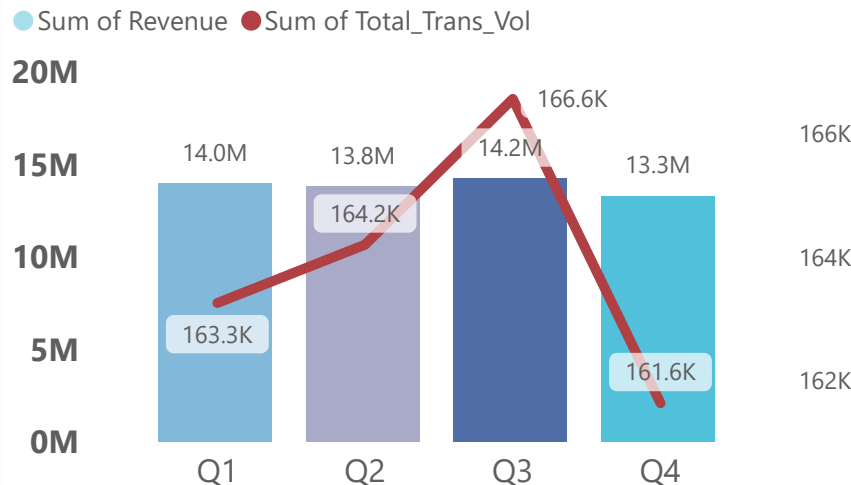
Silver	5586332	4586746
--------	---------	---------

Gold	2454072	2024078
------	---------	---------

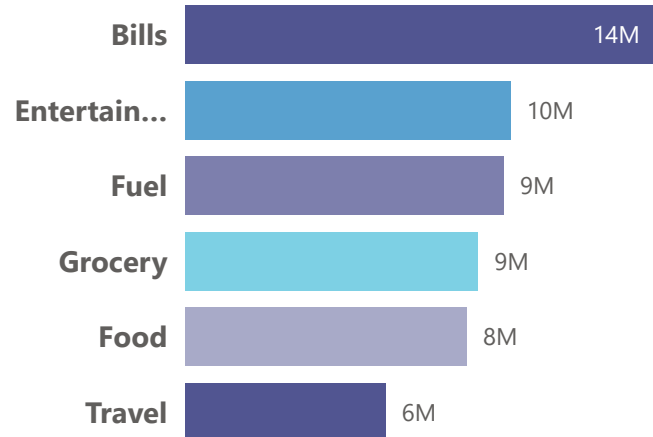
Platinum	1135608	953314
----------	---------	--------

Total	55315410	44522013
-------	----------	----------

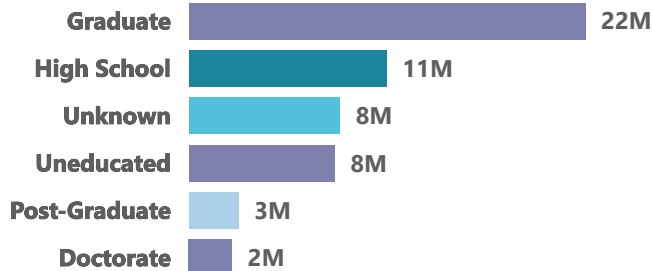
QRT Revenue and Total trans count



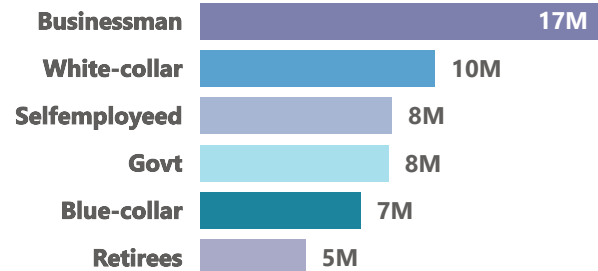
Total Revenue by Exp Type




Total Revenue by education



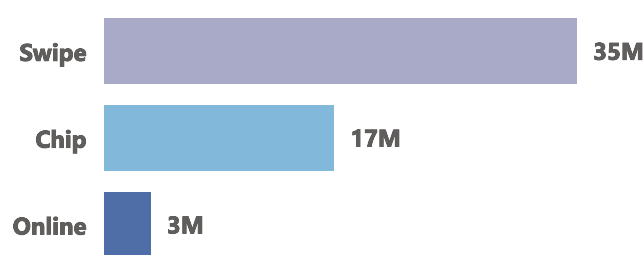
Total revenue by Customer job



Total Revenue by Card category



Total Revenue by Use Chip



# Credit Card Customer Report

Q1

Q2

Q3

Q4

M

30M

F

25M

Week\_Start\_Da...

All

Revenue

55M

Total interest

7.8M

Income

576M

CSS

3.19

Blue

Gold

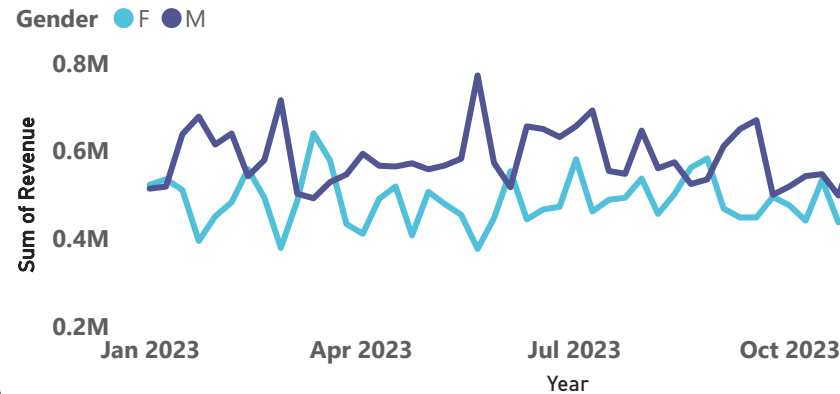
Platinum

Chip

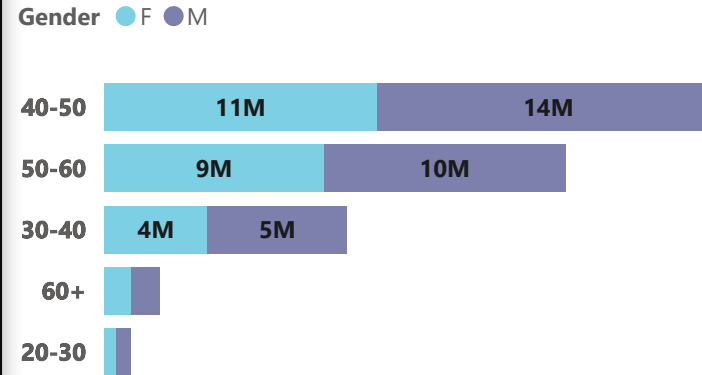
Online

Swipe

Sum of Revenue by Year, Month, Day and Gender



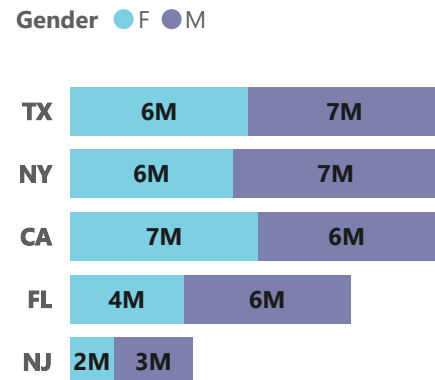
Total revenue by Age group



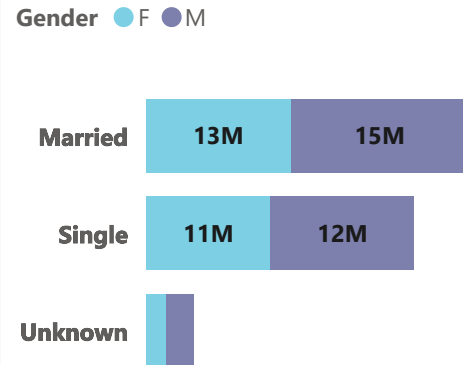
Customer\_Job Sum of Revenue Sum of In

Blue-collar	6904279	72
Businessman	17387832	186
Govt	8111701	88
Retirees	4535184	48
Total	55315410	57591

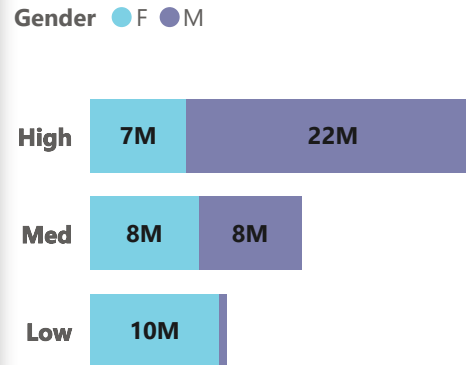
Top 5 States



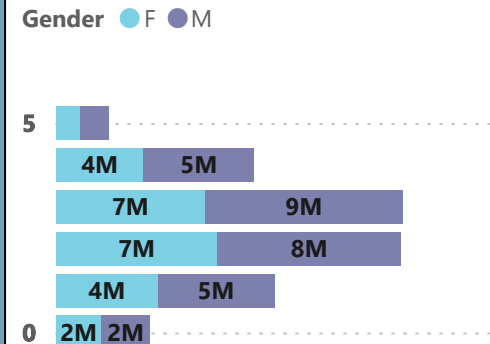
Revenue by Marital status



Revenue by Income group



Revenue by Dependent Customer



Revenue by education level

