


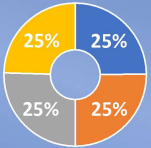


TNMT RETAILS Sales Analysis Dashbaord

Most Revenue from Decoratives in March; Donald Reynolds \$140,196.05



Quantity per Channel



- Distributor
- In-Store
- Online
- Wholesale

Total Sales
\$8,037,436

Transactions
20000

Quantity Sold
110402


Net Profit
\$12,675,722

Net Revenue
\$44,365,028

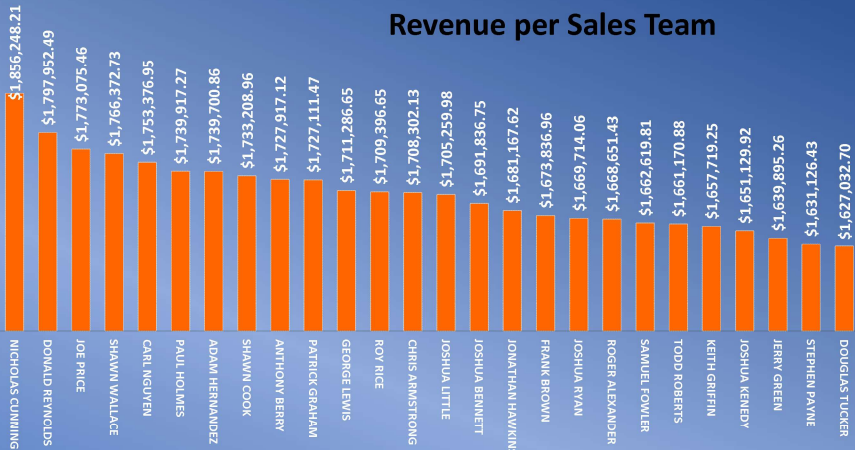
Top 2 Reveneue Products in January
Vanities = \$241,404
Collectibles=\$241,075

Correlation between Revenue and Median Income of the Population.
(there is a strong relationship)
=0.99387329

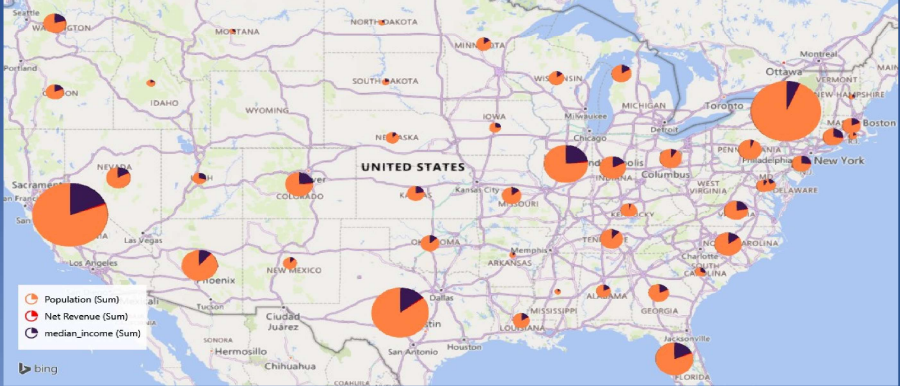
Revenue Trend



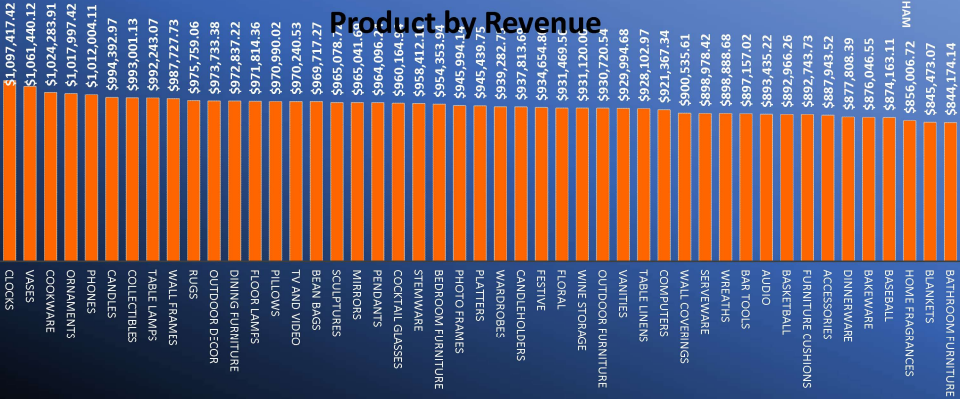
Revenue per Sales Team



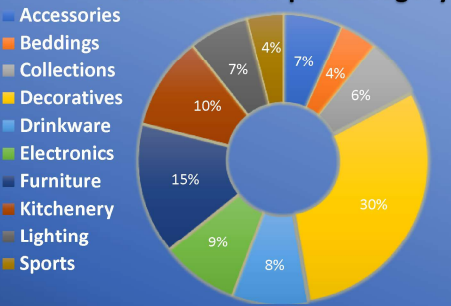
State by Revenue, Population and Median Income



Product by Revenue



Contribution per Category



State by Revenue, Popolation and Median Income

