



CRYPTO DASHBOARD - Overview

Symbol
All

Year
All

Total Symbol

2017

Avg % Volability

20274.60

Avg % daily
return

-1.40

Total Volume

493T

Top Traded Symbol

USDC-USD

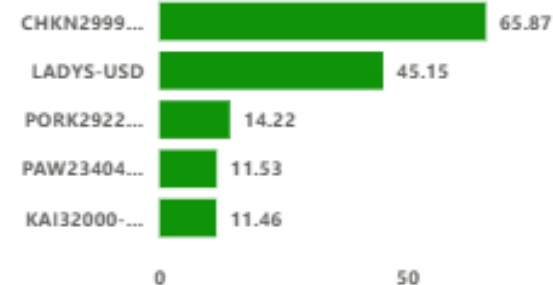


Market Trend

By Open and Close Prices



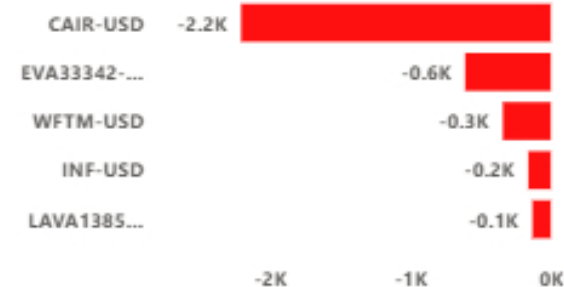
Top 5 Gainers



Volume Over Time



Top 5 Losers





CRYPTO DASHBOARD - Individual

Symbol

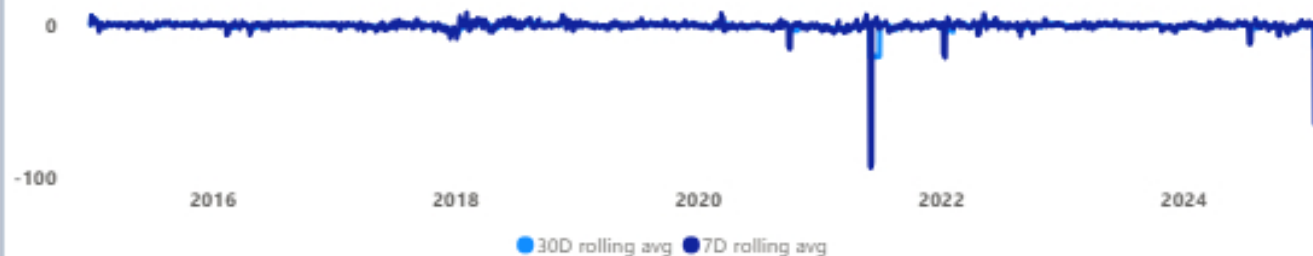
All

Year

All

7 and 30 Days Rolling Average

by Year, Month and Day

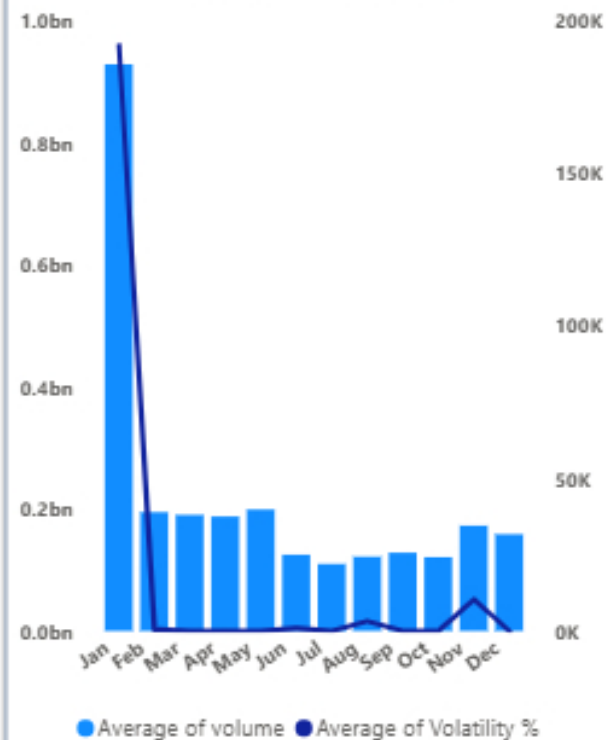


Historical Price Trendline

By Daily_return %



Volume Vs Volatility



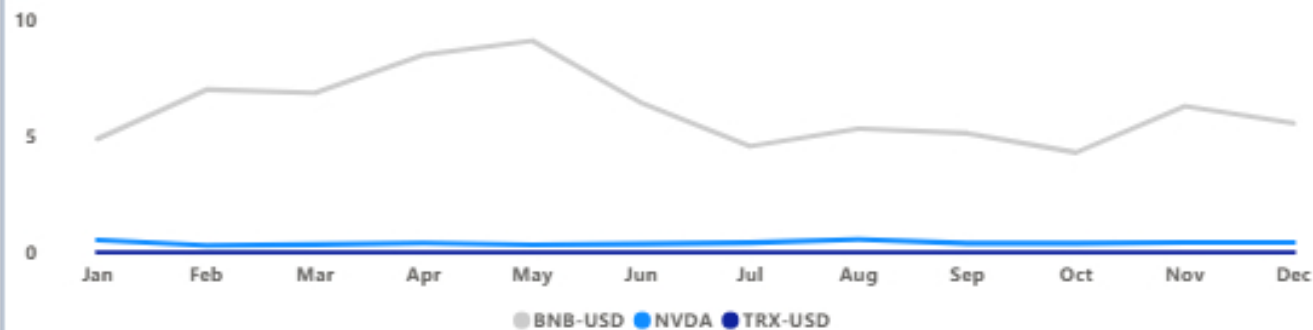
CRYPTO DASHBOARD - Comperative

Year

All

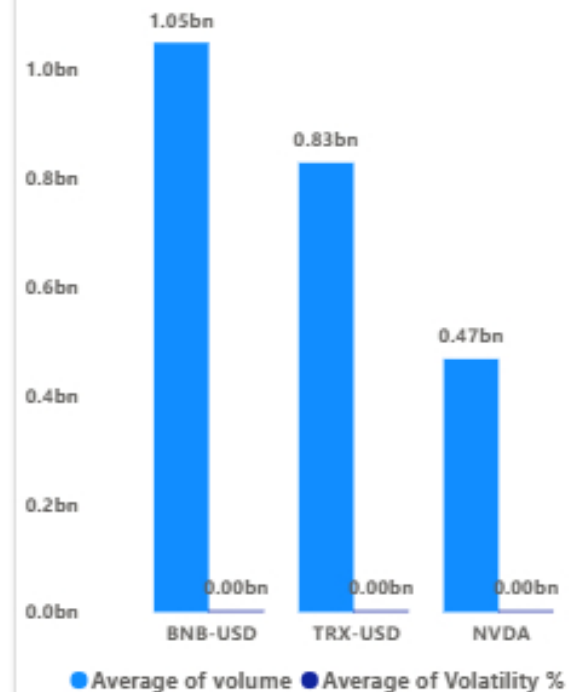
Historical Price Trendline

Between BNB-USD, NVDA and TRX-USD



Volume Vs Volatility

Between BNB-USD, TRX-USD and NVDA



Top 10 Rankings by Performance, Volume and Volatility

| Symbol | Average % Daily_return | Average volume | Average % Volatility |
|-------------------|------------------------|----------------|----------------------|
| CHKN29999-USD | 65.87 | 973216.26 | 7.08 |
| LADYS-USD | 45.15 | 9680118.98 | 11.80 |
| PORK29220-USD | 14.22 | 4507655.06 | 1.46 |
| PAW23404-USD | 11.53 | 1149859.23 | 24.32 |
| KAI32000-USD | 11.46 | 316561.26 | 15.55 |
| SATS28194-USD | 11.22 | 62848400.68 | 0.09 |
| CHIRP23445-USD | 8.79 | 1326270.83 | 30.11 |
| MELANIA35347-USD | 7.74 | 651983927.92 | 40.29 |
| BRIS-USD | 6.37 | 5106083.96 | 2.30 |
| BABYBONK28801-USD | 5.99 | 5032396.56 | 11.03 |
| Total | 9.51 | 12760345.64 | 5.00 |



Year
All

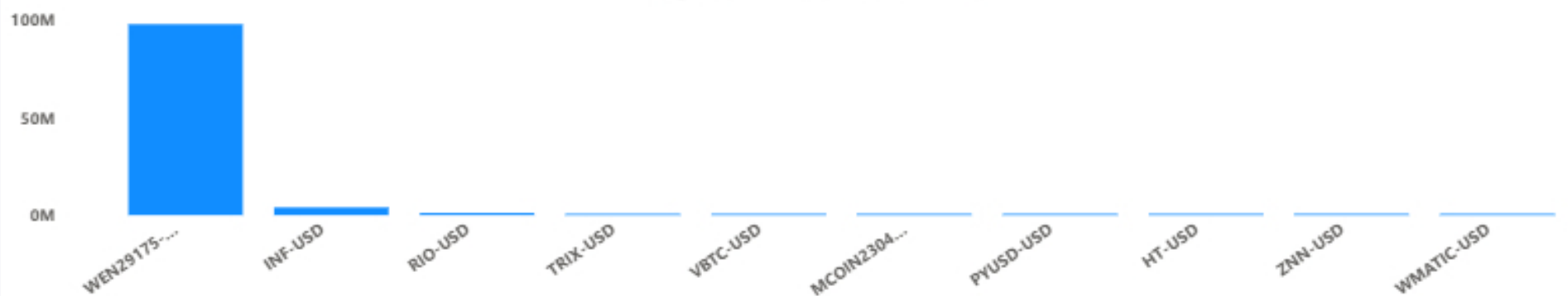


CRYPTO DASHBOARD - Risk Analysis

Crypto Risk Map




Top 10 Most Volatile Coins



Year

All



CRYPTO DASHBOARD - CORRELATION

CROSS-ASSET CRYPTO CORRELATION

| Symbol | AAVE-USD | BNB-USD | BTC-USD | DOGA-USD | ETH-USD | GOLD | NVDA | SOL-USD | TONIC-USD | TRX-USD |
|-----------|----------|---------|---------|----------|---------|-------|-------|---------|-----------|---------|
| AVAX-USD | 0.02 | 0.36 | 0.33 | 0.03 | 0.42 | 0.04 | 0.12 | 0.51 | 0.07 | 0.20 |
| BNB-USD | 0.02 | 0.99 | 0.53 | 0.01 | 0.61 | 0.04 | 0.10 | 0.35 | 0.05 | 0.40 |
| BTC-USD | 0.01 | 0.53 | 0.99 | 0.04 | 0.66 | 0.07 | 0.12 | 0.30 | 0.06 | 0.41 |
| DOGA-USD | 0.00 | 0.01 | 0.04 | 1.00 | 0.02 | -0.01 | -0.02 | 0.04 | 0.01 | 0.00 |
| ETH-USD | 0.01 | 0.61 | 0.66 | 0.02 | 1.00 | 0.05 | 0.14 | 0.43 | 0.06 | 0.50 |
| GOLD | 0.00 | 0.04 | 0.07 | -0.01 | 0.05 | 1.00 | 0.07 | 0.05 | 0.01 | 0.04 |
| NVDA | 0.00 | 0.10 | 0.12 | -0.02 | 0.14 | 0.07 | 1.00 | 0.11 | 0.03 | 0.05 |
| SOL-USD | 0.00 | 0.35 | 0.30 | 0.04 | 0.43 | 0.05 | 0.11 | 0.99 | 0.06 | 0.19 |
| TONIC-USD | 0.00 | 0.05 | 0.06 | 0.01 | 0.06 | 0.01 | 0.03 | 0.06 | 1.00 | 0.05 |
| TRX-USD | 0.02 | 0.40 | 0.41 | 0.00 | 0.50 | 0.04 | 0.05 | 0.19 | 0.05 | 1.00 |